Printer MIB Working Group [Request for Comments: XXXX] [Obsoletes: RFC 1759] [Target Category: Standards Track] Ron Bergman Hitachi Printing Solutions Harry Lewis IBM Corp. Ira McDonald High North Inc 10 February 2003

Expires 10 August 2003

Printer MIB v2 <draft-ietf-printmib-mib-info-14.txt>

Status of this Memo

This document is an Internet-Draft and is in full conformance with all provisions of Section 10 of RFC 2026 [RFC2026].

Internet-Drafts are working documents of the Internet Engineering Task Force (IETF), its areas, and its working groups. Note that other groups may also distribute working documents as Internet-Drafts.

Internet-Drafts are draft documents valid for a maximum of six months and may be updated, replaced, or made obsolete by other documents at any time. It is inappropriate to use Internet-Drafts as reference material or to cite them other than as "work in progress."

To learn the current status of any Internet-Draft, please check the "lid-abstracts-txt" listing contained in the Internet-Drafts Shadow Directories on ftp.is.co.za (Africa), nic.nordu.net (Europe), munnari.oz.au (Pacific Rim), ftp.ietf.org (US East Coast), or ftp.isi.edu (US West Coast).

For tips on printing this document or on modifying the original Microsoft Word source document, see [RFC3285].

Copyright Notice

Copyright (C) The Internet Society (2002). All Rights Reserved.

Abstract

This document provides definitions of models and manageable objects for printing environments. The objects included in this MIB apply to physical, as well as logical entities within a printing device. This

Bergman, Lewis and McDonald

[Page 1]

document obsoletes RFC 1759.

Table of Contents

Status of this Memo1
Abstract1
1. Introduction
1.1 Network Printing Environment4
1.2 Printer Device Overview5
1.3 Categories of Printer Information
1.3.1 Descriptions
1.3.2 Status
1.3.3 Alerts
1.4 The Internet-Standard Management Framework7
1.5 Requirement Levels7
2. Printer Model7
2.1 Overview of the Printer Model10
2.2 Printer Sub-Units10
2.2.1 General Printer10
2.2.1.1 International Considerations11
2.2.2 Inputs
2.2.3 Media12
2.2.4 Outputs
2.2.5 Finishers12
2.2.6 Markers
2.2.7 Media Paths13
2.2.8 System Controller14
2.2.9 Interfaces14
2.2.10 Print Job Delivery Channels14
2.2.11 Interpreters15
2.2.12 Console15
2.2.13 Alerts15
2.2.13.1 Status and Alerts16
2.2.13.2 Overall Printer Status16
2.2.13.2.1 Host Resources MIB Printer Status
2.2.13.2.2 Sub-unit Status
2.2.13.3 Alert Tables
2.2.13.4 Alert Table Management
2.3 Read-Write Objects
2.4 Enumerations
2.4.1 Registering Additional Enumerated Values
3. Groups from other MIB Specifications27
3.1 System Group
3.2 System Controller
3.3 Interface Group objects

-- Textual conventions for this MIB module......63 -- The General Printer Group......71 -- The Responsible Party group......75 -- The Auxiliary Sheet Group......78 -- General alert table section (Alert Table V2 Group).....79 -- The Extended Input Group......92 -- The Input Media Group......93 -- The Input Switching Group......95 -- The Extended Output Group.....100 -- The Output Dimensions Group.....101 -- The Output Features Group.....103 -- The Marker Supplies Group.....111 -- The Marker Colorant Group.....114 -- The Media Path Group.....117 -- The Print Job Delivery Channel Group.....121 -- The Interpreter Group.....129 -- The Console Group.....133 -- The Alerts Group......138 -- Conformance Information.....143 7. IANA Considerations.....157 8. Intellectual Property.....157 Internationalization Considerations......158 9. 10. Security Considerations.....158 11. Copyright Section.....160 12. Normative References.....161 13. Appendix A - Glossary of Terms......163 Appendix B - Media Size Names.....168 Appendix C - Media Names.....170 Appendix D - Roles of Users.....175 Appendix E - Overall Printer Status Table......179 Appendix F - Participants.....180 Authors' Addresses......181

Bergman, Lewis and McDonald Expires 10 August 2003

[Page 3]

1. Introduction

1.1 Network Printing Environment

The management of producing a printed document, in any computer environment, is a complex subject. Basically, the task can be divided into two overlapping pieces, the management of printing and the management of the printer. Printing encompasses the entire process of producing a printed document from generation of the file to be printed, selection of a printer, choosing printing properties, routing, queuing, resource management, scheduling, and final printing including notifying the user. Most of the printing process is outside the scope of the model presented here; only the management of the printer is covered.

Bergman, Lewis and McDonald Expires 10 August 2003 [Page 4]

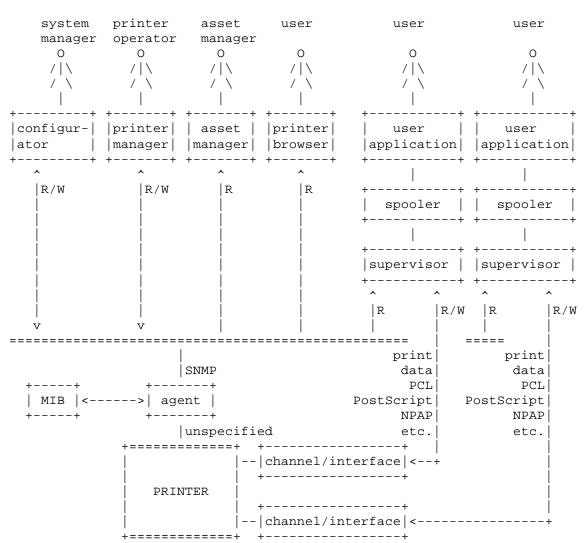


Figure 1 - One Printer's View of the Network

1.2 Printer Device Overview

A printer is the physical device that takes media from an input source, produces marks on that media according to some page description or page control language and puts the result in some output destination, possibly with finishing applied. Printers are complex devices that consume supplies, produce waste and may have

Bergman, Lewis and McDonald Expires 10 August 2003 [Page 5] mechanical problems. In the management of the physical device the description, status and alert information concerning the printer and its various subparts has to be made available to the management application so that it can be reported to the end user, key operators for the replenishment of supplies or the repair or maintenance of the device. The information needed in the management of the physical printer and the management of a printing job overlap highly and many of the tasks in each management area require the same or similar information.

1.3 Categories of Printer Information

Information about printers is classified into three basic categories: descriptions, status and alerts.

1.3.1 Descriptions

Descriptions convey information about the configuration and capabilities of the printer and its various sub-units. This information is largely static information and does not generally change during the operation of the system but may change as the printer is repaired, reconfigured or upgraded. The descriptions are one part of the visible state of the printer where state means the condition of being of the printer at any point in time.

1.3.2 Status

Status is the information regarding the current operating state of the printer and its various sub-units. As an example of the use of status, a management application must be able to determine if the various sub-units are ready to print or are in some state that prevents printing or may prevent printing in the future.

1.3.3 Alerts

An Alert is the representation of a reportable event in the printer. An event is a change in the state of the printer. Some of those state changes are of interest to a management application and are therefore reportable. Typically, these are the events that affect the printer's ability to print. Alerts usually occur asynchronously to the operation of the computer system(s) to which the printer is attached. For convenience below, "alert" will be used for both the event caused by a change in the printer's state and for the representation of that event.

Bergman, Lewis and McDonald Expires 10 August 2003 [Page 6]

Alerts can be classified into two basic categories, critical and noncritical. A critical alert is one that is triggered by entry into a state in which the printer is stopped and printing can not continue until the condition that caused the critical alert is eliminated. "Out of paper", "toner empty" and "output bin full" are examples of critical alerts. Non-critical alerts are triggered by those events that enter a state in which printing is not stopped. Such a noncritical state may, at some future time, lead to a state in which printing may be stopped. Examples of these kinds of non-critical alerts are "input media low", "toner low" and "output bin nearly full". Or, a non-critical alert may simply provide information, such as signaling a configuration changed in the printer.

Description, status and alert information about the printer can be thought of as a database describing the printer. The management application for a printer will want to view the printer data base differently depending on how and for what purposes the information in the database is needed.

1.4 The Internet-Standard Management Framework

For a detailed overview of the documents that describe the current Internet-Standard Management Framework, please refer to section 7 of RFC 3410 [RFC3410].

Managed objects are accessed via a virtual information store, termed the Management Information Base or MIB. MIB objects are generally accessed through the Simple Network Management Protocol (SNMP). Objects in the MIB are defined using the mechanisms defined in the Structure of Management Information (SMI). This memo specifies a MIB module that is compliant to the SMIv2, which is described in STD 58, RFC 2578 [RFC2578], STD 58, RFC 2579 [RFC2579] and STD 58, RFC 2580 [RFC2580].

1.5 Requirement Levels

The key words "MUST", "MUST NOT", "REQUIRED", "SHALL", "SHALL NOT", "SHOULD", "SHOULD NOT", "RECOMMENDED", "MAY", and "OPTIONAL" in this document are to be interpreted as described in [RFC2119].

Compliant implementations must follow this specification.

2. Printer Model

In order to accomplish the management of the printer, an abstract

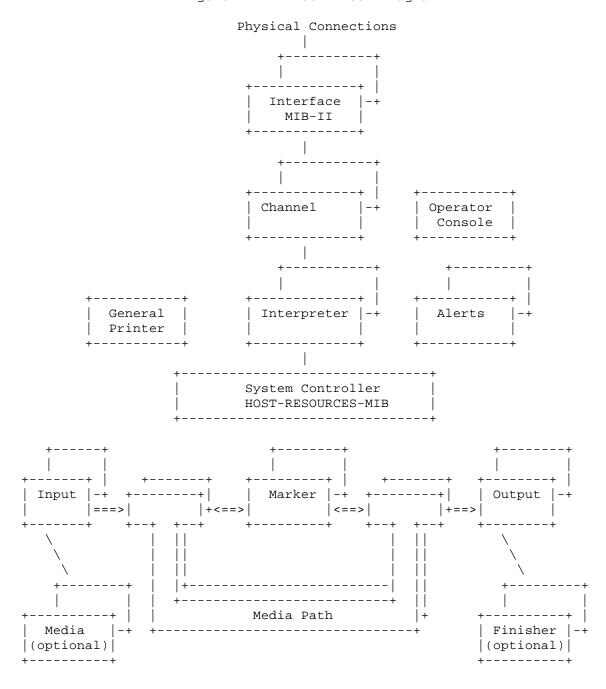
Bergman, Lewis and McDonald Expires 10 August 2003 [Page 7]

model of the printer is needed to represent the sub-units from which the printer is composed. A printer can be described as consisting of 13 types of sub-units. It is important to note that the sub-units of a printer do not necessarily relate directly to any physically identifiable mechanism. Sub-units can also be a set of definable logical processes, such as interpreters for page description languages or command processors that set various operating modes of the printer.

Figure 2 shows a block diagram of the printer and its basic 13 subunits.

Bergman, Lewis and McDonald Expires 10 August 2003 [Page 8]





Bergman, Lewis and McDonald Expires 10 August 2003 [Page 9]

2.1 Overview of the Printer Model

The model has three basic parts: (1) the flow of a print file into an interpreter and onto the marker, (2) the flow of media through the marker and (3) the auxiliary sub-units that control and facilitate the two prior flows. The flow of the print data comes through a physical connection on which some form of transport protocol stack is running. The data provided by the transport protocol (interface) appears on a channel, which is the input to an interpreter. The interpreter converts the print data into a form suitable for marking on the media.

The media resides in Input sub-units from which the media is selected and then transported via a Media Path first to a Marking sub-unit and then onto an Output sub-unit with (optionally) some finishing operations being performed. The auxiliary sub-units facilitate control of the printer, inquiry/control of the operator panel, reporting of alerts and the adaptation of the printer to various natural languages and characters sets. All the software sub-units run on the System Controller that represents the processor, memory and storage systems of the Printer. Each of the sub-units is discussed in more detail below.

All of the sub-units other than the Alerts report only state information, either a description or a status. The Alerts sub-unit reports event information.

2.2 Printer Sub-Units

A printer is composed of 13 types of sub-units, called groups. The following sections describe the different types of sub-units.

2.2.1 General Printer

The general printer sub-unit is responsible for the overall control and status of the printer. There is exactly one general printer subunit in a printer. The General Printer Group in the model represents the general printer sub-unit. In addition to the providing the status of the whole printer and allowing the printer to be reset, this Group provides information on the status of the packaging of the printer, in particular, the covers. The general printer sub-unit is usually implemented on the system controller.

Bergman, Lewis and McDonald Expires 10 August 2003 [Page 10]

2.2.1.1 International Considerations

The localization portion of the general printer sub-unit is responsible for identifying the natural language, country, and character set in which certain character strings are expressed in this MIB. Character sets are identified in this MIB using the IANACharset textual convention imported from the IANA Character Set MIB [CHARMIB].

There may be one or more localizations supported per printer. The available localizations are specified in the Localization table. Localization SHOULD only be performed on string objects which are named 'xxxDescription' (sub-unit descriptions) or 'prtConsoleDisplayBufferText' (local console text).

The agent SHALL return all other character strings in coded character sets in which code positions 0-127 (decimal) are US-ASCII [ASCII]. The agent SHOULD return all other character strings in the UTF-8 [RFC2279] transform of ISO 10646 [ISO10646], to conform with the IETF Policy on Character Sets and Languages [RFC2277]. Control codes (code positions 0-31 and 127 decimal) SHALL NOT be used unless specifically required in the DESCRIPTION of an object.

The character set portion of the general printer Localization table is responsible for identifying the possible character sets for the operator console, and network management requests for display objects. There may be one or more character sets per printer. Default coded character sets for interpreter unit and output octets are described in the interpreter sub-unit by prtInterpreterDefaultCharSetIn and prtInterpreterDefaultCharSetOut. These input/output character sets may be overridden by commands in the interpreter language itself.

2.2.2 Inputs

Input sub-units are mechanisms that feed media to be marked on into the printer. A printer contains one or more input sub-units. The Input Group in the model represents these. The model does not distinguish fixed input bins from removable trays, except to report when a removable tray has been removed.

There are as many input sub-units as there are distinctly selectable input "addresses". For example, if one tray has both a manual and auto feeding option, then this is two input sub-units if these two sources can be (must be) separately selected. However, the above

Bergman, Lewis and McDonald Expires 10 August 2003 [Page 11]

would be considered one input sub-unit if putting a sheet in the manual feed slot overrides feeding from the contents of the tray. In the second case there is no way to separately select or address the manual feed slot.

2.2.3 Media

An input sub-unit can hold one or more instances of the media on which marking is to be done. Typically, there is a large set of possible media that can be associated with an input. The Media Group is an extension of the Input Group, which represents media in an input sub-unit. The Media Group only describes the current contents of each input and not the possible content of the input sub-unit.

2.2.4 Outputs

Output sub-units are mechanisms that receive media that has been marked on. The Output Group in the model represents the one or more output mechanisms contained by a printer. The model does not distinguish fixed output bins from removable output bins, except to report when a removable bin has been removed.

There are as many output sub-units as there are distinctly selectable output "addresses". Output sub-units can be addressed in two different ways: (1) as a set of "mailboxes" which are addressed by a specific mailbox selector such as a bin number or a bin name, or (2) as a set of "slots" into which multiple copies are collated. Sometimes both modes of using the output sub-units can be used on the same printer. All that is important from the viewpoint of the model is that the output units can be separately selected.

2.2.5 Finishers

A finisher is a sub-unit that performs some operations on the media other than marking. The Finisher Group in the model represents the finisher sub-units. Some examples of finishing processes are stapling, punching, binding, inserting, or folding. Finishing processes may have supplies associated with the process. Stapling, binding, and punching are examples of processes that have supplies. A printer may have more than one finishing sub-unit and each finishing sub-unit may be associated with one or more output sub-units. Finishers are described in the companion Finisher MIB [RFCnnnn]. Note to RFC Editor: Insert RFC number 'nnnn' when assigned.

The model does not specify the exact interaction and sequencing

Bergman, Lewis and McDonald Expires 10 August 2003 [Page 12]

between an output device and its associated finisher. It depends on the type of finishing process and the exact implementation of the printer system. This standard allows for the logical association of a finishing process with an output device but does not put any restrictions on the exact sequence or interaction with the associated output device. The output and finisher sub-units may or may not be separate identifiable physical mechanisms depending on the exact implementation of a printer. In addition, a single output device may be associated with multiple finishing sub-units and a single finishing sub-unit may be associated with multiple output devices.

2.2.6 Markers

A marker is the mechanism that produces marks on the print media. The Marker Group in the model represents the marker sub-units and their associated supplies. A printer can contain one or more marking mechanisms. Some examples of multiple marker sub-units are a printer with separate markers for normal and magnetic ink or an imagesetter that can output to both a proofing device and final film. Each marking device can have its own set of characteristics associated with it, such as marking technology and resolution.

In this model the marker sub-unit is viewed as very generalized and encompasses all aspects of a marking process. For example, in a xerographic process, the marking process as well as the fusing process would be included in the generalized concept of the marker. With the generalized concept of a marking process, the concept of multiple marking supplies associated with a single marking sub-unit results. For example, in the xerographic process, there is not only a supply of toner, but there can also be other supplies such as a fuser supply (e.g., fuser oil) that can be consumed and replaced separately. In addition there can be multiple supplies of toner for a single marker device, as in a color process.

2.2.7 Media Paths

The media paths encompass the mechanisms in the printer that move the media through the printer and connect all other media related subunits: inputs, outputs, markers and finishers. A printer contains one or more media paths. The Media Path Group in the model represents these. The Media Path group has some objects that apply to all paths plus a table of the separate media paths.

In general, the design of the media paths determines the maximum speed of the printer as well as the maximum media size that the

Bergman, Lewis and McDonald Expires 10 August 2003 [Page 13]

printer can handle. Media paths are complex mechanisms and can contain many different identifiable sub-mechanisms such as media movement devices, media buffers, duplex units and interlocks. Not all of the various sub-mechanisms reside on every media path. For example, one media path may provide printing only on one surface of the media (a simplex path) and another media path may have a submechanism that turns the media over and feeds it a second time through the marker sub-unit (a duplex path). The duplex path may even have a buffer sub-mechanism that allows multiple copies of the obverse side to be held before the reverse side of all the copies is marked.

2.2.8 System Controller

The System Controller is the sub-unit upon which the software components of the Printer run. The Host Resources MIB [RFC2790] represents the System Controller in the model. The Host Resources MIB allows for the specification of the processor(s), memory, disk storage, file system and other underlying sub-mechanisms of the printer. The controller can range from simple single processor systems to multiprocessor systems. In addition, controllers can have a full range of resources such as hard disks. The printer is modeled to have one system controller even though it may have more than one processor and multiple other resources associated with it.

2.2.9 Interfaces

An interface is the communications port and associated protocols that are responsible for the transport of data to the printer. A printer has one or more interface sub-units. The interfaces are represented by the Interfaces Group of MIB-II [RFC1213], [RFC2863]. Some examples of interfaces are serial ports (with little or no protocol) and Ethernet ports on which one might run Internet IP, Novell IPX, etc.

2.2.10 Print Job Delivery Channels

The print job delivery channel sub-units identify the independent sources of print data (here print data is the information that is used to construct printed pages and may have both data and control aspects). A printer may have one or more channels. The channel subunits are represented by the Print Job Delivery Channel Group in the Model. The electronic path typically identifies each channel and service protocol used to deliver print data to the printer. A channel sub-unit may be independently enabled (allowing print data to flow) or disabled (stopping the flow of print data). It has a current

Bergman, Lewis and McDonald Expires 10 August 2003 [Page 14]

Control Language that can be used to specify which interpreter is to be used for the print data and to query and change environment variables used by the interpreters (and SNMP). There is also a default interpreter that is to be used if an interpreter is not explicitly specified using the Control Language. Print Job Delivery Channel sub-units can, and usually are, based on an underlying interface.

2.2.11 Interpreters

The interpreter sub-units are responsible for the conversion of a description of intended print instances into images that are to be marked on the media. A printer may have one or more interpreters. The Interpreter Group in the Model represents the interpreter sub-units. Each interpreter is generally implemented with software running on the System Controller sub-unit. The Interpreter Table has one entry per interpreter where the interpreters include both Page Description Language (PDL) Interpreters and Control Language Interpreters.

2.2.12 Console

Many printers have a console on the printer, the operator console that is used to display and modify the state of the printer. The console can be as simple as a few indicators and switches or as complicated as full screen displays and keyboards. There can be at most one such console. The Console Group in the model represents this console sub-unit. Although most of the information displayed there is also available in the state of the printer as represented by the various Groups, it is useful to be able to query and modify the operator console remotely. For example, a management application might like to display to its user the current message on the operator console of the remote printer or the management application user might like to modify the current message on the operators console of the remote printer. As another example, one might have a remote application that puts up a pseudo console on a workstation screen. Since the rules by which the printer state is mapped onto the console and vice versa are not standardized, it is not possible to reproduce the console state or the action of console buttons and menus. Therefore, the Console Group provides access to the console. The operator console is usually implemented on the system controller with additional hardware for input and display.

2.2.13 Alerts

The alert sub-unit is responsible for detecting reportable events,

Bergman, Lewis and McDonald Expires 10 August 2003 [Page 15]

making an entry in the alert table and, if and only if the event is a critical event, initiating a trap. The exception to this rule is when the "alertRemovalofBinaryChangeEntry" trap is generated. The alert sub-unit is represented by the Alerts Group and, in particular, the Alert Table. This table contains information on the severity, subunit, and detailed location within the sub-unit, alert code and description of each alert that is currently active within the printer. Each reportable event causes an entry to be made in the Alert Table.

2.2.13.1 Status and Alerts

Summary information about the state of the printer is reported at three separate levels: (1) The status of the printer as a whole is reported in the Host Resources MIB, (2) The status of various subunits is reported in the principle table of the Group that represents the sub-unit, and (3) Alert codes are reported in the Alert Table.

2.2.13.2 Overall Printer Status

Of the many states a printer can be in, certain states are more "interesting" because of the distinct actions they are likely to provoke in the administrator. These states may be applied to the printer as a whole, or to a particular sub-unit of the printer. These named states are:

Non Critical Alert Active - For the printer this means that one or more sub-units have a non-critical alert active. For a sub-unit, this means that the sub-unit has a non-critical alert active.

Critical Alert Active - For the printer this means that one or more sub-units have a critical alert active. For a sub-unit, this means that the sub-unit has a critical alert active.

Unavailable - The printer or sub-unit is unavailable for use (this is the same as "broken" or "down" in other terminology). A trained service person is typically necessary to make it available.

Moving on-line or off-line - The printer is either off-line, in the process of moving off-line or moving back on-line. For example, on printers with motorized hoppers, reloading paper involves a transition to off-line to open the paper bin, filling the hopper and, finally, a transition back to on-line as the paper bin is repositioned for printing.

Bergman, Lewis and McDonald Expires 10 August 2003 [Page 16]

Standby - The printer or sub-unit is not immediately available but can accept new instructions.

Available - The printer or subunit is functioning normally.

Idle - The printer or subunit is immediately available.

Active - The printer or subunit is performing its primary function.

Busy - The printer or subunit is performing a function (not necessarily its primary function) and is not immediately available for its primary function.

The Host Resources MIB [RFC2790] provides three status objects that can be used to describe the status of a printer: (1) hrDeviceStatus in the entry in the hrDeviceTable; (2) hrPrinterStatus in the hrPrinterTable; and (3) hrPrinterDetectedErrorState in the hrPrinterTable. These objects describe many of the states that a printer can be in. The following table shows how the values of the three printer-related objects in the Host Resources MIB relate to the states named above:

Bergman, Lewis and McDonald Expires 10 August 2003 [Page 17]

Printer Status	hrDeviceStatus	hrPrinterStatus	hrPrinterDetected- ErrorState
Idle	running(2)	idle(3)	none set
Busy/ Active	running(2)	printing(4)	
Non Critical Alert Active	warning(3)	<pre>idle(3) or printing(4)</pre>	could be: lowPaper, lowToner, or serviceRequested
Critical Alert Active	down(5)	other(1)	could be: jammed, noPaper, noToner, coverOpen, or serviceRequested
Unavailable	down(5)	other(1)	
Moving off- line	warning(3)	idle(3) or printing(4)	offline
Off-line	down(5)	other(1)	offline
Moving on-line	down(5)	warmup(5)	
Standby	running(2)	other(1)	

These named states are only a subset of the possible states - they are not an exhaustive list of the possible states. Nevertheless, several things should be noted. When using these states, it is not possible to detect when both critical and non-critical alerts are pending - if both are pending, the Critical Alert Active state will prevail. In addition, a printer in the Standby state will be represented in the Host Resources MIB with a device status of running(2) and a printer status of other(1), a set of states that don't uniquely distinguish this important printer state.

Detailed status per sub-unit is reported in the sub-unit status fields.

2.2.13.2.1 Host Resources MIB Printer Status

For completeness, the definitions of the Printer Status objects of the Host Resources MIB [RFC2790] are given below:

Bergman, Lewis and McDonald Expires 10 August 2003 [Page 18]

```
hrDeviceStatus OBJECT-TYPE
   SYNTAX INTEGER {
              unknown(1),
              running(2),
              warning(3),
              testing(4),
              down(5)
          }
    ACCESS read-only
    STATUS mandatory
    DESCRIPTION
     "The current operational state of the device
```

described by this row of the table. A value unknown(1) indicates that the current state of the device is unknown. running(2) indicates that the device is up and running and that no unusual error conditions are known. The warning(3) state indicates that agent has been informed of an unusual error condition by the operational software (e.g., a disk device driver) but that the device is still 'operational'. An example would be high number of soft errors on a disk. A value of testing(4), indicates that the device is not available for use because it is in the testing state. The state of down(5) is used only when the agent has been informed that the device is not available for any use." ::= { hrDeviceEntry 5 }

```
hrPrinterStatus OBJECT-TYPE
    SYNTAX INTEGER {
             other(1),
             unknown(2),
             idle(3),
             printing(4),
             warmup(5)
         }
    ACCESS read-only
    STATUS mandatory
    DESCRIPTION
     "The current status of this printer device. When in the
    idle(3), printing(4), or warmup(5) state, the corresponding
    hrDeviceStatus should be running(2) or warning(3). When in
    the unknown(2) state, the corresponding hrDeviceStatus
    should be unknown(1)."
    ::= { hrPrinterEntry 1 }
```

Bergman, Lewis and McDonald Expires 10 August 2003 [Page 20]

hrPrinterDetectedErrorState OBJECT-TYPE SYNTAX OCTET STRING (0..128) ACCESS read-only STATUS mandatory DESCRIPTION "This object represents any error conditions detected by the printer. The error conditions are encoded as an OCTET STRING with the following definitions:

Condition Bit #

lowPaper	0
noPaper	1
lowToner	2
noToner	3
door0pen	4
jammed	5
offline	б
serviceRequested	7
inputTrayMissing	8
outputTrayMissing	9
	10

markerSupplyMissing 10 outputNearFull 11 12 outputFull 13 inputTrayEmpty overduePreventMaint 14

Bit # 15 is not assigned.

If multiple conditions are currently detected and the hrDeviceStatus would not otherwise be unknown(1) or testing(4), the hrDeviceStatus shall correspond to the worst state of those indicated, where down(5) is worse than warning(3), which is worse than running(2).

Bits are numbered starting with the most significant bit of the first byte being bit 0, the least significant bit of the first byte being bit 7, the most significant bit of the second byte being bit 8, and so on. A one bit encodes that the condition was detected, while a zero bit encodes that the condition was not detected.

This object is useful for alerting an operator to specific warning or error conditions that may occur, especially those requiring human intervention."

Bergman, Lewis and McDonald Expires 10 August 2003 [Page 21]

::= { hrPrinterEntry 2 }

2.2.13.2.2 Sub-unit Status

Sub-unit status is reported in the entries of the principle table in the Group that represents the sub-unit. For sub-units that report a status, there is a status column in the table and the value of this column is always an integer formed in the following way.

The SubUnitStatus is an integer that is the sum of 5 distinct values, Availability, Non-Critical, Critical, On-line, and Transitioning. These values are:

Availability

value

	Available and Idle Available and Standby Available and Active Available and Busy Unavailable and OnRequest Unavailable because Broken Unknown	0 2 4 6 1 3 5	000'b 010'b 100'b 110'b 001'b 011'b 101'b		
Non-Critical					
	No Non-Critical Alerts Non-Critical Alerts	0 8			
Critical					
	No Critical Alerts Critical Alerts	0 16			
On-Line					
	State is On-Line State is Off-Line	0 32			

Transitioning

At intended state Ο Transitioning to intended state 64

For example, an input (tray) that jammed on the next to the last page may show a status of 27 (unavailable because broken (3) + a critical

Bergman, Lewis and McDonald Expires 10 August 2003 [Page 22]

state (16), jammed, and a noncritical state (8), low paper).

2.2.13.3 Alert Tables

The Alert Group consists of a single table in which all active alerts are represented. This section provides an overview of the table and a description of how it is managed. The basic content of the alert table is the severity (critical or non-critical) of the alert, the Group and entry where a state change caused the alert, additional information about the alert (a more detailed location, an alert code, and a description), and an indication of the level of training needed to service the alert.

The Alert Table contains some information that is redundant, for example that an event has occurred, and some information that is only represented in the Alert Table, for example the additional information. A single table was used because a single entry in a group could cause more than one alert, for example paper jams in more than one place in a media path. Associating the additional information with the entry in the affected group would only allow one report where associating the additional information with the alert makes multiple reports possible. Every time an alert occurs in the printer, the printer makes one or more entries into the Alert Table. The printer determines if an event is to be classified as critical or non-critical. If the severity of the Alert is "critical", the printer sends a trap or event notification to the host indicating that the table has changed. Whether or not a trap is sent, the management application is expected to poll the printer on a regular basis and to read and parse the table to determine what conditions have changed, in order to provide reliable information to the management application user.

2.2.13.4 Alert Table Management

The alert tables are sparsely populated tables. This means the tables will only contain entries of the alerts that are currently active and the number of rows, or entries in the table will be dynamic. More than one event can be added or removed from the event tables at a time depending on the implementation of the printer.

There are basically two kinds of events that produce alerts: binary change events and unary change events. Binary change events come in pairs: the leading edge event and the trailing edge event. The leading edge event enters a state from which there is only one exit; for example, going from running to stopped with a paper jam. The only

Bergman, Lewis and McDonald Expires 10 August 2003 [Page 23]

exit from this state is fixing the paper jam and it is clear when that is accomplished. The trailing edge event exits the state that was entered by the leading edge event. In the example above, fixing the paper jam is the trailing edge event.

It is relatively straightforward to manage binary change events in the Alert Table. Only the leading edge event makes an entry in the alert table. This entry persists in the Alert Table until the trailing edge event occurs at which point this event is signaled by the removal of the leading edge event entry in the Alert Table. That is, a trailing edge event does not create an entry; it removes the corresponding leading edge event. Removing the leading edge entry may cause the unary change event "alertRemovalofBinaryChangeEntry" to be added to the table. With binary change events it is possible to compute the maximum number that can occur at the same time and construct an Alert Table that would hold that many events. There would be no possibility of table overflow and no information about outstanding events would be lost.

Unfortunately, there are some events that are not binary changes. This other category of event, the unary change event, is illustrated by the configuration change event. With this kind of event the state of the machine has changed, but to a state which is (often) just as valid as the state that was left and from which no return is necessary. For example, an operator may change the paper that is in the primary input source from letter to legal. At some time in the future the paper may be changed back to letter, but it might be changed to executive instead. This is where the problem occurs. It is not obvious how long to keep unary change event entries in the Alert Table. If they were never removed, the Alert Table would continue to grow indefinitely.

The agent needs to have an algorithm implemented for the management of the alert table, especially in the face of combinations of binary and unary alerts that would overflow the storage capacity of the table. When the table is full and new alerts need to be added, an old alert to be deleted should be chosen using the following rules:

1. Find a non-critical unary alert and delete it. If there are multiple non-critical unary alerts, it is suggested that the oldest one is chosen. If there are no non-critical unary alerts, then,

2. Find a non-critical binary alert and delete it. If there are multiple non-critical binary alerts, it is suggested that the oldest one is chosen. If there are no non-critical binary alerts, then,

Bergman, Lewis and McDonald Expires 10 August 2003 [Page 24]

3. Find a critical (binary) alert and delete it. If there are multiple critical alerts, it is suggested that the oldest one be chosen. Agent implementers are encouraged to provide at least enough storage space for the maximum number of critical alerts that could occur simultaneously. Note that all critical alerts are binary.

In the event that a critical binary alert has been deleted out of the alert table; when space allows and the alert condition still exists, the alert should be re-added to the alert table even if there was no subsequent transition into the associated state. It is recommended that this be done for non-critical binary alerts as well. Note that the new alert entry will not have the same index as the original entry that was moved out of the table.

Note that because the Alert Index is a monotonically increasing integer there will be gaps in the values in the table when an alert is deleted. The management application may want to re-acquire the Printer state and check for state changes that it did not observe in the Alert Table if such gaps are detected.

2.3 Read-Write Objects

Some objects in the printer MIB reflect the existence or amount of a given resource within the printer. Some examples of such resources are the size and number of sheets in a paper tray or the existence of certain output options. Some printers have automatic sensors for these resources. Most printers lack sensors for every property of every resource. The management application is allowed to write into objects that hold descriptive or existence values for printers that cannot sense these values. The ability to change the value of a readwrite object may depend on the implementation of the agent. Many objects in the MIB are given read-write access, but a printer implementation might only permit a management application to change the value if the printer can not sense the value itself. Note that even though some objects explicitly state the behavior of conditional ability to change values, any read-write object may act this way.

Generally, an object is given read-write access in the Printer MIB specification if:

1. The object involves installation of a resource that some printers cannot themselves detect. Therefore, external means are needed to inform the printer of the installation. (Here external means include using the operator console, or remote management application) and

Bergman, Lewis and McDonald Expires 10 August 2003 [Page 25]

2. The printer will behave differently if the installation of the resource is reported than the printer would if the installation were not reported; that is, the object is not to be used as a place to put information not used by the printer, i.e., not a "sticky-note". Another way of saying this is that the printer believes that information given it and acts as if the information were true. For example, on a printer that cannot sense the size, if one paper size is loaded, but another size is set into the paper size object, then the printer will use the size that was set as its current paper size in its imaging and paper handling.

3. The printer may get hints that it may not know about the existence or properties of certain resources. For example, a paper tray may be removed and re-inserted. When this removal and insertion happens, the printer may either assume that a property, such as the size of paper in the tray, has not changed or the printer may change the value of the associated object to "unknown", as might be done for the amount of paper in the tray. As long as the printer acts according to the value in the object either strategy is acceptable.

4. It is an implementation-specific matter as to whether or not MIB object values are persistent across power cycles or cold starts. It is particularly important that the values of the prtMarkerLifeCount object persist throughout the lifetime of the printer. Therefore, if the value of any MIB object persists across power cycles, then the prtMarkerLifeCount object must also persist.

2.4 Enumerations

Enumerations (enums) are sets of symbolic values defined for use with one or more objects. Commonly used enumeration sets are assigned a symbolic data type name (textual convention), rather than being specified in the SYNTAX clause of each individual object definition.

Textual conventions defined in the Printer MIB or the companion IANA Printer MIB are extensible by RFC publication or by Designated Expert Review (see the 'IANA Considerations' section of this Printer MIB and the DESCRIPTION clause in MODULE-IDENTITY of IANA Printer MIB). All of these textual conventions are:

- a) used more than once in the Printer MIB itself; or
- b) imported and used in the companion Finisher MIB; or

Bergman, Lewis and McDonald Expires 10 August 2003 [Page 26]

c) imported and used in any other, including vendor private, MIB modules.

The Printer MIB has also defined the following special values for use with objects of the syntax "Integer32" to define conditions that are outside of the normal numeric range: other(-1), unknown(-2), and partial(-3). The 'partial' value means that there is some supply remaining (but the amount is indeterminate) or there is some capacity remaining (but the amount is indeterminate). The Integer32 range field indicates in which objects these special values are valid.

2.4.1 Registering Additional Enumerated Values

The Printer MIB and the companion IANA Printer MIB each defines one category of textual convention, according to the process employed to control the addition of new enumerations:

Type 1 - All of the legal values are defined in the Printer MIB. Additional enumerated values require the publication of a new Printer MIB.

Type 2 - All of the legal values are registered in the IANA Printer MIB. Additional enumerated values require a Designated Expert Review defined in "Guidelines for Writing an IANA Considerations Section in RFCs" [RFC2434]. The Designated Expert will be selected by the IETF Area Director(s) of the Applications Area.

3. Groups from other MIB Specifications

This section identifies the groups from other MIBs that shall be supported to supplement and complete a printer MIB implementation. The section also describes some of the less obvious characteristics of the Printer MIB structure that are related to the inclusion of these other MIB groups.

3.1 System Group

All objects in the system group of MIB-II [RFC1213] shall be implemented; however, as described in paragraph 2.4, implementers should carefully consider what constitutes the "system".

3.2 System Controller

The storage and device groups of the Host Resources MIB [RFC2790]

Bergman, Lewis and McDonald Expires 10 August 2003 [Page 27]

shall be implemented to support the printer(s) system controller, and any supporting devices. If deemed appropriate by the implementer, other groups of the Host Resources MIB (System, Running Software, Running Software Performance, and Installed Software) may be implemented. Because of the structure of the Host Resources MIB, the devices constituting the system controller are at the same level as the printer.

3.3 Interface Group objects

All objects in the Interfaces Group of MIB-II [RFC1213] shall be implemented for all print information interfaces to the printer, including non-network interfaces.

3.3.1 Interface Types

The interfaces group of RFC 1213 [RFC1213] contains only a partial list of interface types that can be specified in the "ifType" object. For a complete list of interface types, refer to the IANA registry at "ftp://ftp.isi.edu/mib/iana.mib/ianaiftype.mib"

4. Differences from RFC 1759

This document supercedes and replaces RFC 1759. However, a compliant implementation of RFC 1759 is also compliant with this document. The following changes to RFC 1759 are included:

- Minor editorial corrections and changes. Updated the cover page and added the "SNMP Management Framework" boilerplate to section 1.

- Updated figure 2 to use MIB names instead of RFC numbers.

- Updated Coded Character Set description and IANA registration process.

- Change hrPrinterDetectedErrorState "coverOpen" (bit 4) to "doorOpen" per RFC 2790.

- Added second octet of hrPrinterDetectedErrorState as partially described and assigned in the updated Host Resources MIB (RFC 2790).

- Remove fixed association of hrDeviceStatus (warning/down) from hrPrinterDetetctedErrorState per RFC 2790.

Bergman, Lewis and McDonald Expires 10 August 2003 [Page 28]

- Instead of showing bit 15 as "not assigned" in the quote from RFC 2790 in the hrPrinterDetectedErrorState object, removed that from the tabular form and added it as a sentence, because the RFC doesn't show bit 15 in the tabular form.

- Clarified the international considerations.

- Added prtChannelInformation to the Channel Group textualconventions on a per channel basis to clarify the channel description and enhance interoperability.

- Deprecated some obsolete channel types.

- Extended the Alert Table and PrtMarkerSuppliesSupplyUnit textual conventions to include values from the Finisher MIB.

- Clarified alerts based on unary vs. binary change events.

- Added (optional) unary change event alertRemovalOfBinaryChangeEntry(1801).

- Establish a convention for contact information for prtGeneralCurrentOperator and prtGeneralServicePerson.

- Added prtAuxiliarySheetStartupPage PresentOnOff
- Added prtAuxiliarySheetBannerPage PresentOnOff
- Added prtGeneralPrinterName OCTET STRING
- Added prtGeneralSerialNumber OCTET STRING
- Added prtInputNextIndex Integer32
- Added the Input Switching Group
- Added prtAlertCriticalEvents Counter32
- Added prtAlertAllEvents Counter32
- Updated PrtAlertCode enums including generic alert codes.

- Created five OBJECT-GROUPs (prtAuxilliarySheetGroup, prtInputSwitchingGroup, prtGeneralV2Group, prtAlertTableV2Group, prtChannelV2Group). Added the nine new objects to them

Bergman, Lewis and McDonald Expires 10 August 2003 [Page 29]

(prtAuxiliarySheetStartupPage, prtAuxiliarySheetBannerPage, prtGeneralPrinterName, prtGeneralSerialNumber, prtAlertCriticalEvents, prtAlertAllEvents, prtInputMediaLoadTimeout, prtInputNextIndex, prtChannelInformation). Created one new NOTIFICATION-GROUP (prtAlertTrapGroup) to contain printerV2Alert. Included the new OBJECT-GROUPs and the NOTIFICATION_GROUP in prtMIBCompliance, all in GROUP (not MANDATORY-GROUP) clauses. The nine new objects are optional, i.e., this draft is backward compatible with RFC 1759.

- prtAlertTime is strongly recommended.

- Deprecated the use of alert codes doorOpen(501) and doorClosed(502), in favor of coverOpened(3) and coverClosed(4).

- Added the PrtConsoleDisableTC and PrtMarkerAddressabilityUnitTC textual conventions, and changed the PrtConsoleDisable and PrtMarkerAddressabilityUnit objects' syntax to use those TCs, and changed the PrtGeneralEntry and PrtMarkerColorantEntry SEQUENCEs to reflect the new syntax.

- Added textual conventions "PrtLocalizedDescriptionStringTC" and "PrtConsoleDescriptionStringTC" and updated several objects to use them.

- Changed most enumerations to textual conventions and therefore changed the SYNTAX of many objects from RFC 1759 to specify the appropriate textual conventions. (28 TCs were added.)

- Changed the TC names "MediaUnit" to "PrtMediaUnitTC", "CapacityUnit" to "PrtCapacityUnitTC", and "SubUnitStatus" to "PrtSubUnitStatusTC"

- All objects with a MAX-ACCESS of read-write now have a MIN-ACCESS of read-only.

- Added 'IANA Considerations' and 'Internationalization Considerations' as top level sections, per IETF guidelines.

- Updated Security and Copyright sections.

- Updated references.

- Added Appendix E - Overall Printer Status Table.

Bergman, Lewis and McDonald Expires 10 August 2003 [Page 30]

INTERNET DRAFT

- Updated participant and contact information.

- Removed CodedCharSet Textual Convention, replaced with an import of the IANACharset.

- Removed all comment statements that indicated objects or groups are mandatory or optional. Avoids any potential conflicts with the conformance section.

- Added text to empty description clauses. (prtStorageRefTable, prtDeviceRefTable, prtMarkerTable, prtMediaPathTable, prtChannelTable, prtInterpreterTable, prtConsoleLightTable, and prtAlertTable)

- Added "DEFVAL { unknown }" to prtInterpreterDefaultCharSetIn and prtInterpreterDefaultCharSetOut.

- Changed "...values are expected to remain stable..." to "...values SHOULD remain stable..." in the description clauses for the index object in all tables.

- Added ranges to all objects with a syntax of Integer32.

- Revised the description clause for prtAlertGroupIndex.

- Added additional text to the description clause for prtMediaPathEntry, prtChannelEntry, prtInterpreterEntry, and printerV2Alert.

- Added text to section 2.4 to explain the usage of textual conventions in this MIB and others. Also added a note defining the common usage of the enumerations 'other(-1)' and 'unknown(-2)'

- Changed range of prtStorageRefSeqNumber, prtDeviceRefSeqNumber, and prtConsoleLightIndex from (0..65535) to (1..65535) since index values cannot be zero. (Typo in RFC 1759)

- The PWG Standard for Standardized Media Names is now recommended for the objects prtInputMediaName, prtInputMediaColor, and prtInputMediaType.

- Added chSMTP(45) to prtChannelTypeTC.

5. The IANA Printer MIB

Bergman, Lewis and McDonald Expires 10 August 2003 [Page 31]

IANA-PRINTER-MIB DEFINITIONS ::= BEGIN IMPORTS MODULE-IDENTITY, mib-2 FROM SNMPv2-SMI TEXTUAL-CONVENTION FROM SNMPv2-TC; ianaPrinterMIB MODULE-IDENTITY LAST-UPDATED "200302100000Z" -- February 10, 2003 ORGANIZATION "IANA" CONTACT-INFO "Internet Assigned Numbers Authority Postal: ICANN 4676 Admiralty Way, Suite 330 Marina del Rey, CA 90292 Tel: +1 310 823 9358 E-Mail: iana@iana.org" DESCRIPTION "This MIB module defines a set of printing-related textual conventions for use in Printer MIB (RFC xxxx), Finisher MIB (RFC yyyy), and other MIBs which need to specify printing mechanism details. Any additions or changes to the contents of this MIB module require either publication of an RFC, or Designated Expert Review as defined in RFC 2434, Guidelines for Writing an IANA Considerations Section in RFCs. The Designated Expert will be selected by the IESG Area Director(s) of the Applications Area. Copyright (C) The Internet Society (2003). This version of this MIB module is part of RFC xxxx; see the RFC itself for full legal notices." -- RFC Editor assigns above RFC xxxx and RFC yyyy. "200302100000Z" -- February 10, 2003 REVISION DESCRIPTION "Original version, published in coordination with Printer MIB (RFC xxxx)." -- RFC Editor assigns above RFC xxxx. ::= { mib-2 nnn } -- nnn to be assigned by IANA

Bergman, Lewis and McDonald Expires 10 August 2003 [Page 32]

INTERNET DRAFT

Printer MIB V2 10 February 2003

```
INTERNET DRAFT
```

```
_ _
-- Generic textual conventions
PrtCoverStatusTC ::= TEXTUAL-CONVENTION
    -- This TC was extracted from prtCoverStatus in RFC 1759.
    -- "coverOpen" and "coverClosed" in this MIB version were "doorOpen"
   -- and "doorClosed" in RFC 1759. A name change is not formally
    -- allowed in SNMP, but was agreed to by the WG group since a door
    -- has a more restrictive meaning than a cover and Cover group is
    -- intended to support doors as a subset of covers.
    STATUS
           current
    DESCRIPTION
        "Values for encoding the state of a particular cover or
       access panel on the printer case or enclosure."
    SYNTAX INTEGER {
                 other(1),
                 coverOpen(3),
                 coverClosed(4),
                 interlockOpen(5),
                 interlockClosed(6)
                  }
-- General Group textual conventions
PrtGeneralResetTC ::= TEXTUAL-CONVENTION
    -- This TC was extracted from prtGeneralReset in RFC 1759.
    STATUS
            current
   DESCRIPTION
        "Values for reading and writing the prtGeneralReset object.
       If a device does not have NVRAM, the device shall none the
       less respond to a SET with the value resetToNVRAM(5) with a
       sort of warm reset that resets the device to implementation-
       defined state that is preferably under control of the system
       administrator by some means outside the scope of the Printer
       MIB specification."
    SYNTAX
             INTEGER {
                 notResetting(3),
                 powerCycleReset(4), -- Cold Start
                 resetToNVRAM(5), -- Warm Start
                 resetToFactoryDefaults(6) -- Reset contents of
Bergman, Lewis and McDonald Expires 10 August 2003 [Page 33]
```

INTERNET DRAFT

```
-- NVRAM to factory
                                           -- defaults
                  }
_ _
-- Channel Group textual conventions
_ _
PrtChannelTypeTC ::= TEXTUAL-CONVENTION
    -- This TC was extracted from prtChannelType in RFC 1759.
    STATUS
           current
    DESCRIPTION
        "This enumeration indicates the type of channel that is
       receiving jobs."
            INTEGER {
    SYNTAX
                 other(1),
                 chSerialPort(3),
                 chParallelPort(4),
                  chIEEE1284Port(5),
                  chSCSIPort(6),
                  chAppleTalkPAP(7),
                     -- AppleTalk Printer
                      -- Access Protocol (PAP)
                      ___
                      -- prtChannelInformation entry:
                      _ _
                      -- Printer Name
                      -- Keyword: Name
                     -- Syntax:
-- Status:
                                       Name
                                        Optional
                      -- Multiplicity: Single
                      -- Description: The name of the printer
                            within the AppleTalk naming scope
                      _ _
                  chLPDServer(8),
                     -- prtChannelInformation entry:
                      _ _
                      -- Printer queue name
                      -- Keyword: Queue
                      -- Syntax: Name
-- Status: Mandatory
                      -- Multiplicity: Single
                      -- Description: queue name as
                      _ _
                            defined in [RFC1179].
                  chNetwareRPrinter(9),
                      -- Novell, Inc.
```

Bergman, Lewis and McDonald Expires 10 August 2003 [Page 34]

-- For each entry of this type, the -- prtChannelInformation must have a pair of -- keywords. For Netware 3.x channels this must -- be a (PServer, Printer) pair. For Netware -- 4.x channels and for IntranetWare channels -- this must be a (NDSTree, NDSPrinter) pair. _ _ -- prtChannelInformation entries: -- Print Server Name -- Keyword: PServer -- Syntax: Name -- Status: Mandatory -- Multiplicity: Single -- Description: The Pserver's SAP name _ _ -- Printer Number -- Keyword: Printer -- Syntax: Integer -- Status: Mandatory -- Multiplicity: Single -- Description: The printer number _ _ -- NDSTree -- Keyword: NDSTree -- Syntax: Name -- Multiplicity: Single -- Description: The tree's SAP name _ _ -- NDS Printer object -- Keyword: NDSPrinter -- Syntax: Text (Unicode) Mandatory -- Status: -- Multiplicity: Single -- Description: The fully qualified _ _ name of the Printer _ _ -- In the Netware 3.x environment, the -- client checks the Bindery object -- representing the named PServer. The -- client then checks for queues which -- are associated with the numbered -- printer. In the 4.x and IntraNetware -- environment, the client looks up the -- queues which are associated with the

Bergman, Lewis and McDonald Expires 10 August 2003 [Page 35]

-- NDS Printer Object in the named Tree. -- Depending on client access rights to -- those queues, the client submits jobs -- to the appropriate queue. chNetwarePServer(10), -- Novell, Inc. -- For each entry of this type, the -- prtChannelInformation must have a pair -- of keywords. For Netware 3.x channels -- this must be a (Server, PServer) pair. -- For Netware 4.x and IntranetWare -- channels, this must be a -- (NDSTree, NDSPServer) pair. _ _ -- prtChannelInformation entries: ---- Server Name -- Keyword: Server -- Syntax: Name -- Status: Mandatory -- Multiplicity: Single -- Description: The SAP name of the -- server for which the PServer is defined. _ _ -- PServer -- Keyword: PServer Syntax: Name _ _ Mandatory -- Status: -- Multiplicity: Single -- Description: The bindery name of the PServer ___ _ _ -- NDS Tree -- Keyword: NDSTree
-- Syntax: Name
-- Status: Mandatory -- Multiplicity: Single -- Description: The NDS Tree name _ _ -- PServer -- Keyword: NDSPServer -- Syntax: Text (Unicode) -- Status: Mandatory -- Multiplicity: Single -- Description: The fully qualified

Bergman, Lewis and McDonald Expires 10 August 2003 [Page 36]

-- name of the PServer object in the tree. _ _ -- In the 3.x environment, the client -- checks the bindery object -- representing the named PServer on the -- named Server. In the 4.x and -- IntranetWare environment, -- the client checks the NDS object -- representing the named PServer in the -- named Tree. In either case, the -- client then checks for all queues -- associated with the Pserver object. -- Depending on client access rights -- to those queues, the client submits -- jobs to the appropriate queue. chPort9100(11), -- DEPRECATED -- (see chPortTCP - 37; chBidirPortTCP - 38) chAppSocket(12), -- A bi-directional, LPD-like, protocol using -- 9101 for control and 9100 for data. -- Adobe Systems, Inc. -- [RFC959] -- [RFC1350 chFTP(13), chTFTP(14), -- [RFC1350] chDLCLLCPort(15), chIBM3270(16), -- IBM Coax chIBM5250(17), -- IBM Twinax chFax(18), chIEEE1394(19), chTransport1(20), -- TCP port 35, for reserved TCP port list see -- [RFC3232]. This RFC should also be -- referenced for other channel -- enumerations utilizing TCP port -- numbers 0 through 1024. chCPAP(21), -- TCP port 170 -- Digital Equipment Corp. chDCERemoteProcCall(22), -- OSF -- DEPRECATED chONCRemoteProcCall(23), -- SUN Microsystems -- DEPRECATED chOLE(24), -- Microsoft -- DEPRECATED chNamedPipe(25), chPCPrint(26), -- Banyan

```
Bergman, Lewis and McDonald Expires 10 August 2003 [Page 37]
```

chServerMessageBlock(27), -- File/Print sharing protocol used by -- various network operating systems -- from IBM 3Com, Microsoft and others _ _ -- prtChannelInformation entry: _ _ -- Service Name -- Keyword: Name -- Syntax: Name -- Status: Optional -- Multiplicity: Single -- Description: The service name of ___ the printer chDPMF(28), -- IBM Infoprint chDLLAPI(29), -- Microsoft -- DEPRECATED chVxDAPI(30), -- Microsoft -- DEPRECATED chSystemObjectManager(31), -- IBM chDECLAT(32), -- Digital Equipment Corp. _ _ -- prtChannelInformation entries: ___ -- Port Name -- Keyword: Port -- Syntax: Name -- Status: Conditionally _ _ Mandatory _ _ (see note below) -- Multiplicity: Single Description: LAT port name --_ _ -- Service Name -- Keyword: Service -- Syntax: Name -- Syntax: -- Status: Conditionally _ _ Mandatory -- Multiplicity: Single _ _ Description: LAT service name _ _ -- The LAT channel may be -- identified by either a port or -- service, so either a

Bergman, Lewis and McDonald Expires 10 August 2003 [Page 38]

-- Port or Service entry must be -- specified, but not both. chNPAP(33), chUSB(34), -- Not in RFC 1759 -- Universal Serial Bus chIRDA(35), -- Not in RFC 1759 -- Infrared Data Assoc. Prot. chPrintXChange(36), -- Not in RFC 1759 -- PrintXChange Protocol chPortTCP(37), -- Not in RFC 1759 -- A unidirectional "raw" TCP -- channel that uses an administratively -- assigned TCP port address. _ _ -- prtChannelInformation entry: ---- Port Nume -- Keyword: Port -- Comtax: decimal number -- Port Number -- Status: Mandatory -- Multiplicity: Single -- Description: TCP port number chBidirPortTCP(38), -- Not in RFC 1759 -- A bi-directional version of chPortTCP _ _ -- prtChannelInformation entries: -- (See chPortTCP) chUNPP(39), -- Not in RFC 1759 -- Universal Network Printing -- Protocol(UNPP). A bi-directional, -- multiport network printing -- application protocol available on -- multiple transport protocols. -- Underscore, Inc. -- Contact: info@underscore.com chAppleTalkADSP(40), -- Not in RFC 1759 -- AppleTalk Data Stream Protocol. -- ADSP is part of the AppleTalk -- suite of protocols. -- It is a symmetric, connection--- oriented protocol that makes -- possible the establishment -- and maintenance of full-duplex -- streams of data bytes between -- two sockets in an AppleTalk

Bergman, Lewis and McDonald Expires 10 August 2003 [Page 39]

-- internet. -- See [APPLEMAC]. chPortSPX(41), -- Not in RFC 1759 -- Sequenced Packet Exchange (SPX) -- socket. -- Novell, Inc. Similar to TCP, a -- bi-directional data pipe using -- Novell SPX as a transport. _ _ -- prtChannelInformation entries: ---- Network Number -- Keyword: Net -- Syntax: HexString -- Status: Mandatory -- Multiplicity: Single -- Description: The network number _ _ -- Node Number -- Keyword: Node -- Syntax: HexString -- Status: Mandatory -- Multiplicity: Single -- Description: The node number _ _ -- Socket Number -- Keyword: Socket -- Syntax: HexString -- Status: Mandatory -- Multiplicity: Single -- Description: The SPX socket number ---- There must be exactly one "Net" and -- one "Node" and one "Socket" entry. A -- HexString is a binary value -- represented as a string of -- ASCII characters using hexadecimal -- notation. chPortHTTP(42), -- Not in RFC 1759 -- Hypertext Transfer Protocol. See [RFC1945] -- and [RFC2616]. chNDPS(43), -- Not in RFC 1759 -- Novell, Inc. _ _ -- prtChannelInformation entry:

Bergman, Lewis and McDonald Expires 10 August 2003 [Page 40]

_ _ -- Printer Agent Name -- Keyword: PA -- Syntax: Name -- Status: Mandatory -- Multiplicity: Single -- Description: The NDPS Printer _ _ Agent Name chIPP(44), -- Not in RFC 1759 -- Internet Printing Protocol (IPP), -- (IPP/1.1 - see [RFC2910] and [RFC2911]) -- also applies to all future versions of IPP. ---- IPP Printer URI -- Keyword: URI URI (Unicode UTF-8 per -- Syntax: _ _ [RFC2396]) -- Status: Mandatory -- Multiplicity: Single -- Default: not applicable -- Description: URI of this IPP Printer _ _ within Internet naming scope. Unicode ___ UTF-8 [RFC2279] string with _ _ hexadecimal escapes for any non-ASCII _ _ characters (per [RFC2396]). -- Conformance: An IPP Printer shall list all IPP URI it supports (one per IPP Channel _ _ entry). If a URI contains the 'http:' _ _ _ _ scheme it must have an explicit port. -- See: [RFC2279], [RFC2396], [RFC2910], [RFC2911]. _ _ _ _ -- IPP Printer Client Authentication -- Keyword: Auth -- Syntax: Keyword -- Status: Optional -- Multiplicity: Single -- Default: 'none' -- Description: A client authentication _ _ mechanism supported for this IPP Printer URI: _ _ ___ 'none' _ _ no client authentication mechanism --'requesting-user-name' _ _ authenticated user in 'requesting-

Bergman, Lewis and McDonald Expires 10 August 2003 [Page 41]

_ _ user-name' --'basic' ___ authenticated user via HTTP Basic ___ mechanism _ _ 'digest' _ _ authenticated user via HTTP Digest _ _ mechanism 'certificate' _ _ _ _ authenticated user via certificate ___ mechanism -- Conformance: An IPP Printer should list all IPP client authentication mechanisms _ _ it supports (one per IPP Channel entry). _ _ See: [RFC2911] and [RFC2910]. _ _ _ _ -- IPP Printer Security -- Keyword: Security -- Syntax: Keyword -- Status: Optional -- Multiplicity: Single -- Default: 'none' -- Description: A security mechanism supported for this IPP Printer URI: ___ _ _ 'none' _ _ no security mechanism 'ssl3' _ _ SSL3 secure communications channel _ _ protocol ___ 'tls' _ _ --TLS secure communications channel _ _ protocol _ _ Conformance: An IPP Printer should list all IPP security mechanisms it supports _ _ (one per IPP Channel entry). _ _ See: [RFC2246], [RFC2911]. ___ _ _ -- IPP Printer Protocol Version -- Keyword: Version -- Syntax: Keyword Status: Optional --_ _ Multiplicity: Multiple -- Default: '1.1' -- Description: All of the IPP protocol -versions (major.minor) supported for this IPP Printer URI: ___

Bergman, Lewis and McDonald Expires 10 August 2003 [Page 42]

```
_ _
                           '1.0'
                     _ _
                             IPP/1.0 conforming Printer
                     _ _
                            '1.1'
                     _ _
                             IPP/1.1 conforming Printer
                     -- Conformance: An IPP Printer should list
                     _ _
                           all IPP versions it supports (all listed
                     ___
                           in each IPP Channel entry). An IPP
                     _ _
                           Client should select the highest
                     _ _
                           numbered version the IPP Client supports
                     ___
                           for use in all IPP Requests (for optimum
                     _ _
                           interworking).
                     -- See: [RFC2911].
                 chSMTP(45)
                     -- Print Job submission via Simple Mail
                     -- Transfer Protocol (SMTP) - see [RFC2821]
                     _ _
                     -- prtChannelInformation entry:
                     _ _
                        Keyword:
                     _ _
                                      Mailto
                     -- Syntax:
-- Status:
                                      Name
                                      Mandatory
                     -- Multiplicity: Single
                     -- Default: not applicable
                     -- Description: The SMTP URL of the printer.
}
-- Interpreter Group textual conventions
___
PrtInterpreterLangFamilyTC ::= TEXTUAL-CONVENTION
   -- This TC was extracted from prtInterpreterLangFamily in RFC 1759.
   STATUS
            current
   DESCRIPTION
       "This enumeration indicates the type of interpreter that is
       receiving jobs."
    SYNTAX
            INTEGER {
       other(1),
                           -- Not in RFC 1759
       unknown(2),
       langPCL(3),
                            -- PCL. Starting with PCL version 5,
                            -- HP-GL/2 is included as part of the
                            -- PCL language.
                            -- PCL and HP-GL/2 are registered
                            -- trademarks of Hewlett-Packard
                            -- Company.
Bergman, Lewis and McDonald Expires 10 August 2003 [Page 43]
```

INTERNET I	DRAFT
------------	-------

langHPGL(4),	Hewlett-Packard Graphics Language.
	HP-GL is a registered trademark of
	Hewlett-Packard Company.
langPJL(5),	Peripheral Job Language. Appears in
	the data stream between data intended
	for a page description language.
	Hewlett-Packard Co.
langPS(6),	PostScript (tm) Language
<u> </u>	Postscript - a trademark of Adobe
	Systems Incorporated which may be
	registered in certain jurisdictions
langIPDS(7),	Intelligent Printer Data Stream
	Bi-directional print data stream for
	documents consisting of data objects
	(text, image, graphics, bar codes),
	resources (fonts, overlays) and page,
	form and finishing instructions.
	Facilitates system level device
	control, document tracking and error
	recovery throughout the print
	process.
	IBM Corporation.
langPPDS(8),	IBM Personal Printer Data Stream.
	Originally called IBM ASCII, the name
	was changed to PPDS when the Laser
	Printer was introduced in 1989.
	Lexmark International, Inc.
<pre>langEscapeP(9),</pre>	Epson Corp.
langEpson(10),	
langDDIF(11),	Digital Document Interchange Format
	Digital Equipment Corp., Maynard MA
langInterpress(12),	
	Xerox Corp.
langISO6429(13),	ISO 6429. Control functions for
	Coded Character Sets (has ASCII
	control characters, plus additional
	controls for
	character imaging devices.)
langLineData(14),	line-data: Lines of data as
	separate ASCII or EBCDIC records
	and containing no control functions
	(no CR, LF, HT, FF, etc.)
	For use with traditional line
	printers. May use CR and/or LF to
	delimit lines, instead of records.

Bergman, Lewis and McDonald Expires 10 August 2003 [Page 44]

	See ISO 10175 Document Printing
	Application (DPA) [ISO10175].
langMODCA(15),	Mixed Object Document Content
	Architecture
	Definitions that allow the
	composition, interchange, and
	presentation of final form
	documents as a collection of data
	objects (text, image, graphics, bar
	codes), resources (fonts, overlays)
	and page, form and finishing
	instructions.
	IBM Corporation.
langREGIS(16),	Remote Graphics Instruction Set,
	Digital Equipment Corp., Maynard MA
langSCS(17),	SNA Character String
	Bi-directional print data stream for
	SNA LU-1 mode of communication.
	IBM
langSPDL(18),	ISO 10180 Standard Page Description
	Language
	ISO Standard
langTEK4014(19),	Tektronix Corp.
langPDS(20),	
langIGP(21),	Printronix Corp.
langCodeV(22),	Magnum Code-V, Image and printer
	control language used to control
	impact/dot-matrix printers.
	QMS, Inc., Mobile AL
langDSCDSE(23),	DSC-DSE: Data Stream Compatible and
5	Emulation Bi-directional print data
	stream for non-SNA (DSC) and SNA LU-3
	3270 controller (DSE) communications
	IBM
langWPS(24),	Windows Printing System, Resource
10119/110(11)/	based command/data stream used by
	Microsoft At Work Peripherals.
	Developed by the Microsoft
	Corporation.
langt NO2 (25)	-
langLN03(25),	Early DEC-PPL3, Digital Equipment
	Corp.
langCCITT(26),	
langQUIC(27),	QUIC (Quality Information Code), Page
	Description Language for laser
	printers. Included graphics, printer

Bergman, Lewis and McDonald Expires 10 August 2003 [Page 45]

	control capability and emulation of other well-known printer. QMS, Inc.
langCPAP(28),	Common Printer Access Protocol Digital Equipment Corp.
<pre>langDecPPL(29),</pre>	Digital ANSI-Compliant Printing Protocol (DEC-PPL) Digital Equipment Corp.
<pre>langSimpleText(30),</pre>	simula tout, shows show and of data
	simple-text: character coded data, including NUL, CR , LF, HT, and FF control characters. See ISO 10175 Document Printing Application (DPA) [ISO10175].
langNPAP(31),	Network Printer Alliance Protocol (NPAP). This protocol has been superseded by the IEEE 1284.1 TIPSI Std (ref. LangTIPSI(49)).
langDOC(32),	Document Option Commands, Appears in the data stream between data intended for a page description. QMS, Inc.
<pre>langimPress(33),</pre>	 QMS, Inc. imPRESS, Page description language originally developed for the ImageServer product line. A binary language providing representations of text, simple graphics, and some large forms (simple bit-map and CCITT group 3/4 encoded).The language was intended to be sent over an 8-bit channel and supported early document preparation languages (e.g., TeX and TROFF). QMS, Inc.
<pre>langPinwriter(34),</pre>	 24 wire dot matrix printer for USA, Europe, and Asia except Japan. More widely used in Germany, and some Asian countries than in US. NEC
<pre>langNPDL(35),</pre>	Page printer for Japanese market. NEC

Bergman, Lewis and McDonald Expires 10 August 2003 [Page 46]

INTERNET DRAFT	Printer MIB V2 10 February 2003
<pre>langNEC201PL(36),</pre>	Sorial printor language used in
TalightCZUIPL(30),	Serial printer language used in the Japanese market. NEC
langAutomatic(37),	
	Automatic PDL sensing. Automatic
	 sensing of the interpreter language family by the printer
	examining the document content.
	Which actual interpreter language
	families are sensed depends on
	the printer implementation.
langPages(38),	Page printer Advanced Graphic
	Escape Set
langLIPS(39),	IBM Japan LBP Image Processing System
langTIFF(40),	Tagged Image File Format (Aldus)
langDiagnostic(41)	
	A hex dump of the input to the
	interpreter
<pre>langPSPrinter(42),</pre>	
	The PostScript Language used for
	control (with any PDLs) Adobe Systems Incorporated
langCaPSL(43),	Canon Print Systems Language
langEXCL(44),	Extended Command Language
	Talaris Systems Inc.
langLCDS(45),	Line Conditioned Data Stream
	Xerox Corporation
<pre>langXES(46),</pre>	Xerox Escape Sequences
	Xerox Corporation Not in RFC 1759
<pre>langPCLXL(47),</pre>	Not IN RFC 1759 Printer Control Language. Extended
	language features for printing, and
	printer control.
	Hewlett-Packard Co.
langART(48),	Not in RFC 1759
	Advanced Rendering Tools (ART).
	Page Description language originally developed for the Laser
	Press printers.
	Technical reference manual: "ART IV
	Reference Manual", No F33M.
	Fuji Xerox Co., Ltd.
<pre>langTIPSI(49),</pre>	Not in RFC 1759
	Transport Independent Printer

Bergman, Lewis and McDonald Expires 10 August 2003 [Page 47]

	System Interface (ref. IEEE Std.
	1284.1)
langPrescribe(50),	Not in RFC 1759
	Page description and printer
	control language. It can be
	described with ordinary ASCII
	Technical reference manual:
	"PRESCRIBE II Programming Manual"
	Not in RFC 1759
	A simple-text character stream which
	supports the control codes LF, VT,
	FF, and plus Centronics or
	Dataproducts Vertical Format Unit
	(VFU) language is commonly used on
	many older model line and matrix
	printers.
	Not in RFC 1759
_	Imaging Device Protocol
	Apple Computer.
langXJCL(53),	Not in RFC 1759
-	Xerox Job Control Language (JCL).
	A Job Control language originally
	developed for the LaserPress printers
	and is capable of switching PDLs.
	Technical reference manual:
	"ART IV Reference Manual", No F33M.
	Fuji Xerox Co., Ltd.
	Not in RFC 1759
	Adobe Portable Document Format
	Adobe Systems, Inc.
langRPDL(55),	Not in RFC 1759
	Ricoh Page Description Language for
	printers.
	Technical manual "RPDL command
	reference" No.307029
	RICOH, Co. LTD
langIntermecIPL(56),	Not in RFC 1759
	Intermec Printer Language for label
	printers.
	Technical Manual: "IPL Programmers
	Reference Manual"
	Intermec Corporation
), Not in RFC 1759
	An intelligent basic-like programming
	language for label printers.

Bergman, Lewis and McDonald Expires 10 August 2003 [Page 48]

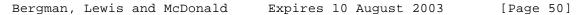
}

_ _

```
-- Reference Manual: "UBI Fingerprint
                             -- 7.1", No. 1-960434-00
                             -- United Barcode Industries
        langUBIDirectProtocol(58), -- Not in RFC 1759
                             -- An intelligent control language for
                             -- label printers.
                            -- Programmers guide: " UBI Direct
                            -- Protocol", No. 1-960419-00
                            -- United Barcode Industries
        langFujitsu(59),
                            -- Not in RFC 1759
                             -- Fujitsu Printer Language
                            -- Reference Manual:
                            -- "FM Printer Sequence" No. 80HP-0770
                            -- FUJITSU LIMITED
        langCGM(60),
                            -- Not in RFC 1759
                            -- Computer Graphics Metafile
                            -- MIME type 'image/cgm'
                            -- Not in RFC 1759
        langJPEG(61),
                            -- Joint Photographic Experts Group
                            -- MIME type 'image/jpeg'
        langCALS1(62),
                            -- Not in RFC 1759
                            -- US DOD CALS1 (see MIL-STD-1840)
                            -- MIME type 'application/cals-1840'
        langCALS2(63),
                            -- Not in RFC 1759
                            -- US DOD CALS2 (see MIL-STD-1840)
                            -- MIME type 'application/cals-1840'
        langNIRS(64),
                            -- Not in RFC 1759
                            -- US DOD NIRS (see MIL-STD-1840)
                            -- MIME type 'application/cals-1840'
        langC4(65)
                            -- Not in RFC 1759
                            -- US DOD C4 (see MIL-STD-1840)
                            -- MIME type 'application/cals-1840'
-- Input/Output Group textual conventions
PrtInputTypeTC ::= TEXTUAL-CONVENTION
    -- This TC was extracted from prtInputType in RFC 1759.
    STATUS
             current
    DESCRIPTION
        "The type of technology (discriminated primarily according to
        feeder mechanism type) employed by a specific component or
       components."
Bergman, Lewis and McDonald Expires 10 August 2003 [Page 49]
```

INTERNET DRAFT

```
SYNTAX
            INTEGER {
                  other(1),
                  unknown(2),
                  sheetFeedAutoRemovableTray(3),
                  sheetFeedAutoNonRemovableTray(4),
                  sheetFeedManual(5),
                  continuousRoll(6),
                  continuousFanFold(7)
                  }
PrtOutputTypeTC ::= TEXTUAL-CONVENTION
    -- This TC was extracted from prtOutputType in RFC 1759.
    STATUS
             current
   DESCRIPTION
        "The Type of technology supported by this output subunit."
             INTEGER {
    SYNTAX
                  other(1),
                  unknown(2),
                  removableBin(3),
                  unRemovableBin(4),
                  continuousRollDevice(5),
                  mailBox(6),
                  continuousFanFold(7)
                  }
-- Marker Group textual conventions
PrtMarkerMarkTechTC ::= TEXTUAL-CONVENTION
    -- This TC was extracted from prtMarkerMarkTech in RFC 1759.
    STATUS
           current
   DESCRIPTION
        "The type of marking technology used for this marking
        subunit."
    SYNTAX INTEGER {
                  other(1),
                  unknown(2),
                  electrophotographicLED(3),
                  electrophotographicLaser(4),
                  electrophotographicOther(5),
                  impactMovingHeadDotMatrix9pin(6),
                  impactMovingHeadDotMatrix24pin(7),
                  impactMovingHeadDotMatrixOther(8),
                  impactMovingHeadFullyFormed(9),
```



```
impactBand(10),
                 impactOther(11),
                 inkjetAqueous(12),
                 inkjetSolid(13),
                 inkjetOther(14),
                 pen(15),
                 thermalTransfer(16),
                 thermalSensitive(17),
                 thermalDiffusion(18),
                 thermalOther(19),
                 electroerosion(20),
                 electrostatic(21),
                 photographicMicrofiche(22),
                 photographicImagesetter(23),
                 photographicOther(24),
                 ionDeposition(25),
                 eBeam(26),
                 typesetter(27)
                  }
PrtMarkerSuppliesTypeTC ::= TEXTUAL-CONVENTION
   -- This TC was extracted from prtMarkerSuppliesType in RFC 1759.
   STATUS
            current
   DESCRIPTION
        "The type of this supply."
    SYNTAX
            INTEGER {
                 other(1),
                 unknown(2),
               -- Values for Printer MIB
                 toner(3),
                 wasteToner(4),
                 ink(5),
                 inkCartridge(6),
                 inkRibbon(7),
                 wasteInk(8),
                 opc(9),
                                      -- photo conductor
                 developer(10),
                 fuserOil(11),
                 solidWax(12),
                 ribbonWax(13),
                 wasteWax(14),
                                      -- Not in RFC 1759
                 fuser(15),
                 coronaWire(16), -- Not in RFC 1759
                 fuserOilWick(17),
                                     -- Not in RFC 1759
                                      -- Not in RFC 1759
                 cleanerUnit(18),
Bergman, Lewis and McDonald Expires 10 August 2003 [Page 51]
```

```
fuserCleaningPad(19), -- Not in RFC 1759
                      transferUnit(20), -- Not in RFC 1759
                      tonerCartridge(21), -- Not in RFC 1759
fuserOiler(22), -- Not in RFC 1759
                    -- End of values for Printer MIB
                    -- Values for Finisher MIB
                                       -- Not in RFC 1759
                      water(23),
                      wasteWater(24), -- Not in RFC 1759
                      glueWaterAdditive(25), -- Not in RFC 1759
                      wastePaper(26), -- Not in RFC 1759
wastePaper(26), -- Not in RFC 1759
bindingSupply(27), -- Not in RFC 1759
bandingSupply(28), -- Not in RFC 1759
stitchingWire(29), -- Not in RFC 1759
shrinkWrap(30), -- Not in RFC 1759
staples(32), -- Not in RFC 1759
                      staples(32),-- Not in RFC 1759inserts(33),-- Not in RFC 1759covers(34)-- Not in RFC 1759
                    -- End of values for Finisher MIB
                       }
_ _
-- Media Path textual conventions
___
PrtMediaPathTypeTC ::= TEXTUAL-CONVENTION
     -- This TC was extracted from prtMediaPathType in RFC 1759.
     STATUS
               current
    DESCRIPTION
          "The type of the media path for this media path."
     SYNTAX
                INTEGER {
                      other(1),
                      unknown(2),
                      longEdgeBindingDuplex(3),
                      shortEdgeBindingDuplex(4),
                      simplex(5)
                       }
_ _
-- Console Group textual conventions
PrtConsoleColorTC ::= TEXTUAL-CONVENTION
     -- This TC was extracted from prtConsoleColor in RFC 1759.
     STATUS current
Bergman, Lewis and McDonald Expires 10 August 2003 [Page 52]
```

```
DESCRIPTION
        "The color of this light."
    SYNTAX INTEGER {
                 other(1),
                 unknown(2),
                 white(3),
                 red(4),
                 green(5),
                 blue(6),
                 cyan(7),
                 magenta(8),
                 yellow(9),
                 orange(10)
                                   -- Not in RFC 1759
                  }
PrtConsoleDisableTC ::= TEXTUAL-CONVENTION
    -- This TC was extracted from prtConsoleDisable in RFC 1759.
   STATUS current
   DESCRIPTION
        "This value indicates whether or not input is accepted from
        the operator console. A value of 'enabled' indicates that
        input is accepted from the console, and a value of 'disabled'
        indicates that input is not accepted from the console. "
    SYNTAX
             INTEGER {
                  enabled(3),
                 disabled(4)
                  }
-- Alert Group textual conventions
PrtAlertTrainingLevelTC ::= TEXTUAL-CONVENTION
   -- This TC was extracted from prtAlertTrainingLevel in RFC 1759.
    STATUS
            current
   DESCRIPTION
        "The level of training required to handle this alert, if
       human intervention is required. The noInterventionRequired
       value should be used if the event does not require any human
       intervention. The training level is an enumeration that is
       determined and assigned by the printer manufacturer based on
       the information or training required to handle this alert.
       The printer will break alerts into these different training
       levels. It is the responsibility of a management application
```

Bergman, Lewis and McDonald Expires 10 August 2003 [Page 53]

in the system to determine how a particular alert is handled and how and to whom that alert is routed. The following are the four training levels of alerts:

- Field Service Alerts that typically require advanced training and technical knowledge of the printer and its subunits. An example of a technical person would be a manufacturer's Field Service representative, or other person formally trained by the manufacturer or similar representative.
- Trained Alerts that require an intermediate or moderate knowledge of the printer and its subunits. A typical example of such an alert is replacing a toner cartridge.
- Untrained Alerts that can be fixed without prior training either because the action to correct the alert is obvious or the printer can help the untrained person fix the problem. A typical example of such an alert is reloading paper trays or emptying output bins on a low end printer.

Management -Alerts that have to do with overall operation of and configuration of the printer. Examples of such management events are configuration change of subunits." SYNTAX INTEGER {

```
other(1),
unknown(2),
untrained(3),
trained(4),
fieldService(5),
management(6),
noInterventionRequired(7) -- Not in RFC 1759
}
```

PrtAlertGroupTC ::= TEXTUAL-CONVENTION

```
-- Values in the range 1 to 29 must not be IANA-assigned without
-- re-publishing Printer MIB.
-- Values of 30 and greater are for use in MIBs that augment
-- the Printer MIB, such as the Finisher MIB.
-- This TC extracted from prtAlertGroup in RFC 1759.
STATUS
         current
DESCRIPTION
    "The type of subunit within the printer model that this alert
    is related. Input, output, and markers are examples of
   printer model groups, i.e., examples of types of subunits.
   Wherever possible, the enumerations match the sub-identifier
    that identifies the relevant table in the Printer MIB.
```

Bergman, Lewis and McDonald Expires 10 August 2003 [Page 54]

```
NOTE: Alert type codes have been added for the Host Resources
       MIB storage table and device table. These additional types
       are for situations in which the printer's storage and device
       objects must generate alerts (and possibly traps for critical
       alerts)."
    SYNTAX
            INTEGER {
                 other(1),
                -- (2) is reserved for conformance information
                -- Values for Host Resources MIB
                  hostResourcesMIBStorageTable(3),
                  hostResourcesMIBDeviceTable(4),
                -- Values for Printer MIB
                  generalPrinter(5),
                  cover(6),
                  localization(7),
                 input(8),
                  output(9),
                  marker(10),
                  markerSupplies(11),
                  markerColorant(12),
                  mediaPath(13),
                  channel(14),
                  interpreter(15),
                  consoleDisplayBuffer(16),
                  consoleLights(17),
                 alert(18),
                                               -- Not in RFC 1759
                -- Values (5) to (29) reserved for Printer MIB
                -- Values for Finisher MIB
                 finDevice(30),
                                              -- Not in RFC 1759
                                              -- Not in RFC 1759
                 finSupply(31),
                 finSupplyMediaInput(32), -- Not in RFC 1759
finAttribute(33)
                                               -- Not in RFC 1759
                 finAttribute(33)
                -- Values (30) to (39) reserved for Finisher MIB
                  }
PrtAlertCodeTC ::= TEXTUAL-CONVENTION
    -- This TC was extracted from prtAlertCode in RFC 1759.
    STATUS
            current
    DESCRIPTION
        "The code that describes the type of alert for this entry in
        the table. Binary change event alerts describe states of the
        subunit while unary change event alerts describe a single
       event. The same alert code can be used for a binary change
        event or a unary change event, depending on implementation.
```

Bergman, Lewis and McDonald Expires 10 August 2003 [Page 55]

Also, the same alert code can be used to indicate a critical or non-critical (warning) alert, depending on implementation. The value of prtAlertSeverityLevel specifies binary vs. unary and critical vs. non-critical for each event for the implementation.

While there are some specific codes for many subunits, the generic codes should be used for most subunit alerts. The network management station can then query the subunit specified by prtAlertGroup to determine further subunit status and other subunit information.

An agent shall not add two entries to the alert table for the same event, one containing a generic event code and the other containing a specific event code; the agent shall add only one entry in the alert table for each event; either generic (preferred) or specific, not both.

Implementation of the unary change event alertRemovalOfBinaryChangeEntry(1801) is optional. When implemented, this alert code shall indicate to network management stations that the trailing edge of a binary change event has occurred and the corresponding alert entry has been removed from the alert table. As with all events, the alertRemovalOfBinaryChangeEntry(1801) alert shall be placed at the end of the alert table. Such an alert table entry shall specify the following information:

prtAlertSeverityLevel	<pre>warningUnaryChangeEvent(4)</pre>
prtAlertTrainingLevel	noInterventionRequired(7)
prtAlertGroup	alert(18)
prtAlertGroupIndex	the index of the row in the
	alert table of the binary
	change event that this event
	has removed.
prtAlertLocation	unknown (-2)
prtAlertCode	alertRemovalOfBinaryChangeEntry(1801)
prtAlertDescription	<description null="" or="" string=""></description>
prtAlertTime	the value of sysUpTime at
	the time of the removal of the
	binary change event from the
	alert table.

Optionally, the agent may generate a trap coincident with

Bergman, Lewis and McDonald Expires 10 August 2003 [Page 56]

```
removing the binary change event and placing the unary change
     event alertRemovalOfBinaryChangeEntry(1801) in the alert
     table. For such a trap, the prtAlertIndex sent with the above
     trap parameters shall be the index of the
     alertRemovalOfBinaryChangeEvent row that was added to the
     prtAlertTable; not the index of the row that was removed from
     the prtAlertTable."
SYNTAX
             INTEGER {
                     other(1),
                           -- an event that is not represented
                           -- by one of the alert codes
                           -- specified below.
                     unknown(2),
                          -- The following generic codes are common to
                           -- multiple groups. The NMS may examine the
                           -- prtAlertGroup object to determine what group
                           -- to query for further information.
                     coverOpen(3),
                     coverClosed(4),
                     interlockOpen(5),
                    interlockClosed(6),
                    configurationChange(7),
                     jam(8),
                     subunitMissing(9),
                                                          -- Not in RFC 1759
                           -- The subunit tray, bin, etc.
                           -- has been removed.
                     subunitLifeAlmostOver(10), -- Not in RFC 1759
                    subunitLifeAlmostOver(10), -- Not in RFC 1759
subunitLifeOver(11), -- Not in RFC 1759
subunitAlmostEmpty(12), -- Not in RFC 1759
subunitEmpty(13), -- Not in RFC 1759
subunitAlmostFull(14), -- Not in RFC 1759
subunitFull(15), -- Not in RFC 1759
subunitNearLimit(16), -- Not in RFC 1759
subunitAtLimit(17), -- Not in RFC 1759
subunitOpened(18), -- Not in RFC 1759
subunitClosed(19), -- Not in RFC 1759
subunitTurnedOn(20), -- Not in RFC 1759
subunitOffline(22), -- Not in RFC 1759
subunitPowerSaver(23), -- Not in RFC 1759
                    subunitPowerSaver(23), -- Not in RFC 1759
subunitWarmingUp(24), -- Not in RFC 1759
                    subunitAdded(25),-- Not in RFC 1759subunitRemoved(26),-- Not in RFC 1759subunitResourceAdded(27),-- Not in RFC 1759
                                                              -- Not in RFC 1759
                    subunitAdded(25),
                     subunitResourceRemoved(28), -- Not in RFC 1759
```

Bergman, Lewis and McDonald Expires 10 August 2003 [Page 57]

```
subunitRecoverableFailure(29),
                              -- Not in RFC 1759
 subunitUnrecoverableFailure(30),
                              -- Not in RFC 1759
 subunitRecoverableStorageError(31),
                              -- Not in RFC 1759
 subunitUnrecoverableStorageError(32),
                              -- Not in RFC 1759
 subunitMotorFailure(33), -- Not in RFC 1759
 subunitMemoryExhausted(34), -- Not in RFC 1759
 subunitUnderTemperature(35), -- Not in RFC 1759
 subunitOverTemperature(36), -- Not in RFC 1759
 subunitTimingFailure(37), -- Not in RFC 1759
 subunitThermistorFailure(38), -- Not in RFC 1759
-- General Printer group
 doorOpen(501), -- DEPRECATED
                   -- Use coverOpened(3)
 doorClosed(502), -- DEPRECATED
                   -- Use coverClosed(4)
 powerUp(503),
 powerDown(504),
 printerNMSReset(505), -- Not in RFC 1759
     -- The printer has been reset by some
      -- network management station(NMS)
      -- writing into 'prtGeneralReset'.
 printerManualReset(506), -- Not in RFC 1759
     -- The printer has been reset manually.
 printerReadyToPrint(507), -- Not in RFC 1759
     -- The printer is ready to print. (i.e.,
     -- not warming up, not in power save
     -- state, not adjusting print quality,
     -- etc.).
-- Input Group
 inputMediaTrayMissing(801),
 inputMediaSizeChange(802),
 inputMediaWeightChange(803),
 inputMediaTypeChange(804),
 inputMediaColorChange(805),
 inputMediaFormPartsChange(806),
  inputMediaSupplyLow(807),
  inputMediaSupplyEmpty(808),
 inputMediaChangeRequest(809), -- Not in RFC 1759
     -- An interpreter has detected that a
```

Bergman, Lewis and McDonald Expires 10 August 2003 [Page 58]

-- different medium is need in this input -- tray subunit. The prtAlertDescription may -- be used to convey a human readable -- description of the medium required to -- satisfy the request. inputManualInputRequest(810), -- Not in RFC 1759 -- An interpreter has detected that manual -- input is required in this subunit. The -- prtAlertDescription may be used to convey -- a human readable description of the medium -- required to satisfy the request. inputTrayPositionFailure(811), -- Not in RFC 1759 -- The input tray failed to position correctly. inputTrayElevationFailure(812), -- Not in RFC 1759 inputCannotFeedSizeSelected(813), -- Not in RFC 1759 -- Output Group outputMediaTrayMissing(901), outputMediaTrayAlmostFull(902), outputMediaTrayFull(903), outputMailboxSelectFailure(904), -- Not in RFC 1759 -- Marker group markerFuserUnderTemperature(1001), markerFuserOverTemperature(1002), markerFuserTimingFailure(1003), -- Not in RFC 1759 markerFuserThermistorFailure(1004), -- Not in RFC 1759 markerAdjustingPrintQuality(1005), -- Not in RFC 1759 -- Marker Supplies group markerTonerEmpty(1101), markerInkEmpty(1102), markerPrintRibbonEmpty(1103), markerTonerAlmostEmpty(1104), markerInkAlmostEmpty(1105), markerPrintRibbonAlmostEmpty(1106), markerWasteTonerReceptacleAlmostFull(1107), markerWasteInkReceptacleAlmostFull(1108), markerWasteTonerReceptacleFull(1109), markerWasteInkReceptacleFull(1110), markerOpcLifeAlmostOver(1111), markerOpcLifeOver(1112),

Bergman, Lewis and McDonald Expires 10 August 2003 [Page 59]

```
markerDeveloperAlmostEmpty(1113),
                 markerDeveloperEmpty(1114),
                  markerTonerCartridgeMissing(1115),
                                        -- Not in RFC 1759
                -- Media Path Device Group
                  mediaPathMediaTrayMissing(1301),
                  mediaPathMediaTrayAlmostFull(1302),
                  mediaPathMediaTrayFull(1303),
                  mediaPathCannotDuplexMediaSelected(1304),
                                        -- Not in RFC 1759
                -- Interpreter Group
                  interpreterMemoryIncrease(1501),
                  interpreterMemoryDecrease(1502),
                  interpreterCartridgeAdded(1503),
                  interpreterCartridgeDeleted(1504),
                  interpreterResourceAdded(1505),
                  interpreterResourceDeleted(1506),
                  interpreterResourceUnavailable(1507),
                  interpreterComplexPageEncountered(1509),
                                        -- Not in RFC 1759
                      -- The interpreter has encountered a page
                      -- that is too complex for the resources that
                      -- are available.
                -- Alert Group
                  alertRemovalOfBinaryChangeEntry(1801)
                                        -- Not in RFC 1759
                      -- A binary change event entry has been
                      -- removed from the alert table. This unary
                      -- change alert table entry is added to the
                      -- end of the alert table.
                  }
END
6. The Printer MIB
Printer-MIB DEFINITIONS ::= BEGIN
IMPORTS
   MODULE-IDENTITY, OBJECT-TYPE, Counter32, Integer32, TimeTicks,
       NOTIFICATION-TYPE, OBJECT-IDENTITY, mib-2 FROM SNMPv2-SMI
   TEXTUAL-CONVENTION FROM SNMPv2-TC
   MODULE-COMPLIANCE, OBJECT-GROUP, NOTIFICATION-GROUP FROM
        SNMPv2-CONF
    hrDeviceIndex, hrStorageIndex FROM HOST-RESOURCES-MIB
Bergman, Lewis and McDonald Expires 10 August 2003 [Page 60]
```

InterfaceIndexOrZero FROM IF-MIB PrtCoverStatusTC, PrtGeneralResetTC, PrtChannelTypeTC, PrtInterpreterLangFamilyTC, PrtInputTypeTC, PrtOutputTypeTC, PrtMarkerMarkTechTC, PrtMarkerSuppliesTypeTC, PrtConsoleColorTC, PrtConsoleDisableTC, PrtMediaPathTypeTC, PrtAlertGroupTC, PrtAlertTrainingLevelTC, PrtAlertCodeTC FROM IANA-PRINTER-MIB IANACharset FROM IANA-CHARSET-MIB; printmib MODULE-IDENTITY LAST-UPDATED "200302100000Z" ORGANIZATION "PWG IEEE/ISTO Printer Working Group" CONTACT-INFO "Harry Lewis IBM Phone (303) 924-5337 Email: harryl@us.ibm.com http://www.pwg.org/index.html Send comments to the printmib WG using the Printer MIB Project (PMP) Mailing List: pmp@pwg.org For further information, access the PWG web page under 'Printer MIB': http://www.pwg.org/ Implementers of this specification are encouraged to join the pmp mailing list in order to participate in discussions on any clarifications needed and registration proposals being reviewed in order to achieve consensus." DESCRIPTION "The MIB module for management of printers. Copyright (C) The Internet Society (2003). This version of this MIB module is part of RFC xxxx; see the RFC itself for full legal notices." -- RFC Editor assigns above RFC xxxx. "200302100000Z" REVISION DESCRIPTION "Printer MIB v2. Moved all TCs to be maintained by IANA into the ianaPrinterMIB which is contained in this document. Five new OBJECT-GROUPs: prtAuxilliarySheetGroup, prtInputSwitchingGroup, prtGeneralV2Group, prtAlertTableV2Group, prtChannelV2Group. Nine new objects added to those groups: prtAuxiliarySheetStartupPage, prtAuxiliarySheetBannerPage, prtGeneralPrinterName, prtGeneralSerialNumber,

Bergman, Lewis and McDonald Expires 10 August 2003 [Page 61]

prtAlertCriticalEvents, prtAlertAllEvents, prtInputMediaLoadTimeout, prtInputNextIndex, prtChannelInformation. SYNTAX range changed from (0..65535) to (1..65535) for the index objects prtStorageRefSegNumber and prtDeviceRefSeqNumber. SYNTAX range changed from (0..65535) to (0..2147483647) for the objects prtStorageRefIndex and prtDeviceRefIndex to agree with the Host Resources MIB. Defined a range for the objects with a SYNTAX of Integer32: prtOutputDefaultIndex, prtInputMediaDimFeedDirDeclared, prtInputMediaDimXFeedDirDeclared, prtInputMaxCapacity, prtInputCurrentLevel, prtInputMediaDimFeedDirChosen, prtInputMediaDimXFeedDirChosen, prtInputMediaWeight, prtInputMediaFormParts, prtOutputIndex, prtOutputMaxCapacity, prtOutputRemainingCapacity, prtOutputMaxDimFeedDir, prtOutputMaxDimXFeedDir, prtOutputMinDimFeedDir, prtOutputMinDimXFeedDir, prtMarkerAddressibilityFeedDir, prtMarkerAddressibilityXFeedDir, prtMarkerNorthMargin, prtMarkerSouthMargin, prtMarkerWestMargin, prtMarkerEastMargin, prtMarkerSuppliesMaxCapacity, prtMarkerSuppliesLevel, prtMarkerColorantTonality, prtMediaPathMaxSpeed, prtMediaPathMaxMediaFeedDir, prtMediaPathMaxMediaXFeedDir, prtMediaPathMinMediaFeedDir, prtMediaPathMinMediaXFeedDir, prtChannelIndex, prtChannelCurrentJobCntlLangIndex, prtInterpreterIndex, prtChannelDefaultPageDescLangIndex, prtConsoleOnTime, prtInterpreterFeedAddressibility, prtConsoleOffTime, prtInterpreterXFeedAddressibility, prtAlertIndex, prtAlertGroupIndex, prtAlertLocation. Changed SYNTAX from Integer32 to InterfaceIndexOrZero for prtChannelIfIndex. One new NOTIFICATION-GROUP: prtAlertTrapGroup which contains printerV2Alert. In MODULE-COMPLIANCE prtMIBCompliance, new OBJECT-GROUPs and the NOTIFICATION GROUP, all in GROUP (not MANDATORY-GROUP) clauses. The nine new objects are optional, i.e., this draft is backward compatible with RFC 1759." REVISION "199411250000Z" DESCRIPTION "The original version of this MIB, published as RFC1759." $::= \{ mib-2 \ 43 \}$

Bergman, Lewis and McDonald Expires 10 August 2003 [Page 62]

```
Printer MIB V2 10 February 2003
INTERNET DRAFT
-- Textual conventions for this MIB module
_ _
-- Generic unspecific textual conventions
_ _
PrtMediaUnitTC ::= TEXTUAL-CONVENTION
    -- Replaces MediaUnit in RFC 1759.
    -- Even though it is formally not allowed to change TC names, the WG
    -- decided this name change was necessary to clearly indicate this
    -- TC is from the Printer MIB.
    STATUS
            current
   DESCRIPTION
        "Units of measure for media dimensions."
    SYNTAX
            INTEGER {
                 tenThousandthsOfInches(3), -- .0001
                 micrometers(4)
                 }
MediaUnit ::= TEXTUAL-CONVENTION
   -- Replaced by prtMediaUnitTC.
    STATUS
            deprecated
    DESCRIPTION
       "Units of measure for media dimensions."
    SYNTAX INTEGER {
                 tenThousandthsOfInches(3), -- .0001
                 micrometers(4)
                 }
PrtCapacityUnitTC ::= TEXTUAL-CONVENTION
    -- Replaces CapacityUnit in RFC 1759.
    -- Even though it is formally not allowed to change TC names, the WG
    -- decided this name change was necessary due to the added values
    -- and to clearly indicate this TC is from the Printer MIB.
    STATUS
            current
    DESCRIPTION
        "Units of measure for media capacity."
    SYNTAX INTEGER {
                 other(1),
                                             -- New, not in RFC 1759
                 unknown(2),
                                             -- New, not in RFC 1759
                 tenThousandthsOfInches(3), -- .0001
                 micrometers(4),
                 sheets(8),
                 feet(16),
                 meters(17),
```

Bergman, Lewis and McDonald Expires 10 August 2003 [Page 63]

```
INTERNET DRAFT
                Printer MIB V2 10 February 2003
               -- Values for Finisher MIB
                 items(18),
                                           -- New, not in RFC 1759
                                           -- New, not in RFC 1759
                 percent(19)
                 }
CapacityUnit ::= TEXTUAL-CONVENTION
   -- Replaced by prtCapacityUnitTC.
   STATUS
            deprecated
   DESCRIPTION
       "Units of measure for media capacity."
             INTEGER {
   SYNTAX
                 tenThousandthsOfInches(3), -- .0001
                 micrometers(4),
                 sheets(8),
                 feet(16),
                 meters(17)
                 }
PrtPrintOrientationTC ::= TEXTUAL-CONVENTION
   STATUS
            current
   DESCRIPTION
       "A generic representation for printing orientation on a
        'page'."
   SYNTAX
             INTEGER {
                 other(1),
                 portrait(3),
                 landscape(4)
                 }
PrtSubUnitStatusTC ::= TEXTUAL-CONVENTION
    -- Replaces SubUnitStatus in RFC
   -- 1759. Even though it is formally not allowed to change TC names,
   -- the WG decided this name change was necessary to indicate this TC
   -- is from the Printer MIB.
   STATUS
            current
   DESCRIPTION
        "Status of a printer sub-unit.
       The SubUnitStatus is an integer that is the sum of 5 distinct
       values, Availability, Non-Critical, Critical, On-line, and
       Transitioning. These values are:
       Availability
                                              Value
Bergman, Lewis and McDonald Expires 10 August 2003 [Page 64]
```

	Available and Idle	0		0000'b	
	Available and Standby	2		0010'b	
	Available and Active	4		0100'b	
	Available and Busy	6		0110'b	
	Unavailable and OnRequest	1		0001'b	
	Unavailable because Broken	3		0011'b	
	Unknown	5		0101'b	
ſ	Non-Critical No Non-Critical Alerts	0		0000'b	
		0			
	Non-Critical Alerts	8		1000'b	
C	Critical				
	No Critical Alerts	0		0000'b	
	Critical Alerts	16	1	d'0000 d'0000	
	CITCICAL ATELLS	ΤO	T	d 0000	
C	Dn-Line				
	State is On-Line	0		0000'b	
	State is Off-Line	32	10	d'0000 d'0000	
	State is off-line	22	ΤŪ	d 0000	
1	Fransitioning				
	At intended state	0		0000'b	
	Transitioning to intended state		100	0000'b"	
SYNTA	AX INTEGER (0126)				
SubIInitSt	atus ::= TEXTUAL-CONVENTION				
	placed by prtSubUnitStatusTC.				
STATU					
DESCH	RIPTION				
	'Status of a printer sub-unit.				
1	The SubUnitStatus is an integer that	is the	sum	of 5 distine	сt
7	values, Availability, Non-Critical, (Critica	l, Or	n-line, and	
1	Fransitioning. These values are:				
1	Availability	Valu	е		
	Available and Idle	0		0000'b	
	Available and Standby	2		0010'b	
	Available and Active	4		0100'b	
	Available and Busy	6		0110'b	
	-				

Bergman, Lewis and McDonald Expires 10 August 2003 [Page 65]

INTERNET DRA	AFT	Printer	MIB V2		10) Februa:	ry 2003
	Unavailable and Unavailable beca Unknown			1 3 5		0001'b 0011'b 0101'b	
Non	-Critical No Non-Critical Non-Critical Ale			0 8		0000'b 1000'b	
Cri	tical						
	No Critical Alex Critical Alerts	rts		0 16	1	0000'b 0000'b	
On-1	Line						
	State is On-Line State is Off-Lin			0 32	10	d'0000 d'0000	
Tra	nsitioning						
	At intended stat Transitioning to		ed state	0 64		0000'b 0000'b"	
SYNTAX	INTEGER (012	26)					
STATUS DESCRIP	esence and config	guration	of a devic	ce or	featı	ıre."	
This STATUS DESCRIP' "An 'cha	dDescriptionStrin TC did not appea current FION object MUST use arset' is contro GeneralCurrentLoc OCTET STRING	ar in RFC this tex lled by t calizatio	c 1759. ktual conve che value c on."	ention		n its	

Bergman, Lewis and McDonald Expires 10 August 2003 [Page 66]

```
INTERNET DRAFT
                Printer MIB V2 10 February 2003
PrtConsoleDescriptionStringTC ::= TEXTUAL-CONVENTION
    -- This TC did not appear in RFC 1759.
   STATUS
           current
   DESCRIPTION
        "An object MUST use this textual convention when its
        'charset' is controlled by the value of
       prtConsoleLocalization."
    SYNTAX OCTET STRING (SIZE(0..255))
CodedCharSet ::= TEXTUAL-CONVENTION
   -- Replaced by IANACharset textual convention in IANA Charset MIB.
   STATUS
             deprecated
   DESCRIPTION
      "The original description clause from RFC 1759 [RFC1759] was
      technically inaccurate and therefore has been deleted."
            INTEGER {
  SYNTAX
    other(1)
                           -- used if the designated coded
                           -- character set is not currently in
                           -- the enumeration
}
-- Channel Group textual-conventions
PrtChannelStateTC ::= TEXTUAL-CONVENTION
   -- This TC was extracted from prtChannelState in RFC 1759.
   STATUS
            current
   DESCRIPTION
       "The state of this print job delivery channel. The value
       determines whether print data is allowed through this channel."
   SYNTAX INTEGER {
                 other(1),
                 printDataAccepted(3),
                 noDataAccepted(4)
                 }
-- Input/Output Group Textual Conventions
_ _
PrtOutputStackingOrderTC ::= TEXTUAL-CONVENTION
    -- This TC was extracted from prtOutputStackingOrder in RFC 1759.
   STATUS current
   DESCRIPTION
Bergman, Lewis and McDonald Expires 10 August 2003 [Page 67]
```

```
"The current state of the stacking order for the associated
       output sub-unit. 'firstToLast' means that as pages are output,
       the front of the next page is placed against the back of the
       previous page. 'lastToFirst' means that as pages are output,
        the back of the next page is placed against the front of the
       previous page."
    SYNTAX INTEGER {
                 unknown(2),
                 firstToLast(3),
                 lastToFirst(4)
                  }
PrtOutputPageDeliveryOrientationTC ::= TEXTUAL-CONVENTION
    -- This TC was extracted from prtOutputPageDeliveryOrientation
    -- in RFC 1759.
   STATUS
            current
   DESCRIPTION
        "The reading surface that will be 'up' when pages are delivered
        to the associated output sub-unit. Values are Face-Up and Face
       Down (Note: interpretation of these values is, in general,
        context-dependent based on locale; presentation of these values
       to an end-user should be normalized to the expectations of the
       user."
    SYNTAX
             INTEGER {
                  faceUp(3),
                  faceDown(4)
                  }
-- Marker Group Textual Conventions
PrtMarkerCounterUnitTC ::= TEXTUAL-CONVENTION
    -- This TC was extracted from prtMarkerCounterUnit in RFC 1759.
            current
    STATUS
    DESCRIPTION
        "The unit that will be used by the printer when reporting
       counter values for this marking sub-unit. The
       time units of measure are provided for a device like a
       strip recorder that does not or cannot track the physical
       dimensions of the media and does not use characters,
       lines or sheets."
    SYNTAX
            INTEGER {
                  tenThousandthsOfInches(3), -- .0001
```

Printer MIB V2 10 February 2003

INTERNET DRAFT

Bergman, Lewis and McDonald Expires 10 August 2003 [Page 68]

```
micrometers(4),
                 characters(5),
                 lines(6),
                 impressions(7),
                 sheets(8),
                 dotRow(9),
                 hours(11),
                 feet(16),
                 meters(17)
                  }
PrtMarkerSuppliesSupplyUnitTC ::= TEXTUAL-CONVENTION
    -- This TC was extracted from prtMarkerSuppliesSupplyUnit
    -- in RFC 1759.
   STATUS
           current
    DESCRIPTION
        "Unit of this marker supply container/receptacle."
    SYNTAX INTEGER {
                 other(1),
                                              -- New, not in RFC 1759
                 unknown(2),
                                             -- New, not in RFC 1759
                 tenThousandthsOfInches(3), -- .0001
                 micrometers(4),
                                            -- New, not in RFC 1759
                 impressions(7),
                 sheets(8),
                                            -- New, not in RFC 1759
                                             -- New, not in RFC 1759
                 hours(11),
                 thousandthsOfOunces(12),
                 tenthsOfGrams(13),
                 hundrethsOfFluidOunces(14),
                 tenthsOfMilliliters(15),
                 feet(16),
                                             -- New, not in RFC 1759
                                             -- New, not in RFC 1759
                 meters(17),
                -- Values for Finisher MIB
                 items(18), -- e.g. #staples. New, not in RFC 1759
                 percent(19)
                                             -- New, not in RFC 1759
                  }
PrtMarkerSuppliesClassTC ::= TEXTUAL-CONVENTION
   -- This TC was extracted from prtMarkerSuppliesClass in RFC 1759.
    STATUS
             current
    DESCRIPTION
        "Indicates whether this supply entity represents a supply
       that is consumed or a receptacle that is filled."
    SYNTAX
            INTEGER {
                 other(1),
                  supplyThatIsConsumed(3),
```

Bergman, Lewis and McDonald Expires 10 August 2003 [Page 69]

```
INTERNET DRAFT
                 Printer MIB V2 10 February 2003
                 receptacleThatIsFilled(4)
                 }
PrtMarkerColorantRoleTC ::= TEXTUAL-CONVENTION
    -- This TC was extracted from prtMarkerColorantRole in RFC 1759.
   STATUS
            current
   DESCRIPTION
       "The role played by this colorant."
   SYNTAX
            INTEGER { -- Colorant Role
                 other(1),
                 process(3),
                 spot(4)
                 }
PrtMarkerAddressabilityUnitTC ::= TEXTUAL-CONVENTION
   -- This TC was extracted from prtMarkerAddressabilityUnit
   -- in RFC 1759.
   STATUS current
   DESCRIPTION
       "The unit of measure of distances, as applied to the marker's
       resolution."
   SYNTAX
            INTEGER {
                 tenThousandthsOfInches(3), -- .0001
                 micrometers(4)
                 }
-- Media Path Textual Conventions
_ _
PrtMediaPathMaxSpeedPrintUnitTC ::= TEXTUAL-CONVENTION
   -- This TC was extracted from prtMediaPathMaxSpeedPrintUnit
   -- in RFC 1759.
            current
   STATUS
   DESCRIPTION
       "The unit of measure used in specifying the speed of all
       media paths in the printer."
   SYNTAX INTEGER {
                 tenThousandthsOfInchesPerHour(3), -- .0001/hour
                 micrometersPerHour(4),
                 charactersPerHour(5),
                 linesPerHour(6),
                 impressionsPerHour(7),
                 sheetsPerHour(8),
                 dotRowPerHour(9),
```

Bergman, Lewis and McDonald Expires 10 August 2003 [Page 70]

```
INTERNET DRAFT
                 Printer MIB V2 10 February 2003
                 feetPerHour(16),
                 metersPerHour(17)
                }
-- Interpreter Group Textual Conventions
PrtInterpreterTwoWayTC ::= TEXTUAL-CONVENTION
   -- This TC was extracted from prtInterpreterTwoWay in RFC 1759.
   STATUS
            current
   DESCRIPTION
       "Indicates whether or not this interpreter returns information
       back to the host."
   SYNTAX
            INTEGER {
                 yes(3),
                 no(4)
                 }
_ _
-- Alert Group Textual Conventions
_ _
PrtAlertSeverityLevelTC ::= TEXTUAL-CONVENTION
    -- This TC was extracted from prtAlertSeverityLevel in RFC 1759.
   STATUS
             current
   DESCRIPTION
       "The level of severity of this alert table entry. The printer
       determines the severity level assigned to each entry in the
       table. A critical alert is binary by nature and definition. A
       warning is defined to be a non-critical alert. The original and
       most common warning is unary. The binary warning was added later
       and given a more distinguished name."
   SYNTAX INTEGER {
                 other(1),
                 critical(3),
                 warning(4),
                 warningBinaryChangeEvent(5) -- New, not in RFC 1759
-- The General Printer Group
_ _
-- The general printer sub-unit is responsible for the overall
-- control and status of the printer. There is exactly one
-- general printer sub-unit in a printer.
Bergman, Lewis and McDonald Expires 10 August 2003 [Page 71]
```

INTERNET DRAFT

prtGeneral OBJECT IDENTIFIER ::= { printmib 5 } prtGeneralTable OBJECT-TYPE SYNTAX SEQUENCE OF PrtGeneralEntry MAX-ACCESS not-accessible STATUS current DESCRIPTION "A table of general information per printer. Objects in this table are defined in various places in the MIB, nearby the groups to which they apply. They are all defined here to minimize the number of tables that would otherwise need to exist." ::= { prtGeneral 1 } prtGeneralEntry OBJECT-TYPE SYNTAX PrtGeneralEntry MAX-ACCESS not-accessible STATUS current DESCRIPTION "An entry exists in this table for each device entry in the host resources MIB device table with a device type of 'printer'. NOTE: The above description has been modified from RFC 1759 for clarification." INDEX { hrDeviceIndex } ::= { prtGeneralTable 1 } PrtGeneralEntry ::= SEQUENCE { -- Note that not all of the objects in this sequence are in -- the general printer group. The group to which an -- object belongs is tagged with a label "General", "Input" -- "Output", etc. after each entry in the following sequence. _ _ prtGeneralConfigChanges Counter32, -- General prtGeneralCurrentLocalization Integer32, -- General prtGeneralReset PrtGeneralResetTC, -- General prtGeneralCurrentOperator OCTET STRING, -- Responsible Party prtGeneralServicePerson OCTET STRING, -- Responsible Party Integer32, -- Input prtInputDefaultIndex Bergman, Lewis and McDonald Expires 10 August 2003 [Page 72]

```
prtOutputDefaultIndex
                               Integer32, -- Output
                              Integer32, -- Marker
prtMarkerDefaultIndex
prtMediaPathDefaultIndex
                              Integer32, -- Media Path
prtConsoleLocalization
                              Integer32, -- Console
prtConsoleNumberOfDisplayLines Integer32, -- Console
prtConsoleNumberOfDisplayChars Integer32, -- Console
prtConsoleDisable
                               PrtConsoleDisableTC,
                                          -- Console,
prtAuxiliarySheetStartupPage
                               PresentOnOff,
                                          -- AuxiliarySheet
prtAuxiliarySheetBannerPage
                               PresentOnOff,
                                          -- AuxiliarySheet
prtGeneralPrinterName
                               OCTET STRING,
                                          -- General V2
prtGeneralSerialNumber
                               OCTET STRING,
                                          -- General V2
                               Counter32, -- Alert V2
prtAlertCriticalEvents
                               Counter32 -- Alert V2
prtAlertAllEvents
}
```

```
prtGeneralConfigChanges OBJECT-TYPE
```

SYNTAX Counter32 MAX-ACCESS read-only STATUS current DESCRIPTION

> "Counts configuration changes within the printer. A configuration change is defined to be an action that results in a change to any MIB object other than those that reflect status or level, or those that act as counters or gauges. In addition, any action that results in a row being added or deleted from any table in the Printer MIB is considered a configuration change. Such changes will often affect the capability of the printer to service certain types of print jobs. Management applications may cache infrequently changed configuration information about sub units within the printer. This object should be incremented whenever the agent wishes to notify management applications that any cached configuration information for this device is to be considered 'stale'. At this point, the management application should flush any configuration information cached about this device and fetch new configuration information.

The following are examples of actions that would cause the prtGeneralConfigChanges object to be incremented:

Bergman, Lewis and McDonald Expires 10 August 2003 [Page 73]

```
- Adding an output bin
        - Changing the media in a sensing input tray
       - Changing the value of prtInputMediaType
       Note that the prtGeneralConfigChanges counter would not be
        incremented when an input tray is temporarily removed to load
       additional paper or when the level of an input device changes.
       NOTE: The above description has been modified from RFC 1759
       for clarification."
    ::= { prtGeneralEntry 1 }
prtGeneralCurrentLocalization OBJECT-TYPE
    SYNTAX Integer32 (1..65535)
   MAX-ACCESS read-write
    STATUS
           current
   DESCRIPTION
        "The value of the prtLocalizationIndex corresponding to the
       current language, country, and character set to be used for
       localized string values that are identified as being dependent
        on the value of this object. Note that this object does not
       apply to localized strings in the prtConsole group or to any
       object that is not explicitly identified as being localized
       according to prtGeneralCurrentLocalization. When an object's
        'charset' is controlled by the value of
       prtGeneralCurrentLocalization, it MUST specify
       PrtLocalizedDescriptionStringTC as its syntax.
       NOTE: The above description has been modified from RFC 1759
       for clarification."
   ::= { prtGeneralEntry 2 }
prtGeneralReset OBJECT-TYPE
    -- NOTE: In RFC 1759, the enumeration values were implicitly defined
    -- by this object.
    SYNTAX
             PrtGeneralResetTC
   MAX-ACCESS read-write
    STATUS
              current
    DESCRIPTION
        "Setting this value to 'powerCycleReset', 'resetToNVRAM', or
        'resetToFactoryDefaults' will result in the resetting of the
       printer. When read, this object will always have the value
        'notResetting(3)', and a SET of the value 'notResetting' shall
       have no effect on the printer. Some of the defined values are
```

Bergman, Lewis and McDonald Expires 10 August 2003 [Page 74]

```
optional. However, every implementation must support at least
        the values 'notResetting' and 'resetToNVRAM'."
    ::= { prtGeneralEntry 3 }
-- The Responsible Party group
prtGeneralCurrentOperator OBJECT-TYPE
    SYNTAX OCTET STRING (SIZE(0..127))
    MAX-ACCESS read-write
    STATUS
           current
    DESCRIPTION
        "The name of the person who is responsible for operating
        this printer. It is suggested that this string include
        information that would enable other humans to reach the
        operator, such as a phone number. As a convention to
        facilitate automatic notification of the operator by the
        agent or network management station, the phone number,
        fax number or email address should be indicated by the
        URL schemes 'tel:', 'fax:' and 'mailto:', respectively.
        If either the phone, fax, or email information is not
        available, then a line should not be included for this
        information.
        NOTE: For interoperability purposes, it is advisable to
        use email addresses formatted according to [RFC2822]
        requirements.
        NOTE: The above description has been modified from RFC 1759
        for clarification."
    ::= { prtGeneralEntry 4 }
```

Printer MIB V2 10 February 2003

INTERNET DRAFT

```
prtGeneralServicePerson OBJECT-TYPE
SYNTAX OCTET STRING (SIZE(0..127))
MAX-ACCESS read-write
STATUS current
DESCRIPTION
  "The name of the person responsible for servicing this
  printer. It is suggested that this string include
  information that would enable other humans to reach the
  service person, such as a phone number. As a convention
  to facilitate automatic notification of the operator by
  the agent or network management station, the phone
  number, fax number or email address should be indicated
  by the URL schemes 'tel:', 'fax:' and 'mailto:',
  respectively. If either the phone, fax, or email
```

Bergman, Lewis and McDonald Expires 10 August 2003 [Page 75]

```
information is not available, then a line should not
       be included for this information.
       NOTE: For interoperability purposes, it is advisable to use
        email addresses formatted per [RFC2822] requirements.
       NOTE: The above description has been modified from RFC 1759
       for clarification."
    ::= { prtGeneralEntry 5 }
-- Default indexes section
-- The following four objects are used to specify the indexes of
-- certain subunits used as defaults during the printing process.
prtInputDefaultIndex OBJECT-TYPE
   SYNTAX Integer32 (1..65535)
   MAX-ACCESS read-write
              current
    STATUS
   DESCRIPTION
        "The value of prtInputIndex corresponding to the default input
       sub-unit: that is, this object selects the default source of
        input media."
::= { prtGeneralEntry 6 }
prtOutputDefaultIndex OBJECT-TYPE
    -- A range has been added to the SYNTAX clause that was not in
    -- RFC 1759. Although this violates SNMP compatibility rules,
    -- it provides a more reasonable guide for SNMP managers.
    SYNTAX Integer32 (1..65535)
   MAX-ACCESS read-write
    STATUS
              current
   DESCRIPTION
        "The value of prtOutputIndex corresponding to the default
       output sub-unit; that is, this object selects the default
       output destination."
::= { prtGeneralEntry 7 }
prtMarkerDefaultIndex OBJECT-TYPE
    SYNTAX Integer32 (1..65535)
   MAX-ACCESS read-write
   STATUS current
   DESCRIPTION
        "The value of prtMarkerIndex corresponding to the
Bergman, Lewis and McDonald Expires 10 August 2003 [Page 76]
```

```
INTERNET DRAFT
                 Printer MIB V2 10 February 2003
       default marker sub-unit; that is, this object selects the
       default marker."
    ::= { prtGeneralEntry 8 }
prtMediaPathDefaultIndex OBJECT-TYPE
    SYNTAX Integer32 (1..65535)
   MAX-ACCESS read-write
   STATUS current
   DESCRIPTION
        "The value of prtMediaPathIndex corresponding to
       the default media path; that is, the selection of the
       default media path."
    ::= { prtGeneralEntry 9 }
-- Console general section
-- The following four objects describe overall parameters of the
-- printer console subsystem.
prtConsoleLocalization OBJECT-TYPE
   SYNTAX Integer32 (1..65535)
   MAX-ACCESS read-write
    STATUS
           current
   DESCRIPTION
        "The value of the prtLocalizationIndex corresponding to
       the language, country, and character set to be used for the
       console. This localization applies both to the actual display
       on the console as well as the encoding of these console objects
       in management operations. When an object's 'charset' is
       controlled by the value of prtConsoleLocalization, it MUST
       specify PrtConsoleDescriptionStringTC as its syntax.
       NOTE: The above description has been modified from RFC 1759
       for clarification."
    ::= { prtGeneralEntry 10 }
prtConsoleNumberOfDisplayLines OBJECT-TYPE
    SYNTAX Integer32 (0..65535)
   MAX-ACCESS read-only
    STATUS current
    DESCRIPTION
        "The number of lines on the printer's physical
```

display. This value is 0 if there are no lines on the physical display or if there is no physical display" ::= { prtGeneralEntry 11 }

Bergman, Lewis and McDonald Expires 10 August 2003 [Page 77]

prtConsoleNumberOfDisplayChars OBJECT-TYPE SYNTAX Integer32 (0..65535) MAX-ACCESS read-only STATUS current DESCRIPTION "The number of characters per line displayed on the physical display. This value is 0 if there are no lines on the physical display or if there is no physical display" ::= { prtGeneralEntry 12 } prtConsoleDisable OBJECT-TYPE -- In RFC 1759, the enumeration values were implicitly defined -- by this object. SYNTAX PrtConsoleDisableTC MAX-ACCESS read-write STATUS current DESCRIPTION "This value indicates how input is (or is not) accepted from the operator console. NOTE: The above description has been modified from RFC 1759 for clarification." ::= { prtGeneralEntry 13 } -- The Auxiliary Sheet Group _ _ -- The auxiliary sheet group allows the administrator to control -- the production of auxiliary sheets by the printer. This group -- contains only the "prtAuxiliarySheetStartupPage" and -- "prtAuxiliarySheetBannerPage" objects. prtAuxiliarySheetStartupPage OBJECT-TYPE SYNTAX PresentOnOff MAX-ACCESS read-write STATUS current DESCRIPTION "Used to enable or disable printing a startup page. If enabled, a startup page will be printed shortly after power-up, when the device is ready. Typical startup pages include test patterns and/or printer configuration information." ::= { prtGeneralEntry 14 } prtAuxiliarySheetBannerPage OBJECT-TYPE SYNTAX PresentOnOff Bergman, Lewis and McDonald Expires 10 August 2003 [Page 78]

```
INTERNET DRAFT
                 Printer MIB V2 10 February 2003
   MAX-ACCESS read-write
   STATUS
            current
   DESCRIPTION
        "Used to enable or disable printing banner pages at the
       beginning of jobs. This is a master switch which applies to all
        jobs, regardless of interpreter."
     ::= { prtGeneralEntry 15 }
-- Administrative section (The General V2 Group)
_ _
-- The following two objects are used to specify administrative
-- information assigned to the printer.
prtGeneralPrinterName OBJECT-TYPE
   SYNTAX OCTET STRING (SIZE (0..127))
   MAX-ACCESS read-write
   STATUS
           current
   DESCRIPTION
        "An administrator-specified name for this printer. Depending
       upon implementation of this printer, the value of this object
       may or may not be same as the value for the MIB-II 'SysName'
       object."
     ::= { prtGeneralEntry 16 }
prtGeneralSerialNumber OBJECT-TYPE
    SYNTAX OCTET STRING (SIZE (0..255))
   MAX-ACCESS read-write
   STATUS current
   DESCRIPTION
        "A recorded serial number for this device that indexes some
       type device catalog or inventory. This value is usually set by
       the device manufacturer but the MIB supports the option of
       writing for this object for site-specific administration of
       device inventory or tracking."
    ::= { prtGeneralEntry 17 }
-- General alert table section (Alert Table V2 Group)
___
-- The following two objects are used to specify counters
-- associated with the Alert Table.
prtAlertCriticalEvents OBJECT-TYPE
   SYNTAX Counter32
   MAX-ACCESS read-only
   STATUS current
Bergman, Lewis and McDonald Expires 10 August 2003 [Page 79]
```

```
DESCRIPTION
        "A running counter of the number of critical alert events that
        have been recorded in the alert table. The value of this object
        is RESET in the event of a power cycle operation (i.e., the
        value is not persistent."
    ::= { prtGeneralEntry 18 }
prtAlertAllEvents OBJECT-TYPE
    SYNTAX
           Counter32
    MAX-ACCESS read-only
    STATUS current
    DESCRIPTION
        "A running counter of the total number of alert event entries
        (critical and non-critical) that have been recorded in the
        alert table"
    ::= { prtGeneralEntry 19 }
-- The Cover Table
-- The cover portion of the General print sub-unit describes the
-- covers and interlocks of the printer. The Cover Table has an
-- entry for each cover and interlock.
prtCover OBJECT IDENTIFIER ::= { printmib 6 }
prtCoverTable OBJECT-TYPE
    SYNTAX SEQUENCE OF PrtCoverEntry
    MAX-ACCESS not-accessible
    STATUS
           current
    DESCRIPTION
        "A table of the covers and interlocks of the printer."
    ::= { prtCover 1 }
prtCoverEntry OBJECT-TYPE
    SYNTAX
             PrtCoverEntry
    MAX-ACCESS not-accessible
    STATUS
              current
    DESCRIPTION
        "Information about a cover or interlock.
        Entries may exist in the table for each device
        index with a device type of 'printer'.
        NOTE: The above description has been modified from RFC 1759
        for clarification."
    INDEX { hrDeviceIndex, prtCoverIndex }
Bergman, Lewis and McDonald Expires 10 August 2003 [Page 80]
```

```
INTERNET DRAFT
                 Printer MIB V2 10 February 2003
    ::= { prtCoverTable 1 }
PrtCoverEntry ::= SEQUENCE {
   prtCoverIndexInteger32,prtCoverDescriptionPrtLocalizedDescriptionStringTC,prtCoverStatusPrtCoverStatusTC
    }
prtCoverIndex OBJECT-TYPE
    SYNTAX Integer32 (1..65535)
    MAX-ACCESS not-accessible
    STATUS current
    DESCRIPTION
        "A unique value used by the printer to identify this Cover sub
        unit. Although these values may change due to a major
        reconfiguration of the device (e.g. the addition of new cover
        sub-units to the printer), values SHOULD remain stable across
        successive printer power cycles.
       NOTE: The above description has been modified from RFC 1759
        for clarification."
    ::= { prtCoverEntry 1 }
prtCoverDescription OBJECT-TYPE
    -- In RFC 1759, the SYNTAX was OCTET STRING. This has been changed
    -- to a TC to better support localization of the object.
    SYNTAX PrtLocalizedDescriptionStringTC
    MAX-ACCESS read-only
    STATUS current
    DESCRIPTION
        "The manufacturer provided cover sub-mechanism name in the
        localization specified by prtGeneralCurrentLocalization."
    ::= { prtCoverEntry 2 }
prtCoverStatus OBJECT-TYPE
    -- NOTE: In RFC 1759, the enumeration values were implicitly defined
    -- by this object.
    SYNTAX PrtCoverStatusTC
    MAX-ACCESS read-only
    STATUS current
    DESCRIPTION
        "The status of this cover sub-unit."
    ::= { prtCoverEntry 3 }
```

Bergman, Lewis and McDonald Expires 10 August 2003 [Page 81]

Printer MIB V2 10 February 2003 INTERNET DRAFT -- The Localization Table _ _ -- The localization portion of the General printer sub-unit is -- responsible for identifying the natural language, country, and -- character set in which character strings are expressed. There -- may be one or more localizations supported per printer. The -- available localizations are represented by the Localization -- table. prtLocalization OBJECT IDENTIFIER ::= { printmib 7 } prtLocalizationTable OBJECT-TYPE SYNTAX SEQUENCE OF PrtLocalizationEntry MAX-ACCESS not-accessible STATUS current DESCRIPTION "The available localizations in this printer." ::= { prtLocalization 1 } prtLocalizationEntry OBJECT-TYPE SYNTAX PrtLocalizationEntry MAX-ACCESS not-accessible STATUS current DESCRIPTION "A description of a localization. Entries may exist in the table for each device index with a device type of 'printer'. NOTE: The above description has been modified from RFC 1759 for clarification." INDEX { hrDeviceIndex, prtLocalizationIndex } ::= { prtLocalizationTable 1 } PrtLocalizationEntry ::= SEQUENCE { prtLocalizationIndex Integer32, prtLocalizationLanguage OCTET STRING, prtLocalizationCountry OCTET STRING, prtLocalizationCharacterSet IANACharset prtLocalizationIndex OBJECT-TYPE SYNTAX Integer32 (1..65535) MAX-ACCESS not-accessible STATUS current DESCRIPTION Bergman, Lewis and McDonald Expires 10 August 2003 [Page 82]

```
"A unique value used by the printer to identify this
       localization entry. Although these values may change due to a
       major reconfiguration of the device (e.g., the addition of new
       localization data to the printer), values SHOULD remain
        stable across successive printer power cycles.
       NOTE: The above description has been modified from RFC 1759
       for clarification."
    ::= { prtLocalizationEntry 1 }
prtLocalizationLanguage OBJECT-TYPE
    -- Note: The size is fixed, was incorrectly 0..2 in RFC 1759.
    SYNTAX OCTET STRING (SIZE(2))
   MAX-ACCESS read-only
   STATUS current
   DESCRIPTION
        "A two character language code from ISO 639. Examples en,
        es, fr, de. NOTE: These examples were shown as upper case in
       RFC 1759 and are now shown as lower case to agree with ISO 639."
    ::= { prtLocalizationEntry 2 }
prtLocalizationCountry OBJECT-TYPE
    -- Note: The size is fixed, was incorrectly 0..2 in RFC 1759.
    SYNTAX OCTET STRING (SIZE(2))
   MAX-ACCESS read-only
    STATUS current
    DESCRIPTION
        "A two character country code from ISO 3166, a blank string
        (two space characters) shall indicate that the country is not
       defined. Examples: US, GB, FR, DE, ... "
    ::= { prtLocalizationEntry 3 }
prtLocalizationCharacterSet OBJECT-TYPE
   SYNTAX IANACharset
   MAX-ACCESS read-only
   STATUS current
   DESCRIPTION
      "The coded character set used for this localization."
    ::= { prtLocalizationEntry 4 }
-- The System Resources Tables
_ _
-- The Printer MIB makes use of the Host Resources MIB to
-- define system resources by referencing the storage
-- and device groups of the print group.
Bergman, Lewis and McDonald Expires 10 August 2003 [Page 83]
```

```
prtStorageRefTable OBJECT-TYPE
   SYNTAX SEQUENCE OF PrtStorageRefEntry
   MAX-ACCESS not-accessible
   STATUS
              current
   DESCRIPTION
       "This table defines which printer, amongst multiple printers
       serviced by one agent, owns which storage units.
       NOTE: The above description has been modified from RFC 1759
       for clarification."
    ::= { prtGeneral 2 }
prtStorageRefEntry OBJECT-TYPE
   SYNTAX PrtStorageRefEntry
   MAX-ACCESS not-accessible
   STATUS
           current
   DESCRIPTION
        "This table will have an entry for each entry in the Host
       Resources MIB storage table that represents storage associated
       with a printer managed by this agent.
       NOTE: The above description has been modified from RFC 1759
       for clarification."
              { hrStorageIndex, prtStorageRefSeqNumber }
   TNDEX
    ::= { prtStorageRefTable 1 }
PrtStorageRefEntry ::= SEQUENCE {
   prtStorageRefSeqNumber Integer32,
   prtStorageRefIndex
                           Integer32
prtStorageRefSegNumber OBJECT-TYPE
   -- NOTE: The range has been changed from RFC 1759, which allowed a
   -- minumum value of zero. This was incorrect, since zero is not a
   -- valid index.
   SYNTAX
            Integer32 (1..65535)
   MAX-ACCESS not-accessible
   STATUS
              current
   DESCRIPTION
       "This value will be unique amongst all entries with a common
       value of hrStorageIndex. This object allows a storage entry to
       point to the multiple printer devices with which it is
       associated."
    ::= { prtStorageRefEntry 1 }
```

Bergman, Lewis and McDonald Expires 10 August 2003 [Page 84]

prtStorageRefIndex OBJECT-TYPE -- NOTE: The range has been changed from RFC 1759 to be compatible -- with the defined range of hrDeviceIndex. SYNTAX Integer32 (0..2147483647) MAX-ACCESS read-only STATUS current DESCRIPTION "The value of the hrDeviceIndex of the printer device that this storageEntry is associated with." ::= { prtStorageRefEntry 2 } prtDeviceRefTable OBJECT-TYPE SYNTAX SEQUENCE OF PrtDeviceRefEntry MAX-ACCESS not-accessible STATUS current DESCRIPTION "This table defines which printer, amongst multiple printers serviced by one agent, is associated with which devices. NOTE: The above description has been modified from RFC 1759 for clarification." ::= { prtGeneral 3 } prtDeviceRefEntry OBJECT-TYPE SYNTAX PrtDeviceRefEntry MAX-ACCESS not-accessible STATUS current DESCRIPTION "This table will have an entry for each entry in the Host Resources MIB device table that represents a device associated with a printer managed by this agent. NOTE: The above description has been modified from RFC 1759 for clarification." INDEX { hrDeviceIndex, prtDeviceRefSeqNumber } ::= { prtDeviceRefTable 1 } PrtDeviceRefEntry ::= SEQUENCE { prtDeviceRefSeqNumber Integer32, prtDeviceRefIndex Integer32 } prtDeviceRefSeqNumber OBJECT-TYPE -- NOTE: The range has been changed from RFC 1759, which allowed a Bergman, Lewis and McDonald Expires 10 August 2003 [Page 85]

```
-- minumum value of zero. This was incorrect, since zero is not a
    -- valid index.
    SYNTAX Integer32 (1..65535)
   MAX-ACCESS not-accessible
    STATUS
              current
    DESCRIPTION
        "This value will be unique amongst all entries with a common
       value of hrDeviceIndex. This object allows a device entry to
       point to the multiple printer devices with which it is
       associated."
    ::= { prtDeviceRefEntry 1 }
prtDeviceRefIndex OBJECT-TYPE
    -- NOTE: The range has been changed from RFC 1759 to be compatible
    -- with the defined range of hrDeviceIndex.
            Integer32 (0..2147483647)
    SYNTAX
   MAX-ACCESS read-only
    STATUS
              current
   DESCRIPTION
        "The value of the hrDeviceIndex of the printer device that this
       deviceEntry is associated with."
    ::= { prtDeviceRefEntry 2 }
-- The Input Group
_ _
-- Input sub-units are managed as a tabular, indexed collection
-- of possible devices capable of providing media for input to
-- the printing process. Input sub-units typically have a
-- location, a type, an identifier, a set of constraints on
-- possible media sizes and potentially other media
-- characteristics, and may be capable of indicating current
-- status or capacity.
prtInput OBJECT IDENTIFIER ::= { printmib 8 }
prtInputTable OBJECT-TYPE
             SEQUENCE OF PrtInputEntry
    SYNTAX
   MAX-ACCESS not-accessible
    STATUS current
    DESCRIPTION
        "A table of the devices capable of providing media for input to
       the printing process."
    ::= { prtInput 2 }
prtInputEntry OBJECT-TYPE
Bergman, Lewis and McDonald Expires 10 August 2003 [Page 86]
```

```
SYNTAX PrtInputEntry
   MAX-ACCESS not-accessible
    STATUS current
   DESCRIPTION
        "Attributes of a device capable of providing media for input to
        the printing process. Entries may exist in the table for each
       device index with a device type of 'printer'.
       NOTE: The above description has been modified from RFC 1759
       for clarification."
    INDEX { hrDeviceIndex, prtInputIndex }
    ::= { prtInputTable 1 }
PrtInputEntry ::= SEQUENCE {
   prtInputIndex
                                      Integer32,
   prtInputType
                                      PrtInputTypeTC,
                                      PrtMediaUnitTC,
   prtInputDimUnit
   prtInputMediaDimFeedDirDeclared Integer32,
   prtInputMediaDimXFeedDirDeclared Integer32,
   prtInputMediaDimFeedDirChosen Integer32,
   prtInputMediaDimXFeedDirChosen Integer32,
   prtInputCapacityUnit
                                    PrtCapacityUnitTC,
   prtInputMaxCapacity
                                     Integer32,
   prtInputCurrentLevel
                                     Integer32,
                                     PrtSubUnitStatusTC,
   prtInputStatus
   prtInputMediaName
                                     OCTET STRING,
                                     OCTET STRING,
   prtInputName
   prtInputVendorName
                                    OCTET STRING,
   prtInputModel
                                    OCTET STRING,
   prtInputVersion
                                    OCTET STRING,
   prtInputSerialNumber
prtInputDescription
                                    OCTET STRING,
                                   PrtLocalizedDescriptionStringTC,
PresentOnOff,
Integer32,
OCTET STRING,
   prtInputSecurity
   prtInputMediaWeight
prtInputMediaType
prtInputMediaColor
                                    OCTET STRING,
   prtInputMediaFormParts
                                    Integer32,
   prtInputMediaLoadTimeout
                                   Integer32,
                                     Integer32
   prtInputNextIndex
    }
prtInputIndex OBJECT-TYPE
    SYNTAX Integer32 (1..65535)
   MAX-ACCESS not-accessible
   STATUS current
Bergman, Lewis and McDonald Expires 10 August 2003 [Page 87]
```

```
DESCRIPTION
        "A unique value used by the printer to identify this input
        sub-unit. Although these values may change due to a major
        reconfiguration of the device (e.g. the addition of new input
        sub-units to the printer), values SHOULD remain stable across
        successive printer power cycles.
        NOTE: The above description has been modified from RFC 1759
        for clarification."
    ::= { prtInputEntry 1 }
prtInputType OBJECT-TYPE
    -- NOTE: In RFC 1759, the enumeration values were implicitly
    -- defined by this object.
    SYNTAX
             PrtInputTypeTC
    MAX-ACCESS read-only
    STATUS
              current
    DESCRIPTION
        "The type of technology (discriminated primarily according to
        feeder mechanism type) employed by the input sub-unit. Note,
        the Input Class provides for a descriptor field to further
        qualify the other choice."
    ::= { prtInputEntry 2 }
prtInputDimUnit OBJECT-TYPE
    SYNTAX PrtMediaUnitTC
    MAX-ACCESS read-only
    STATUS current
    DESCRIPTION
        "The unit of measurement for use calculating and relaying
         dimensional values for this input sub-unit."
    ::= { prtInputEntry 3 }
prtInputMediaDimFeedDirDeclared OBJECT-TYPE
    -- NOTE: In RFC 1759, the range was not defined.
    SYNTAX Integer32 (-2..2147483647)
    MAX-ACCESS read-write
    STATUS
            current
    DESCRIPTION
        "This object provides the value of the declared dimension, in
        the feed direction, of the media that is (or, if empty, was or
        will be) in this input sub-unit. The feed direction is the
        direction in which the media is fed on this sub-unit. This
        dimension is measured in input sub-unit dimensional units
        (controlled by prtInputDimUnit, which uses PrtMediaUnitTC). If
```

Bergman, Lewis and McDonald Expires 10 August 2003 [Page 88]

this input sub-unit can reliably sense this value, the value is sensed by the printer and may not be changed by management requests. Otherwise, the value may be changed. The value (-1) means other and specifically means that this sub-unit places no restriction on this parameter. The value (-2) indicates unknown." ::= { prtInputEntry 4 } prtInputMediaDimXFeedDirDeclared OBJECT-TYPE -- NOTE: In RFC 1759, the range was not defined. SYNTAX Integer32 (-2..2147483647) MAX-ACCESS read-write STATUS current DESCRIPTION "This object provides the value of the declared dimension, in the cross feed direction, of the media that is (or, if empty, was or will be) in this input sub-unit. The cross feed direction is ninety degrees relative to the feed direction associated with this sub-unit. This dimension is measured in input sub-unit dimensional units (controlled by prtInputDimUnit, which uses PrtMediaUnitTC). If this input subunit can reliably sense this value, the value is sensed by the printer and may not be changed by management requests. Otherwise, the value may be changed. The value (-1) means other and specifically means that this sub-unit places no restriction on this parameter. The value (-2) indicates unknown." ::= { prtInputEntry 5 } prtInputMediaDimFeedDirChosen OBJECT-TYPE -- NOTE: In RFC 1759, the range was not defined. Integer32 (-2..2147483647) SYNTAX MAX-ACCESS read-only STATUS current DESCRIPTION "The printer will act as if media of the chosen dimension (in the feed direction) is present in this input source. Note that this value will be used even if the input tray is empty. Feed dimension measurements are taken relative to the feed direction associated with that sub-unit and are in input sub-unit dimensional units (controlled by prtInputDimUnit, which uses PrtMediaUnitTC). If the printer supports the declared dimension, the granted dimension is the same as the declared dimension. If not, the granted dimension is set to the closest dimension that the printer supports when the declared dimension is set. The value (-1) means other and specifically indicates

Bergman, Lewis and McDonald Expires 10 August 2003 [Page 89]

```
that this sub-unit places no restriction on this parameter. The
       value (-2) indicates unknown."
    ::= { prtInputEntry 6 }
prtInputMediaDimXFeedDirChosen OBJECT-TYPE
    -- NOTE: In RFC 1759, the range was not defined.
   SYNTAX Integer32 (-2..2147483647)
   MAX-ACCESS read-only
   STATUS
            current
   DESCRIPTION
        "The printer will act as if media of the chosen dimension (in
       the cross feed direction) is present in this input source. Note
       that this value will be used even if the input tray is empty.
       The cross feed direction is ninety degrees relative to the feed
       direction associated with this sub-unit. This dimension is
       measured in input sub-unit dimensional units (controlled by
       prtInputDimUnit, which uses PrtMediaUnitTC). If the printer
       supports the declare dimension, the granted dimension is the
       same as the declared dimension. If not, the granted dimension
       is set to the closest dimension that the printer supports when
       the declared dimension is set. The value (-1) means other and
       specifically indicates that this sub-unit places no restriction
       on this parameter. The value (-2) indicates unknown."
    ::= { prtInputEntry 7 }
prtInputCapacityUnit OBJECT-TYPE
    -- NOTE: In RFC 1759, the enumeration values were implicitly
   -- defined by this object.
   SYNTAX PrtCapacityUnitTC
   MAX-ACCESS read-only
   STATUS
           current
   DESCRIPTION
        "The unit of measurement for use in calculating and relaying
       capacity values for this input sub-unit."
    ::= { prtInputEntry 8 }
prtInputMaxCapacity OBJECT-TYPE
    -- NOTE: In RFC 1759, the range was not defined.
            Integer32 (-2..2147483647)
   SYNTAX
   MAX-ACCESS read-write
           current
   STATUS
   DESCRIPTION
        "The maximum capacity of the input sub-unit in input sub-unit
       capacity units (PrtCapacityUnitTC). There is no convention
       associated with the media itself so this value reflects claimed
Bergman, Lewis and McDonald Expires 10 August 2003 [Page 90]
```

```
capacity. If this input sub-unit can reliably sense this value,
       the value is sensed by the printer and may not be changed by
       management requests; otherwise, the value may be written (by a
       Remote Control Panel or a Management Application). The value
        (-1) means other and specifically indicates that the sub-unit
       places no restrictions on this parameter. The value (-2) means
       unknown."
    ::= { prtInputEntry 9 }
prtInputCurrentLevel OBJECT-TYPE
    -- NOTE: In RFC 1759, the range was not defined.
    SYNTAX
              Integer32 (-3..2147483647) -- in capacity units
                                            -- (PrtCapacityUnitTC).
   MAX-ACCESS read-write
    STATUS current
    DESCRIPTION
        "The current capacity of the input sub-unit in input sub-unit
        capacity units (PrtCapacityUnitTC). If this input sub-unit can
       reliably sense this value, the value is sensed by the printer
       and may not be changed by management requests; otherwise, the
       value may be written (by a Remote Control Panel or a Management
       Application). The value (-1) means other and specifically
       indicates that the sub-unit places no restrictions on this
       parameter. The value (-2) means unknown. The value (-3) means
        that the printer knows that at least one unit remains."
    ::= { prtInputEntry 10 }
prtInputStatus OBJECT-TYPE
    SYNTAX PrtSubUnitStatusTC
   MAX-ACCESS read-only
    STATUS
           current
    DESCRIPTION
        "The current status of this input sub-unit."
    ::= { prtInputEntry 11 }
prtInputMediaName OBJECT-TYPE
    SYNTAX
            OCTET STRING (SIZE(0..63))
   MAX-ACCESS read-write
    STATUS
           current
    DESCRIPTION
        "A description of the media contained in this input sub-unit;
       This description is to be used by a client to format and
       Localize a string for display to a human operator. This
       description is not processed by the printer. It is used to
       provide information not expressible in terms of the other
```

Bergman, Lewis and McDonald Expires 10 August 2003 [Page 91]

media attributes (e.g. prtInputMediaDimFeedDirChosen, prtInputMediaDimXFeedDirChosen, prtInputMediaWeight, prtInputMediaType)." -- The following reference was not included in RFC 1759. REFERENCE "The PWG Standardized Media Names specification [PWGMEDIA] contains the recommended values for this object. See also RFC XXXX Appendix C, 'Media Names', which lists the values Of standardized media names defined in ISO/IEC 10175. RFC Editor: Replace XXXX with the number assigned to this document." ::= { prtInputEntry 12 } INPUT MEASUREMENT _ _ _ _ _ _ ~ _ _ _ _ _ _ direction _ _ v -- MaxCapacity | Sheets ___ left CurrentLevel _ _ in _ _ tray v v _ _ -- The Extended Input Group prtInputName OBJECT-TYPE SYNTAX OCTET STRING (SIZE(0..63)) MAX-ACCESS read-write STATUS current DESCRIPTION "The name assigned to this input sub-unit." ::= { prtInputEntry 13 } prtInputVendorName OBJECT-TYPE OCTET STRING (SIZE(0..63)) SYNTAX MAX-ACCESS read-only STATUS current DESCRIPTION "The vendor name of this input sub-unit." ::= { prtInputEntry 14 } prtInputModel OBJECT-TYPE SYNTAX OCTET STRING (SIZE(0..63)) Bergman, Lewis and McDonald Expires 10 August 2003 [Page 92]

```
MAX-ACCESS read-only
    STATUS
           current
   DESCRIPTION
       "The model name of this input sub-unit."
    ::= { prtInputEntry 15 }
prtInputVersion OBJECT-TYPE
    SYNTAX OCTET STRING (SIZE(0..63))
   MAX-ACCESS read-only
    STATUS current
   DESCRIPTION
        "The version of this input sub-unit."
    ::= { prtInputEntry 16 }
prtInputSerialNumber OBJECT-TYPE
    SYNTAX OCTET STRING (SIZE(0..32))
   MAX-ACCESS read-only
    STATUS current
   DESCRIPTION
       "The serial number assigned to this input sub-unit."
    ::= { prtInputEntry 17 }
prtInputDescription OBJECT-TYPE
    -- In RFC 1759, the SYNTAX was OCTET STRING. This has been changed
    -- to a TC to better support localization of the object.
    SYNTAX PrtLocalizedDescriptionStringTC
   MAX-ACCESS read-only
   STATUS current
   DESCRIPTION
        "A free-form text description of this input sub-unit in the
       localization specified by prtGeneralCurrentLocalization."
    ::= { prtInputEntry 18 }
prtInputSecurity OBJECT-TYPE
    SYNTAX PresentOnOff
   MAX-ACCESS read-write
    STATUS
              current
   DESCRIPTION
        "Indicates if this input sub-unit has some security associated
       with it."
    ::= { prtInputEntry 19 }
-- The Input Media Group
_ _
-- The Input Media Group supports identification of media
Bergman, Lewis and McDonald Expires 10 August 2003 [Page 93]
```

-- installed or available for use on a printing device. -- Medium resources are identified by name, and include a -- collection of characteristic attributes that may further be -- used for selection and management of them. -- The Input Media group consists of a set of optional -- "columns" in the Input Table. In this manner, a minimally -- conforming implementation may choose to not support reporting -- of media resources if it cannot do so. prtInputMediaWeight OBJECT-TYPE -- NOTE: In RFC 1759, the range was not defined. SYNTAX Integer32 (-2..2147483647) MAX-ACCESS read-write STATUS current DESCRIPTION "The weight of the medium associated with this input sub-unit in grams / per meter squared. The value (-2) means unknown." ::= { prtInputEntry 20 } prtInputMediaType OBJECT-TYPE SYNTAX OCTET STRING (SIZE(0..63)) MAX-ACCESS read-write STATUS current DESCRIPTION "The name of the type of medium associated with this input sub unit. This name need not be processed by the printer; it might simply be displayed to an operator. NOTE: The above description has been modified from RFC 1759." -- The following reference was not included in RFC 1759. REFERENCE "The PWG Standardized Media Names specification [PWGMEDIA], section 3 Media Type Names, contains the recommended values for this object. Implementers may add additional string values. The naming conventions in ISO 9070 are recommended in order to avoid potential name clashes." ::= { prtInputEntry 21 } prtInputMediaColor OBJECT-TYPE SYNTAX OCTET STRING (SIZE(0..63)) MAX-ACCESS read-write STATUS current DESCRIPTION "The name of the color of the medium associated with this input sub-unit using standardized string values. Bergman, Lewis and McDonald Expires 10 August 2003 [Page 94]

```
NOTE: The above description has been modified from RFC 1759."
    -- The following reference was not included in RFC 1759.
   REFERENCE
        "The PWG Standardized Media Names specification [PWGMEDIA],
       section 4 Media Color Names, contains the recommended values
        for this object. Implementers may add additional string values.
       The naming conventions in ISO 9070 are recommended in order to
        avoid potential name clashes."
    ::= { prtInputEntry 22 }
prtInputMediaFormParts OBJECT-TYPE
    -- NOTE: In RFC 1759, the range was not defined.
    SYNTAX Integer32 (-2..2147483647)
   MAX-ACCESS read-write
    STATUS
           current
   DESCRIPTION
        "The number of parts associated with the medium
        associated with this input sub-unit if the medium is a
       multi-part form. The value (-1) means other and
        specifically indicates that the device places no
       restrictions on this parameter. The value (-2) means
       unknown."
    ::= { prtInputEntry 23 }
-- The Input Switching Group
_ _
-- The input switching group allows the administrator to set the
-- input subunit time-out for the printer and to control the
-- automatic input subunit switching by the printer when an input
-- subunit becomes empty.
prtInputMediaLoadTimeout OBJECT-TYPE
  SYNTAX Integer32 (-2..2147483647)
  MAX-ACCESS read-write
  STATUS
            current
  DESCRIPTION
        "When the printer is not able to print due to a subunit being
        empty or the requested media must be manually loaded, the
       printer will wait for the duration (in seconds) specified by
       this object. Upon expiration of the time-out, the printer will
        take the action specified by prtInputNextIndex.
       The event which causes the printer to enter the waiting state
        is product specific. If the printer is not waiting for manually
Bergman, Lewis and McDonald Expires 10 August 2003 [Page 95]
```

fed media, it may switch from an empty subunit to a different subunit without waiting for the time-out to expire. A value of (-1) implies 'other' or 'infinite' which translates to 'wait forever'. The action which causes printing to continue is product specific. A value of (-2) implies 'unknown'." ::= { prtInputEntry 24 } prtInputNextIndex OBJECT-TYPE SYNTAX Integer32 (-3..2147483647) MAX-ACCESS read-write STATUS current DESCRIPTION "The value of prtInputIndex corresponding to the input subunit which will be used when this input subunit is emptied and the time-out specified by prtInputMediaLoadTimeout expires. A value of zero(0) indicates that auto input switching will not occur when this input subunit is emptied. If the time-out specified by prtInputLoadMediaTimeout expires and this value is zero(0), the job will be aborted. A value of (-1) means other. The value (-2)means 'unknown' and specifically indicates that an implementation specific method will determine the next input subunit to use at the time this subunit is emptied and the time out expires. The value(-3) means input switching is not supported for this subunit." ::= { prtInputEntry 25 } -- The Output Group _ _ -- Output sub-units are managed as a tabular, indexed collection -- of possible devices capable of receiving media delivered from -- the printing process. Output sub-units typically have a -- location, a type, an identifier, a set of constraints on -- possible media sizes and potentially other characteristics, -- and may be capable of indicating current status or capacity. prtOutput OBJECT IDENTIFIER ::= { printmib 9 } prtOutputTable OBJECT-TYPE SYNTAX SEQUENCE OF PrtOutputEntry MAX-ACCESS not-accessible STATUS current DESCRIPTION "A table of the devices capable of receiving media delivered from the printing process." Bergman, Lewis and McDonald Expires 10 August 2003 [Page 96]

INTERNET DRAFT Printer MIB V2 10 February 2003 ::= { prtOutput 2 } prtOutputEntry OBJECT-TYPE SYNTAX PrtOutputEntry MAX-ACCESS not-accessible STATUS current DESCRIPTION "Attributes of a device capable of receiving media delivered from the printing process. Entries may exist in the table for each device index with a device type of 'printer'. NOTE: The above description has been modified from RFC 1759 for clarification." INDEX { hrDeviceIndex, prtOutputIndex } ::= { prtOutputTable 1 } PrtOutputEntry ::= SEQUENCE { prtOutputIndex Integer32, prtOutputType PrtOutputTypeTC, PrtCapacityUnitTC, prtOutputCapacityUnit prtOutputMaxCapacity Integer32, prtOutputRemainingCapacity Integer32, prtOutputStatus PrtSubUnitStatusTC, OCTET STRING, prtOutputName OCTET STRING, prtOutputVendorName prtOutputVersion prtOutputSer OCTET STRING, OCTET STRING, OCTET STRING, prtOutputSerialNumber prtOutputDescription PrtLocalizedDescriptionStringTC, prtOutputSecurity PresentOnOff, PrtMediaUnitTC, prtOutputDimUnit Integer32, Integer32, Integer32, prtOutputMaxDimFeedDir prtOutputMaxDimXFeedDir prtOutputMinDimFeedDir prtOutputMinDimXFeedDir Integer32, prtOutputStackingOrder PrtOutputStackingOrderTC, prtOutputPageDeliveryOrientation PrtOutputPageDeliveryOrientationTC, prtOutputBursting PresentOnOff, prtOutputDecollating PresentOnOff, prtOutputDffsetStacking PresentOnOff, PresentOnOff } prtOutputIndex OBJECT-TYPE

Bergman, Lewis and McDonald Expires 10 August 2003 [Page 97]

-- NOTE: In RFC 1759, the range was not defined. SYNTAX Integer32 (1..65535) MAX-ACCESS not-accessible STATUS current DESCRIPTION "A unique value used by this printer to identify this output sub-unit. Although these values may change due to a major reconfiguration of the sub-unit (e.g. the addition of new output devices to the printer), values SHOULD remain stable across successive printer power cycles. NOTE: The above description has been modified from RFC 1759 for clarification." ::= { prtOutputEntry 1 } prtOutputType OBJECT-TYPE -- NOTE: In RFC 1759, the enumeration values were implicitly defined -- by this object. SYNTAX PrtOutputTypeTC MAX-ACCESS read-only current STATUS DESCRIPTION "The type of technology supported by this output sub-unit." ::= { prtOutputEntry 2 } prtOutputCapacityUnit OBJECT-TYPE SYNTAX PrtCapacityUnitTC MAX-ACCESS read-only STATUS current DESCRIPTION "The unit of measurement for use in calculating and relaying capacity values for this output sub-unit." ::= { prtOutputEntry 3 } prtOutputMaxCapacity OBJECT-TYPE -- NOTE: In RFC 1759, the range was not defined. SYNTAX Integer32 (-2..2147483647) MAX-ACCESS read-write STATUS current DESCRIPTION "The maximum capacity of this output sub-unit in output subunit capacity units (PrtCapacityUnitTC). There is no convention associated with the media itself so this value essentially reflects claimed capacity. If this output sub-unit can reliably sense this value, the value is sensed by the printer and may

Bergman, Lewis and McDonald Expires 10 August 2003 [Page 98]

not be changed by management requests; otherwise, the value may be written (by a Remote Control Panel or a Management Application). The value (-1) means other and specifically indicates that the sub-unit places no restrictions on this parameter. The value (-2) means unknown." ::= { prtOutputEntry 4 } prtOutputRemainingCapacity OBJECT-TYPE -- NOTE: In RFC 1759, the range was not defined. SYNTAX Integer32 (-3..2147483647) MAX-ACCESS read-write STATUS current DESCRIPTION "The remaining capacity of the possible output sub-unit capacity in output sub-unit capacity units (PrtCapacityUnitTC) of this output sub-unit. If this output subunit can reliably sense this value, the value is sensed by the printer and may not be modified by management requests; otherwise, the value may be written (by a Remote Control Panel or a Management Application). The value (-1) means other and specifically indicates that the sub-unit places no restrictions on this parameter. The value (-2) means unknown. The value (-3) means that the printer knows that there remains capacity for at least one unit." ::= { prtOutputEntry 5 } prtOutputStatus OBJECT-TYPE SYNTAX PrtSubUnitStatusTC MAX-ACCESS read-only STATUS current DESCRIPTION "The current status of this output sub-unit." ::= { prtOutputEntry 6 } OUTPUT MEASUREMENT _ _ _ _ _ _ ___ ___ ___ RemainingCapacity -- MaxCapacity _ _ v _ _ direction _ _ Sheets ___ in

Bergman, Lewis and McDonald Expires 10 August 2003 [Page 99]

```
-- v | Output
                            _ _
           _ +_
-- The Extended Output Group
prtOutputName OBJECT-TYPE
   SYNTAX
           OCTET STRING (SIZE(0..63))
   MAX-ACCESS read-write
   STATUS current
   DESCRIPTION
       "The name assigned to this output sub-unit."
    ::= { prtOutputEntry 7 }
prtOutputVendorName OBJECT-TYPE
   SYNTAX OCTET STRING (SIZE(0..63))
   MAX-ACCESS read-only
   STATUS current
   DESCRIPTION
       "The vendor name of this output sub-unit."
    ::= { prtOutputEntry 8 }
prtOutputModel OBJECT-TYPE
   SYNTAX OCTET STRING (SIZE(0..63))
   MAX-ACCESS read-only
   STATUS current
   DESCRIPTION
        "The model name assigned to this output sub-unit.
       NOTE: The above description has been modified from RFC 1759
       for clarification."
    ::= { prtOutputEntry 9 }
prtOutputVersion OBJECT-TYPE
   SYNTAX OCTET STRING (SIZE(0..63))
   MAX-ACCESS read-only
   STATUS
            current
   DESCRIPTION
       "The version of this output sub-unit."
    ::= { prtOutputEntry 10 }
prtOutputSerialNumber OBJECT-TYPE
   SYNTAX OCTET STRING (SIZE(0..63))
   MAX-ACCESS read-only
   STATUS current
   DESCRIPTION
Bergman, Lewis and McDonald Expires 10 August 2003 [Page 100]
```

```
INTERNET DRAFT
                 Printer MIB V2 10 February 2003
        "The serial number assigned to this output sub-unit."
    ::= { prtOutputEntry 11 }
prtOutputDescription OBJECT-TYPE
    -- In RFC 1759, the SYNTAX was OCTET STRING. This has been changed
   -- to a TC to better support localization of the object.
   SYNTAX PrtLocalizedDescriptionStringTC
   MAX-ACCESS read-only
   STATUS
           current
   DESCRIPTION
       "A free-form text description of this output sub-unit in the
       localization specified by prtGeneralCurrentLocalization."
    ::= { prtOutputEntry 12 }
prtOutputSecurity OBJECT-TYPE
   SYNTAX
           PresentOnOff
   MAX-ACCESS read-write
   STATUS current
   DESCRIPTION
       "Indicates if this output sub-unit has some security associated
       with it and if that security is enabled or not."
    ::= { prtOutputEntry 13 }
-- The Output Dimensions Group
prtOutputDimUnit OBJECT-TYPE
   SYNTAX PrtMediaUnitTC
   MAX-ACCESS read-only
   STATUS current
   DESCRIPTION
       "The unit of measurement for use in calculating and relaying
       dimensional values for this output sub-unit."
    ::= { prtOutputEntry 14 }
prtOutputMaxDimFeedDir OBJECT-TYPE
   -- NOTE: In RFC 1759, the range was not defined.
   SYNTAX Integer32 (-2..2147483647)
   MAX-ACCESS read-write
   STATUS
             current
   DESCRIPTION
       "The maximum dimensions supported by this output sub-unit
       for measurements taken parallel relative to the feed
       direction associated with that sub-unit in output
       sub-unit dimensional units (controlled by prtOutputDimUnit,
       which uses PrtMediaUnitTC). If this output sub-unit can
Bergman, Lewis and McDonald Expires 10 August 2003 [Page 101]
```

reliably sense this value, the value is sensed by the printer and may not be changed with management protocol operations. The value (-1) means other and specifically indicates that the sub-unit places no restrictions on this parameter. The value (-2) means unknown. NOTE: The above description has been modified from RFC 1759 for clarification and to explain the purpose of (-1) and (-2)." ::= { prtOutputEntry 15 } prtOutputMaxDimXFeedDir OBJECT-TYPE -- NOTE: In RFC 1759, the range was not defined. SYNTAX Integer32 (-2..2147483647) MAX-ACCESS read-write STATUS current DESCRIPTION "The maximum dimensions supported by this output sub-unit for measurements taken ninety degrees relative to the feed direction associated with that sub-unit in output sub-unit dimensional units (controlled by prtOutputDimUnit, which uses PrtMediaUnitTC). If this output sub-unit can reliably sense this value, the value is sensed by the printer and may not be changed with management protocol operations. The value (-1) means other and specifically indicates that the sub-unit places no restrictions on this parameter. The value (-2) means unknown. NOTE: The above description has been modified from RFC 1759 for clarification and to explain the purpose of (-1) and (-2)." ::= { prtOutputEntry 16 } prtOutputMinDimFeedDir OBJECT-TYPE -- NOTE: In RFC 1759, the range was not defined. Integer32 (-2..2147483647) SYNTAX MAX-ACCESS read-write STATUS current DESCRIPTION "The minimum dimensions supported by this output sub-unit for measurements taken parallel relative to the feed direction associated with that sub-unit in output sub-unit dimensional units (controlled by prtOutputDimUnit, which uses PrtMediaUnitTC). If this output sub-unit can reliably sense this value, the value is sensed by the printer and may not be changed with management protocol operations. The value (-1) means other and specifically indicates that the

Bergman, Lewis and McDonald Expires 10 August 2003 [Page 102]

```
sub-unit places no restrictions on this parameter. The value
        (-2) means unknown.
       NOTE: The above description has been modified from RFC 1759
        for clarification and to explain the purpose of (-1) and (-2)."
    ::= { prtOutputEntry 17 }
prtOutputMinDimXFeedDir OBJECT-TYPE
    -- NOTE: In RFC 1759, the range was not defined.
    SYNTAX Integer32 (-2..2147483647)
   MAX-ACCESS read-write
    STATUS
           current
    DESCRIPTION
        "The minimum dimensions supported by this output sub-unit
        for measurements taken ninety degrees relative to the
       feed direction associated with that sub-unit in output
       sub-unit dimensional units (controlled by prtOutputDimUnit,
       which uses PrtMediaUnitTC). If this output sub-unit can
       reliably sense this value, the value is sensed by the printer
       and may not be changed with management protocol operations.
       The value (-1) means other and specifically indicates that the
       sub-unit places no restrictions on this parameter. The value
       (-2) means unknown.
       NOTE: The above description has been modified from RFC 1759
        for clarification and to explain the purpose of (-1) and (-2)."
    ::= { prtOutputEntry 18 }
-- The Output Features Group
prtOutputStackingOrder OBJECT-TYPE
    -- NOTE: In RFC 1759, the enumeration values were implicitly
    -- defined by this object.
             PrtOutputStackingOrderTC
    SYNTAX
   MAX-ACCESS read-write
    STATUS
              current
    DESCRIPTION
        "The current state of the stacking order for the
        associated output sub-unit. 'FirstToLast' means
       that as pages are output the front of the next page is
       placed against the back of the previous page.
        'LasttoFirst' means that as pages are output the back
       of the next page is placed against the front of the
       previous page."
    ::= { prtOutputEntry 19 }
```

Bergman, Lewis and McDonald Expires 10 August 2003 [Page 103]

prtOutputPageDeliveryOrientation OBJECT-TYPE -- NOTE: In RFC 1759, the enumeration values were implicitly -- defined by this object. SYNTAX PrtOutputPageDeliveryOrientationTC MAX-ACCESS read-write STATUS current DESCRIPTION "The reading surface that will be 'up' when pages are delivered to the associated output sub-unit. Values are faceUp and faceDown. (Note: interpretation of these values is in general context-dependent based on locale; presentation of these values to an end-user should be normalized to the expectations of the user)." ::= { prtOutputEntry 20 } prtOutputBursting OBJECT-TYPE SYNTAX PresentOnOff MAX-ACCESS read-write current STATUS DESCRIPTION "This object indicates that the outputting sub-unit supports bursting, and if so, whether the feature is enabled. Bursting is the process by which continuous media is separated into individual sheets, typically by bursting along pre-formed perforations." ::= { prtOutputEntry 21 } prtOutputDecollating OBJECT-TYPE SYNTAX PresentOnOff MAX-ACCESS read-write STATUS current DESCRIPTION "This object indicates that the output supports decollating, and if so, whether the feature is enabled. Decollating is the process by which the individual parts within a multi-part form are separated and sorted into separate stacks for each part." ::= { prtOutputEntry 22 } prtOutputPageCollated OBJECT-TYPE SYNTAX PresentOnOff MAX-ACCESS read-write STATUS current DESCRIPTION "This object indicates that the output sub-unit supports page Bergman, Lewis and McDonald Expires 10 August 2003 [Page 104]

collation, and if so, whether the feature is enabled. See RFC XXXX Appendix A, Glossary Of Terms, for definition of how this RFC Editor: change XXXX to the number assigned to this document. document defines collation. NOTE: The above description has been modified from RFC 1759 for clarification." ::= { prtOutputEntry 23 } prtOutputOffsetStacking OBJECT-TYPE SYNTAX PresentOnOff MAX-ACCESS read-write STATUS current DESCRIPTION "This object indicates that the output supports offset stacking, and if so, whether the feature is enabled. See RFC XXXX Appendix A, Glossary Of Terms, for how Offset Stacking is RFC Editor: change XXXX to the number assigned to this document. defined by this document. NOTE: The above description has been modified from RFC 1759 for clarification." ::= { prtOutputEntry 24 } -- The Marker Group -- A marker is the mechanism that produces marks on the print -- media. The marker sub-units and their associated supplies are -- represented by the Marker Group in the model. A printer can -- contain one or more marking mechanisms. Some examples of -- multiple marker sub-units are: a printer -- with separate markers for normal and magnetic ink or an -- imagesetter that can output to both a proofing device and -- final film. Each marking device can have its own set of -- characteristics associated with it, such as marking technology -- and resolution. prtMarker OBJECT IDENTIFIER ::= { printmib 10 } -- The printable area margins as listed below define an area of -- the print media which is guaranteed to be printable for all -- combinations of input, media paths, and interpreters for this -- marker. prtMarkerTable OBJECT-TYPE Bergman, Lewis and McDonald Expires 10 August 2003 [Page 105]

```
SYNTAX SEQUENCE OF PrtMarkerEntry
    MAX-ACCESS not-accessible
    STATUS current
    DESCRIPTION
        "The marker table provides a description of each marker
        sub-unit contained within the printer.
        NOTE: The above description has been modified from RFC 1759
        for clarification."
    ::= { prtMarker 2 }
prtMarkerEntry OBJECT-TYPE
    SYNTAX PrtMarkerEntry
    MAX-ACCESS not-accessible
    STATUS current
    DESCRIPTION
        "Entries in this table define the characteristics and status
        of each marker sub-unit in the printer.
        NOTE: The above description has been modified from RFC 1759
        for clarification."
    INDEX { hrDeviceIndex, prtMarkerIndex }
    ::= { prtMarkerTable 1 }
PrtMarkerEntry ::= SEQUENCE {
    prtMarkerIndex
                                    Integer32,
   prtMarkerMarkTech
                                   PrtMarkerMarkTechTC,
   prtMarkerCounterUnit
                                PrtMarkerCounterUnitTC,
   prtMarkerLifeCount
                                   Counter32,
   prtMarkerPowerOnCount
   prtMarkerPowerOnCountCounter32,prtMarkerProcessColorantsInteger32,prtMarkerSpotColorantsInteger32,prtMarkerAddressabilityUnitPrtMarkerAddressabilityUnitTC,
   prtMarkerAddressabilityFeedDir Integer32,
   prtMarkerAddressabilityXFeedDir Integer32,
   prtMarkerNorthMargin Integer32,
    prtMarkerSouthMargin
                                   Integer32,
   prtMarkerWestMargin
prtMarkerEastMargin
                                   Integer32,
                                    Integer32,
    prtMarkerStatus
                                   PrtSubUnitStatusTC
    }
prtMarkerIndex OBJECT-TYPE
    SYNTAX Integer32 (1..65535)
    MAX-ACCESS not-accessible
Bergman, Lewis and McDonald Expires 10 August 2003 [Page 106]
```

STATUS current DESCRIPTION "A unique value used by the printer to identify this marking SubUnit. Although these values may change due to a major reconfiguration of the device (e.g. the addition of new marking sub-units to the printer), values SHOULD remain stable across successive printer power cycles. NOTE: The above description has been modified from RFC 1759 for clarification." ::= { prtMarkerEntry 1 } prtMarkerMarkTech OBJECT-TYPE -- NOTE: In RFC 1759, the enumeration values were implicitly -- defined by this object. SYNTAX PrtMarkerMarkTechTC MAX-ACCESS read-only STATUS current DESCRIPTION "The type of marking technology used for this marking sub-unit." ::= { prtMarkerEntry 2 } prtMarkerCounterUnit OBJECT-TYPE -- NOTE: In RFC 1759, the enumeration values were implicitly -- defined by this object. SYNTAX PrtMarkerCounterUnitTC MAX-ACCESS read-only STATUS current DESCRIPTION "The unit that will be used by the printer when reporting counter values for this marking sub-unit. The time units of measure are provided for a device like a strip recorder that does not or cannot track the physical dimensions of the media and does not use characters, lines or sheets." ::= { prtMarkerEntry 3 } prtMarkerLifeCount OBJECT-TYPE SYNTAX Counter32 MAX-ACCESS read-only STATUS current DESCRIPTION "The count of the number of units of measure counted during the life of printer using units of measure as specified by prtMarkerCounterUnit.

Bergman, Lewis and McDonald Expires 10 August 2003 [Page 107]

Note: This object should be implemented as a persistent object with a reliable value throughout the lifetime of the printer." ::= { prtMarkerEntry 4 } prtMarkerPowerOnCount OBJECT-TYPE SYNTAX Counter32 MAX-ACCESS read-only STATUS current DESCRIPTION "The count of the number of units of measure counted since the equipment was most recently powered on using units of measure as specified by prtMarkerCounterUnit." ::= { prtMarkerEntry 5 } prtMarkerProcessColorants OBJECT-TYPE SYNTAX Integer32 (0..65535) MAX-ACCESS read-only STATUS current DESCRIPTION "The number of process colors supported by this marker. A process color of 1 implies monochrome. The value of this object and prtMarkerSpotColorants cannot both be 0. The value of prtMarkerProcessColorants must be 0 or greater. NOTE: The above description has been modified from RFC 1759 for clarification." ::= { prtMarkerEntry 6 } prtMarkerSpotColorants OBJECT-TYPE SYNTAX Integer32 (0..65535) MAX-ACCESS read-only STATUS current DESCRIPTION "The number of spot colors supported by this marker. The value of this object and prtMarkerProcessColorants cannot both be 0. Must be 0 or greater. NOTE: The above description has been modified from RFC 1759 for clarification." ::= { prtMarkerEntry 7 } prtMarkerAddressabilityUnit OBJECT-TYPE -- NOTE: In RFC 1759, the enumeration values were implicitly -- defined by this object. Bergman, Lewis and McDonald Expires 10 August 2003 [Page 108]

```
SYNTAX PrtMarkerAddressabilityUnitTC
   MAX-ACCESS read-only
   STATUS
           current
   DESCRIPTION
       "The unit of measure of distances, as applied to the marker's
       resolution.
       NOTE: The above description has been modified from RFC 1759
       for clarification."
    ::= { prtMarkerEntry 8 }
prtMarkerAddressabilityFeedDir OBJECT-TYPE
    -- NOTE: In RFC 1759, the range was not defined.
   SYNTAX Integer32 (-2..2147483647)
   MAX-ACCESS read-only
   STATUS
           current
   DESCRIPTION
        "The maximum number of addressable marking positions in the
       feed direction per 10000 units of measure specified by
       prtMarkerAddressabilityUnit. A value of (-1) implies 'other'
       or 'infinite' while a value of (-2) implies 'unknown'.
       NOTE: The above description has been modified from RFC 1759
       for clarification."
    ::= { prtMarkerEntry 9 }
prtMarkerAddressabilityXFeedDir OBJECT-TYPE
    -- NOTE: In RFC 1759, the range was not defined.
   SYNTAX
            Integer32 (-2..2147483647)
   MAX-ACCESS read-only
   STATUS
              current
   DESCRIPTION
        "The maximum number of addressable marking positions in the
       cross feed direction in 10000 units of measure specified by
       prtMarkerAddressabilityUnit. A value of (-1) implies 'other'
       or 'infinite' while a value of (-2) implies 'unknown'.
       NOTE: The above description has been modified from RFC 1759
       for clarification."
    ::= { prtMarkerEntry 10 }
prtMarkerNorthMargin OBJECT-TYPE
    -- NOTE: In RFC 1759, the range was not defined.
             Integer32 (-2..2147483647)
   SYNTAX
   MAX-ACCESS read-only
```

Printer MIB V2 10 February 2003

INTERNET DRAFT

Bergman, Lewis and McDonald Expires 10 August 2003 [Page 109]

```
STATUS
           current
   DESCRIPTION
        "The margin, in units identified by prtMarkerAddressabilityUnit,
        from the leading edge of the medium as the medium flows through
       the marking engine with the side to be imaged facing the
       observer. The leading edge is the North edge and the other
       edges are defined by the normal compass layout of directions
       with the compass facing the observer. Printing within the area
       bounded by all four margins is guaranteed for all interpreters.
       The value (-2) means unknown."
    ::= { prtMarkerEntry 11 }
prtMarkerSouthMargin OBJECT-TYPE
   -- NOTE: In RFC 1759, the range was not defined.
   SYNTAX
             Integer32 (-2..2147483647)
   MAX-ACCESS read-only
   STATUS current
   DESCRIPTION
        "The margin from the South edge (see prtMarkerNorthMargin) of
       the medium in units identified by prtMarkerAddressabilityUnit.
       Printing within the area bounded by all four margins is
       quaranteed for all interpreters. The value (-2) means unknown."
    ::= { prtMarkerEntry 12 }
prtMarkerWestMargin OBJECT-TYPE
    -- NOTE: In RFC 1759, the range was not defined.
   SYNTAX Integer32 (-2..2147483647)
   MAX-ACCESS read-only
   STATUS current
   DESCRIPTION
        "The margin from the West edge (see prtMarkerNorthMargin) of
       the medium in units identified by prtMarkerAddressabilityUnit.
       Printing within the area bounded by all four margins is
       guaranteed for all interpreters. The value (-2) means unknown."
    ::= { prtMarkerEntry 13 }
prtMarkerEastMargin OBJECT-TYPE
   -- NOTE: In RFC 1759, the range was not defined.
            Integer32 (-2..2147483647)
   SYNTAX
   MAX-ACCESS read-only
   STATUS
           current
   DESCRIPTION
        "The margin from the East edge (see prtMarkerNorthMargin) of
       the medium in units identified by prtMarkerAddressabilityUnit.
       Printing within the area bounded by all four margins is
Bergman, Lewis and McDonald Expires 10 August 2003 [Page 110]
```

```
quaranteed for all interpreters. The value (-2) means unknown."
    ::= { prtMarkerEntry 14 }
prtMarkerStatus OBJECT-TYPE
    SYNTAX PrtSubUnitStatusTC
    MAX-ACCESS read-only
    STATUS current
    DESCRIPTION
        "The current status of this marker sub-unit."
    ::= { prtMarkerEntry 15 }
-- The Marker Supplies Group
prtMarkerSupplies OBJECT IDENTIFIER ::= { printmib 11 }
prtMarkerSuppliesTable OBJECT-TYPE
             SEQUENCE OF PrtMarkerSuppliesEntry
    SYNTAX
    MAX-ACCESS not-accessible
    STATUS current
    DESCRIPTION
       "A table of the marker supplies available on this printer."
    ::= { prtMarkerSupplies 1 }
prtMarkerSuppliesEntry OBJECT-TYPE
    SYNTAX PrtMarkerSuppliesEntry
    MAX-ACCESS not-accessible
    STATUS
           current
    DESCRIPTION
        "Attributes of a marker supply. Entries may exist in the table
        for each device index with a device type of 'printer'.
        NOTE: The above description has been modified from RFC 1759
        for clarification."
    INDEX { hrDeviceIndex, prtMarkerSuppliesIndex }
    ::= { prtMarkerSuppliesTable 1 }
PrtMarkerSuppliesEntry ::= SEQUENCE {
    prtMarkerSuppliesIndex Integer32,
    prtMarkerSuppliesMarkerIndex Integer32,
    prtMarkerSuppliesColorantIndex Integer32,
   prtMarkerSuppliesClass PrtMarkerSuppliesClassTC,
    prtMarkerSuppliesType
                                  PrtMarkerSuppliesTypeTC,
   prtMarkerSuppliesDescriptionPrtLocalizedDescriptionStringTC,prtMarkerSuppliesSupplyUnitPrtMarkerSuppliesSupplyUnitTC,
    prtMarkerSuppliesMaxCapacity Integer32,
Bergman, Lewis and McDonald Expires 10 August 2003 [Page 111]
```

Printer MIB V2 10 February 2003

prtMarkerSuppliesLevel Integer32 prtMarkerSuppliesIndex OBJECT-TYPE SYNTAX Integer32 (1..65535) MAX-ACCESS not-accessible current STATUS DESCRIPTION "A unique value used by the printer to identify this marker supply. Although these values may change due to a major reconfiguration of the device (e.g. the addition of new marker supplies to the printer), values SHOULD remain stable across successive printer power cycles. NOTE: The above description has been modified from RFC 1759 for clarification." ::= { prtMarkerSuppliesEntry 1 } prtMarkerSuppliesMarkerIndex OBJECT-TYPE Integer32 (0..65535) SYNTAX MAX-ACCESS read-only STATUS current DESCRIPTION "The value of prtMarkerIndex corresponding to the marking sub unit with which this marker supply sub-unit is associated." ::= { prtMarkerSuppliesEntry 2 } prtMarkerSuppliesColorantIndex OBJECT-TYPE SYNTAX Integer32 (0..65535) MAX-ACCESS read-only STATUS current DESCRIPTION "The value of prtMarkerColorantIndex corresponding to the colorant with which this marker supply sub-unit is associated. This value shall be 0 if there is no colorant table or if this supply does not depend on a single specified colorant. NOTE: The above description has been modified from RFC 1759 for clarification." ::= { prtMarkerSuppliesEntry 3 } prtMarkerSuppliesClass OBJECT-TYPE -- NOTE: In RFC 1759, the enumeration values were implicitly -- defined by this object. SYNTAX PrtMarkerSuppliesClassTC Bergman, Lewis and McDonald Expires 10 August 2003 [Page 112]

Printer MIB V2 10 February 2003

```
MAX-ACCESS read-only
   STATUS
           current
   DESCRIPTION
        "Indicates whether this supply entity represents a supply that
       is consumed or a receptacle that is filled.
       NOTE: The above description has been modified from RFC 1759
       for clarification."
    ::= { prtMarkerSuppliesEntry 4 }
prtMarkerSuppliesType OBJECT-TYPE
    -- NOTE: In RFC 1759, the enumeration values were implicitly
   -- defined by this object.
   SYNTAX PrtMarkerSuppliesTypeTC
   MAX-ACCESS read-only
   STATUS
           current
   DESCRIPTION
       "The type of this supply."
    ::= { prtMarkerSuppliesEntry 5 }
prtMarkerSuppliesDescription OBJECT-TYPE
   -- In RFC 1759, the SYNTAX was OCTET STRING. This has been changed
   -- to a TC to better support localization of the object.
   SYNTAX PrtLocalizedDescriptionStringTC
   MAX-ACCESS read-only
   STATUS current
   DESCRIPTION
        "The description of this supply container/receptacle in the
       localization specified by prtGeneralCurrentLocalization."
    ::= { prtMarkerSuppliesEntry 6 }
prtMarkerSuppliesSupplyUnit OBJECT-TYPE
    -- NOTE: In RFC 1759, the enumeration values were implicitly
   -- defined by this object.
             PrtMarkerSuppliesSupplyUnitTC
   SYNTAX
   MAX-ACCESS read-only
   STATUS
              current
   DESCRIPTION
        "Unit of measure of this marker supply container/receptacle.
       NOTE: The above description has been modified from RFC 1759
       for clarification."
    ::= { prtMarkerSuppliesEntry 7 }
prtMarkerSuppliesMaxCapacity OBJECT-TYPE
Bergman, Lewis and McDonald Expires 10 August 2003 [Page 113]
```

```
-- NOTE: In RFC 1759, the range was not defined.
    SYNTAX
             Integer32 (-2..2147483647)
    MAX-ACCESS read-write
    STATUS
              current
    DESCRIPTION
        "The maximum capacity of this supply container/receptacle
        expressed in prtMarkerSuppliesSupplyUnit. If this supply
        container/receptacle can reliably sense this value, the value
        is reported by the printer and is read-only; otherwise, the
        value may be written (by a Remote Control Panel or a Management
        Application). The value (-1) means other and specifically
        indicates that the sub-unit places no restrictions on this
        parameter. The value (-2) means unknown."
    ::= { prtMarkerSuppliesEntry 8 }
prtMarkerSuppliesLevel OBJECT-TYPE
    -- NOTE: In RFC 1759, the range was not defined.
            Integer32 (-3..2147483647)
    SYNTAX
    MAX-ACCESS read-write
              current
    STATUS
    DESCRIPTION
        "The current level if this supply is a container; the remaining
        space if this supply is a receptacle. If this supply
        container/receptacle can reliably sense this value, the value
        is reported by the printer and is read-only; otherwise, the
        value may be written (by a Remote Control Panel or a Management
        Application). The value (-1) means other and specifically
        indicates that the sub-unit places no restrictions on this
        parameter. The value (-2) means unknown. A value of (-3) means
        that the printer knows that there is some supply/remaining
        space, respectively."
    ::= { prtMarkerSuppliesEntry 9 }
-- The Marker Colorant Group
prtMarkerColorant OBJECT IDENTIFIER ::= { printmib 12 }
prtMarkerColorantTable OBJECT-TYPE
    SYNTAX SEQUENCE OF PrtMarkerColorantEntry
    MAX-ACCESS not-accessible
    STATUS current
    DESCRIPTION
        "A table of all of the colorants available on the printer."
    ::= { prtMarkerColorant 1 }
```

Bergman, Lewis and McDonald Expires 10 August 2003 [Page 114]

```
INTERNET DRAFT
                 Printer MIB V2 10 February 2003
prtMarkerColorantEntry OBJECT-TYPE
    SYNTAX
             PrtMarkerColorantEntry
   MAX-ACCESS not-accessible
    STATUS current
   DESCRIPTION
        "Attributes of a colorant available on the printer. Entries may
       exist in the table for each device index with a device type of
        'printer'.
       NOTE: The above description has been modified from RFC 1759
        for clarification."
    INDEX { hrDeviceIndex, prtMarkerColorantIndex }
    ::= { prtMarkerColorantTable 1 }
PrtMarkerColorantEntry ::= SEQUENCE {
   prtMarkerColorantIndex
                            Integer32,
   prtMarkerColorantMarkerIndex Integer32,
prtMarkerColorantRole PrtMarkerColorantRoleTC,
   prtMarkerColorantValue
                                  OCTET STRING,
   prtMarkerColorantTonality Integer32
    }
prtMarkerColorantIndex OBJECT-TYPE
    SYNTAX
           Integer32 (1..65535)
   MAX-ACCESS not-accessible
    STATUS current
    DESCRIPTION
        "A unique value used by the printer to identify this colorant.
       Although these values may change due to a major reconfiguration
       of the device (e.g. the addition of new colorants to the
       printer) , values SHOULD remain stable across successive
       printer power cycles.
       NOTE: The above description has been modified from RFC 1759
       for clarification."
    ::= { prtMarkerColorantEntry 1 }
prtMarkerColorantMarkerIndex OBJECT-TYPE
    SYNTAX Integer32 (0..65535)
   MAX-ACCESS read-only
    STATUS current
   DESCRIPTION
        "The value of prtMarkerIndex corresponding to the marker sub
       unit with which this colorant entry is associated."
    ::= { prtMarkerColorantEntry 2 }
```

Bergman, Lewis and McDonald Expires 10 August 2003 [Page 115]

```
prtMarkerColorantRole OBJECT-TYPE
    -- NOTE: In RFC 1759, the enumeration values were implicitly
    -- defined by this object.
    SYNTAX PrtMarkerColorantRoleTC
   MAX-ACCESS read-only
              current
   STATUS
   DESCRIPTION
       "The role played by this colorant."
    ::= { prtMarkerColorantEntry 3 }
prtMarkerColorantValue OBJECT-TYPE
    -- NOTE: The string length range has been increased from RFC 1759.
    SYNTAX OCTET STRING (SIZE(0..255))
   MAX-ACCESS read-only
    STATUS
            current
   DESCRIPTION
        "The name of the color of this colorant using standardized
        string names from ISO 10175 (DPA) and ISO 10180 (SPDL) such as:
           other
           unknown
           white
           red
           green
           blue
           cyan
           magenta
           yellow
           black
        Implementers may add additional string values. The naming
        conventions in ISO 9070 are recommended in order to avoid
       potential name clashes"
    ::= { prtMarkerColorantEntry 4 }
prtMarkerColorantTonality OBJECT-TYPE
    -- NOTE: In RFC 1759, the range was not defined.
    SYNTAX Integer32 (2..2147483647)
   MAX-ACCESS read-only
    STATUS
              current
    DESCRIPTION
        "The distinct levels of tonality realizable by a marking sub
       unit when using this colorant. This value does not include the
       number of levels of tonal difference that an interpreter can
       obtain by techniques such as half toning. This value must be at
       least 2."
```

Bergman, Lewis and McDonald Expires 10 August 2003 [Page 116]

::= { prtMarkerColorantEntry 5 } -- The Media Path Group _ _ -- The media paths encompass the mechanisms in the printer that -- move the media through the printer and connect all other media -- related sub-units: inputs, outputs, markers and finishers. A -- printer contains one or more media paths. These are -- represented by the Media Path Group in the model. prtMediaPath OBJECT IDENTIFIER ::= { printmib 13 } prtMediaPathTable OBJECT-TYPE SYNTAX SEQUENCE OF PrtMediaPathEntry MAX-ACCESS not-accessible STATUS current DESCRIPTION "The media path table includes both physical and logical paths within the printer. NOTE: The above description has been modified from RFC 1759 for clarification." ::= { prtMediaPath 4 } prtMediaPathEntry OBJECT-TYPE SYNTAX PrtMediaPathEntry MAX-ACCESS not-accessible STATUS current DESCRIPTION "Entries may exist in the table for each device index with a device type of 'printer' Each entry defines the physical characteristics of and the status of the media path. The data provided indicates the maximum throughput and the media size limitations of these subunits. NOTE: The above description has been modified from RFC 1759 for clarification." INDEX { hrDeviceIndex, prtMediaPathIndex } ::= { prtMediaPathTable 1 } PrtMediaPathEntry ::= SEQUENCE { prtMediaPathIndex Integer32, prtMediaPathMaxSpeedPrintUnit PrtMediaPathMaxSpeedPrintUnitTC, prtMediaPathMediaSizeUnit PrtMediaUnitTC, prtMediaPathMaxSpeed Integer32, Bergman, Lewis and McDonald Expires 10 August 2003 [Page 117]

Printer MIB V2 10 February 2003

```
Printer MIB V2 10 February 2003
INTERNET DRAFT
    prtMediaPathMaxMediaFeedDir
                                   Integer32,
    prtMediaPathMaxMediaXFeedDir Integer32,
    prtMediaPathMinMediaFeedDir
                                   Integer32,
   prtMediaPathMinMediaXFeedDir Integer32,
prtMediaPathType PrtMediaPathTypeTC,
   prtMediaPathDescriptionPrtMediaPathTypeTC,prtMediaPathDescriptionPrtLocalizedDescriptionStringTC,prtMediaPathStatusPrtSubUnitStatusTC
    }
prtMediaPathIndex OBJECT-TYPE
    SYNTAX Integer32 (1..65535)
    MAX-ACCESS not-accessible
    STATUS current
    DESCRIPTION
        "A unique value used by the printer to identify this media
        path.Although these values may change due to a major
        reconfiguration of the device (e.g. the addition of new media
        paths to the printer), values SHOULD remain stable across
        successive printer power cycles.
        NOTE: The above description has been modified from RFC 1759
        for clarification."
    ::= { prtMediaPathEntry 1 }
prtMediaPathMaxSpeedPrintUnit OBJECT-TYPE
    -- NOTE: In RFC 1759, the enumeration values were implicitly
    -- defined by this object.
    SYNTAX PrtMediaPathMaxSpeedPrintUnitTC
    MAX-ACCESS read-only
    STATUS
              current
    DESCRIPTION
        "The unit of measure used in specifying the speed of all media
        paths in the printer."
    ::= { prtMediaPathEntry 2 }
prtMediaPathMediaSizeUnit OBJECT-TYPE
    SYNTAX PrtMediaUnitTC
    MAX-ACCESS read-only
    STATUS current
    DESCRIPTION
        "The units of measure of media size for use in calculating and
        relaying dimensional values for all media paths in the
        printer."
    ::= { prtMediaPathEntry 3 }
```

Bergman, Lewis and McDonald Expires 10 August 2003 [Page 118]

```
INTERNET DRAFT
                 Printer MIB V2 10 February 2003
prtMediaPathMaxSpeed OBJECT-TYPE
    -- NOTE: In RFC 1759, the range was not defined.
    SYNTAX Integer32 (-2..2147483647)
   MAX-ACCESS read-only
    STATUS
              current
    DESCRIPTION
       "The maximum printing speed of this media path expressed in
       prtMediaPathMaxSpeedUnit's. A value of (-1) implies 'other'."
    ::= { prtMediaPathEntry 4 }
prtMediaPathMaxMediaFeedDir OBJECT-TYPE
    -- NOTE: In RFC 1759, the range was not defined.
    SYNTAX
             Integer32 (-2..2147483647)
   MAX-ACCESS read-only
    STATUS current
   DESCRIPTION
        "The maximum physical media size in the feed direction of this
       media path expressed in units of measure specified by
       PrtMediaPathMediaSizeUnit. A value of (-1) implies 'unlimited'
       a value of (-2) implies 'unknown'.
       NOTE: The above description has been modified from RFC 1759
       for clarification."
    ::= { prtMediaPathEntry 5 }
prtMediaPathMaxMediaXFeedDir OBJECT-TYPE
    -- NOTE: In RFC 1759, the range was not defined.
    SYNTAX Integer32 (-2..2147483647)
   MAX-ACCESS read-only
    STATUS
           current
   DESCRIPTION
        "The maximum physical media size across the feed direction of
       this media path expressed in units of measure specified by
       prtMediaPathMediaSizeUnit. A value of (-2) implies 'unknown'.
       NOTE: The above description has been modified from RFC 1759
       for clarification."
    ::= { prtMediaPathEntry 6 }
prtMediaPathMinMediaFeedDir OBJECT-TYPE
    -- NOTE: In RFC 1759, the range was not defined.
    SYNTAX Integer32 (-2..2147483647)
   MAX-ACCESS read-only
    STATUS
           current
   DESCRIPTION
Bergman, Lewis and McDonald Expires 10 August 2003 [Page 119]
```

```
INTERNET DRAFT
                 Printer MIB V2 10 February 2003
        "The minimum physical media size in the feed direction of this
       media path expressed in units of measure specified by
       prtMediaPathMediaSizeUnit. A value of (-2) implies 'unknown'.
       NOTE: The above description has been modified from RFC 1759
       for clarification."
    ::= { prtMediaPathEntry 7 }
prtMediaPathMinMediaXFeedDir OBJECT-TYPE
    -- NOTE: In RFC 1759, the range was not defined.
    SYNTAX Integer32 (-2..2147483647)
   MAX-ACCESS read-only
    STATUS
           current
   DESCRIPTION
       "The minimum physical media size across the feed direction of
       this media path expressed in units of measure specified by
       prtMediaPathMediaSizeUnit. A value of (-2) implies 'unknown'.
       NOTE: The above description has been modified from RFC 1759
       for clarification."
    ::= { prtMediaPathEntry 8 }
prtMediaPathType OBJECT-TYPE
    -- NOTE: In RFC 1759, the enumeration values were implicitly
    -- defined by this object.
    SYNTAX PrtMediaPathTypeTC
   MAX-ACCESS read-only
    STATUS current
   DESCRIPTION
        "The type of the media path for this media path."
    ::= { prtMediaPathEntry 9 }
prtMediaPathDescription OBJECT-TYPE
    -- In RFC 1759, the SYNTAX was OCTET STRING. This has been changed
    -- to a TC to better support localization of the object.
    SYNTAX PrtLocalizedDescriptionStringTC
   MAX-ACCESS read-only
   STATUS current
   DESCRIPTION
        "The manufacturer-provided description of this media path in
       the localization specified by prtGeneralCurrentLocalization."
    ::= { prtMediaPathEntry 10 }
prtMediaPathStatus OBJECT-TYPE
    SYNTAX PrtSubUnitStatusTC
```

MAX-ACCESS read-only STATUS current DESCRIPTION "The current status of this media path." ::= { prtMediaPathEntry 11 } -- The Print Job Delivery Channel Group _ _ -- Print Job Delivery Channels are independent sources of print -- data. Here, print data is the term used for the information -- that is used to construct printed pages and may have both data -- and control aspects. The output of a channel is in a form -- suitable for input to one of the interpreters as a -- stream. A channel may be independently enabled (allowing -- print data to flow) or disabled (stopping the flow of -- print data). A printer may have one or more channels. _ _ -- The Print Job Delivery Channel table describes the -- capabilities of the printer and not what is currently being -- performed by the printer _ _ -- Basically, the print job delivery channel abstraction -- describes the final processing step of getting the print data -- to an interpreter. It might include some level of -- decompression or decoding of print stream data. -- channel. All of these aspects are hidden in the channel -- abstraction. _ _ -- There are many kinds of print job delivery channels; some of -- which are based on networks and others which are not. For -- example, a channel can be a serial (or parallel) connection; -- it can be a service, such as the UNIX Line Printer Daemon -- (LPD), offering services over a network connection; or -- it could be a disk drive into which a floppy disk with -- the print data is inserted. Each print job delivery channel is -- identified by the electronic path and/or service protocol -- used to deliver print data to a print data interpreter. ___ -- Channel example Implementation _ _ serial port channel
 parallel port channel
 IEEE 1284 port channel
 SCSI port channel
 bi-directional data channel
 bi-directional channel
 bi-directional may be based on LocalTalk, -- Apple PAP channel Bergman, Lewis and McDonald Expires 10 August 2003 [Page 121]

Ethernet or Tokentalk _ _ -- LPD Server channel TCP/IP based, port 515 SPX/IPX based channel SPX/IPX based channel -- Netware Remote Printer -- Netware Print Server _ _ -- It is easy to note that this is a mixed bag. There are -- some physical connections over which no (or very meager) -- protocols are run (e.g. the serial or old parallel ports) -- and there are services which often have elaborate -- protocols that run over a number of protocol stacks. In -- the end, what is important is the delivery of print data -- through the channel. -- The print job delivery channel sub-units are represented by -- the Print Job Delivery Channel Group in the Model. It has a -- current print job control language, which can be used to -- specify which interpreter is to be used for the print data and -- to query and change environment variables used by the -- interpreters (and Management Applications). There is also a -- default interpreter that is to be used if an interpreter is -- not explicitly specified using the Control Language. -- The first seven items in the Print Job Delivery Channel Table -- define the "channel" itself. A channel typically depends on -- other protocols and interfaces to provide the data that flows -- through the channel. _ _ -- Control of a print job delivery channel is largely limited to -- enabling or disabling the entire channel itself. It is likely -- that more control of the process of accessing print data -- will be needed over time. Thus, the ChannelType will -- allow type-specific data to be associated with each -- channel (using ChannelType specific groups in a fashion -- analogous to the media specific MIBs that are associated -- with the IANAIfType in the Interfaces Table). As a first -- step in this direction, each channel will identify the -- underlying Interface on which it is based. This is the -- eighth object in each row of the table. -- The Print Job Delivery Channel Table prtChannel OBJECT IDENTIFIER ::= { printmib 14 } prtChannelTable OBJECT-TYPE SYNTAX SEQUENCE OF PrtChannelEntry

Bergman, Lewis and McDonald Expires 10 August 2003 [Page 122]

MAX-ACCESS not-accessible

```
STATUS
            current
   DESCRIPTION
        "The channel table represents the set of input data sources
       which can provide print data to one or more of the
       interpreters available on a printer.
       NOTE: The above description has been modified from RFC 1759
       for clarification."
    ::= { prtChannel 1 }
prtChannelEntry OBJECT-TYPE
   SYNTAX PrtChannelEntry
   MAX-ACCESS not-accessible
   STATUS current
   DESCRIPTION
        "Entries may exist in the table for each device index with a
       device type of 'printer'. Each channel table entry is
       characterized by a unique protocol stack and/or addressing.
       The channel may also have printer dependent features that are
       associated with a printing language.
       NOTE: The above description has been modified from RFC 1759
       for clarification."
    INDEX { hrDeviceIndex, prtChannelIndex }
    ::= { prtChannelTable 1 }
PrtChannelEntry ::= SEQUENCE {
   prtChannelIndex
                                       Integer32,
   prtChannelType
                                      PrtChannelTypeTC,
   prtChannelProtocolVersion
                                      OCTET STRING,
   prtChannelCurrentJobCntlLangIndex Integer32,
   prtChannelDefaultPageDescLangIndex Integer32,
   prtChannelState
                                      PrtChannelStateTC,
   prtChannelIfIndex
                                      InterfaceIndexOrZero,
   prtChannelStatus
                                      PrtSubUnitStatusTC,
                                      OCTET STRING
   prtChannelInformation
   }
prtChannelIndex OBJECT-TYPE
   -- NOTE: In RFC 1759, the range was not defined.
   SYNTAX Integer32 (1..65535)
   MAX-ACCESS not-accessible
   STATUS current
   DESCRIPTION
Bergman, Lewis and McDonald Expires 10 August 2003 [Page 123]
```

"A unique value used by the printer to identify this data channel. Although these values may change due to a major reconfiguration of the device (e.g. the addition of new data channels to the printer), values SHOULD remain stable across successive printer power cycles.

NOTE: The above description has been modified from RFC 1759 for clarification." ::= { prtChannelEntry 1 }

```
prtChannelType OBJECT-TYPE
```

```
-- NOTE: In RFC 1759, the enumeration values were implicitly
-- defined by this object.
SYNTAX PrtChannelTypeTC
MAX-ACCESS read-only
STATUS
       current
DESCRIPTION
    "The type of this print data channel. This object provides the
    linkage to ChannelType-specific groups that may (conceptually)
```

```
extend the prtChannelTable with additional details about that
channel."
```

```
::= { prtChannelEntry 2 }
```

```
prtChannelProtocolVersion OBJECT-TYPE
    SYNTAX OCTET STRING (SIZE(0..63))
   MAX-ACCESS read-only
   STATUS current
   DESCRIPTION
        "The version of the protocol used on this channel. The format
       used for version numbering depends on prtChannelType."
    ::= { prtChannelEntry 3 }
```

```
prtChannelCurrentJobCntlLangIndex OBJECT-TYPE
   -- NOTE: In RFC 1759, the range was not defined.
```

```
Integer32 (0..65535)
SYNTAX
MAX-ACCESS read-write
STATUS
         current
DESCRIPTION
```

"The value of prtInterpreterIndex corresponding to the Control Language Interpreter for this channel. This interpreter defines the syntax used for control functions, such as querying or changing environment variables and identifying job boundaries (e.g. PJL, PostScript, NPAP). A value of zero indicates that there is no current Job Control Language Interpreter for this channel.

Bergman, Lewis and McDonald Expires 10 August 2003 [Page 124]

NOTE: The above description has been modified from RFC 1759 for clarification." ::= { prtChannelEntry 4 } prtChannelDefaultPageDescLangIndex OBJECT-TYPE -- NOTE: In RFC 1759, the range was not defined. SYNTAX Integer32 (0..65535) MAX-ACCESS read-write STATUS current DESCRIPTION "The value of prtInterpreterIndex corresponding to the Page Description Language Interpreter for this channel. This interpreter defines the default Page Description Language interpreter to be used for the print data unless the Control Language is used to select a specific interpreter (e.g., PCL, PostScript Language, auto-sense). A value of zero indicates that there is no default page description language interpreter for this channel. NOTE: The above description has been modified from RFC 1759 for clarification." ::= { prtChannelEntry 5 } prtChannelState OBJECT-TYPE -- NOTE: In RFC 1759, the enumeration values were implicitly -- defined by this object. SYNTAX PrtChannelStateTC MAX-ACCESS read-write STATUS current DESCRIPTION "The state of this print data channel. The value determines whether control information and print data is allowed through this channel or not." ::= { prtChannelEntry 6 } prtChannelIfIndex OBJECT-TYPE SYNTAX InterfaceIndexOrZero -- Was Integer32 in RFC 1759. MAX-ACCESS read-write STATUS current DESCRIPTION "The value of ifIndex in the ifTable; see the Interfaces Group MIB [RFC2863] which corresponds to this channel. When more than one row of the ifTable is relevant, this is the index of the row representing the topmost layer in the

Bergman, Lewis and McDonald Expires 10 August 2003 [Page 125]

interface hierarchy. A value of zero indicates that no interface is associated with this channel. NOTE: The above description has been modified from RFC 1759 for clarification." ::= { prtChannelEntry 7 } prtChannelStatus OBJECT-TYPE SYNTAX PrtSubUnitStatusTC MAX-ACCESS read-only STATUS current DESCRIPTION "The current status of the channel." ::= { prtChannelEntry 8 } prtChannelInformation OBJECT-TYPE SYNTAX OCTET STRING (SIZE (0..255)) MAX-ACCESS read-only STATUS current DESCRIPTION "Auxiliary information to allow a printing application to use the channel for data submission to the printer. An application capable of using a specific PrtChannelType should be able to use the combined information from the prtChannelInformation and other channel and interface group objects to 'bootstrap' its use of the channel. prtChannelInformation is not intended to provide a general channel description, nor to provide information that is available once the channel is in use. The encoding and interpretation of the prtChannelInformation object is specific to channel type. The description of each PrtChannelType enum value for which prtChannelInformation is defined specifies the appropriate encoding and interpretation, including interaction with other objects. For channel types that do not specify a prtChannelInformation value, its value shall be null (0 length). When a new PrtChannelType enumeration value is registered, its accompanying description must specify the encoding and interpretation of the prtChannelInformation value for the channel type. prtChannelInformation semantics for an existing PrtChannelType may be added or amended in the same manner as described in section 2.4.1 for type 2 enumeration values. The prtChannelInformation specifies values for a collection of Bergman, Lewis and McDonald Expires 10 August 2003 [Page 126]

channel attributes, represented as text according to the following rules:

1. The prtChannelInformation is not affected by localization.

2. The prtChannelInformation is a list of entries representing the attribute values. Each entry consists of the following items, in order:

a. A keyword, composed of alphabetic characters (A-Z, a-z) represented by their NVT ASCII [RFC854] codes, that identifies a channel attribute,

b. The NVT ASCII code for an Equals Sign (=) (code 61) to delimit the keyword,

c. A data value encoded using rules specific to the PrtChannelType to with the prtChannelInformation applies which must in no case allow an octet with value 10 (the NVT ASCII Line Feed code),

d. the NVT ASCII code for a Line Feed character (code 10) to delimit the data value.

No other octets shall be present.

Keywords are case-sensitive. Conventionally, keywords are capitalized (including each word of a multi-word keyword) and since they occupy space in the prtChannelInformation, they are kept short.

3. If a channel attribute has multiple values, it is represented by multiple entries with the same keyword, each specifying one value. Otherwise, there shall be at most one entry for each attribute.

4. By default, entries may appear in any order. If there are ordering constraints for particular entries, these must be specified in their definitions.

5. The prtChannelInformation value by default consists of text represented by NVT ASCII graphics character codes. However, other representations may be specified:

a. In cases where the prtChannelInformation value contains

Bergman, Lewis and McDonald Expires 10 August 2003 [Page 127]

information not normally coded in textual form, whatever symbolic representation is conventionally used for the information should be used for encoding the prtChannelInformation value. (For instance, a binary port value might be represented as a decimal number using NVT ASCII codes.) Such encoding must be specified in the definition of the value.

b. The value may contain textual information in a character set other than NVT ASCII graphics characters. (For instance, an identifier might consist of ISO 10646 text encoded using the UTF-8 encoding scheme.) Such a character set and its encoding must be specified in the definition of the value.

6. For each PrtChannelType for which prtChannelInformation entries are defined, the descriptive text associated with the PrtChannelType enumeration value shall specify the following information for each entry:

- Title: Brief description phrase, e.g.: 'Port name', 'Service Name', etc.
- Keyword: The keyword value, e.g.: 'Port' or 'Service'
- The encoding of the entry value if it cannot be Syntax: directly represented by NVT ASCII.
- 'Mandatory', 'Optional', or 'Conditionally Status: Mandatory'
- Multiplicity: 'Single' or 'Multiple' to indicate whether the entry may be present multiple times.
- Description: Description of the use of the entry, other information required to complete the definition (e.q.: ordering constraints, interactions between entries).

Applications that interpret prtChannelInformation should ignore unrecognized entries, so they are not affected if new entry types are added."

::= { prtChannelEntry 9 }

Bergman, Lewis and McDonald Expires 10 August 2003 [Page 128]

```
-- The Interpreter Group
_ _
-- The interpreter sub-units are responsible for the conversion
-- of a description of intended print instances into images that
-- are to be marked on the media. A printer may have one or more
-- interpreters. The interpreter sub-units are represented by the
-- Interpreter Group in the Model. Each interpreter is generally
-- implemented with software running on the System Controller
-- sub-unit. The Interpreter Table has one entry per interpreter
-- where the interpreters include both Page Description Language
-- (PDL) Interpreters and Control Language Interpreters.
prtInterpreter OBJECT IDENTIFIER ::= { printmib 15 }
        Interpreter Table
prtInterpreterTable OBJECT-TYPE
    SYNTAX SEQUENCE OF PrtInterpreterEntry
    MAX-ACCESS not-accessible
    STATUS
              current
    DESCRIPTION
        "The interpreter table is a table representing the
        interpreters in the printer. An entry shall be placed in the
        interpreter table for each interpreter on the printer.
        NOTE: The above description has been modified from RFC 1759
        for clarification."
    ::= { prtInterpreter 1 }
prtInterpreterEntry OBJECT-TYPE
    SYNTAX PrtInterpreterEntry
    MAX-ACCESS not-accessible
    STATUS
              current
    DESCRIPTION
        "Entries may exist in the table for each device index with a
        device type of 'printer'. Each table entry provides a complete
        description of the interpreter, including version information,
        rendering resolutions, default character sets, output
        orientation, and communication capabilities.
        NOTE: The above description has been modified from RFC 1759
        for clarification."
    INDEX { hrDeviceIndex, prtInterpreterIndex }
    ::= { prtInterpreterTable 1 }
```

Bergman, Lewis and McDonald Expires 10 August 2003 [Page 129]

```
PrtInterpreterEntry ::= SEQUENCE {
    prtInterpreterIndex
                                       Integer32,
    prtInterpreterLangFamily
                                       PrtInterpreterLangFamilyTC,
    prtInterpreterLangLevel
                                       OCTET STRING,
   prtInterpreterLangVersion
prtInterpreterDescription
                                       OCTET STRING,
                                      PrtLocalizedDescriptionStringTC,
    prtInterpreterVersion
                                       OCTET STRING,
    prtInterpreterDefaultOrientation PrtPrintOrientationTC,
    prtInterpreterFeedAddressability Integer32,
    prtInterpreterXFeedAddressability Integer32,
   prtInterpreterDefaultCharSetInIANACharset,prtInterpreterDefaultCharSetOutIANACharset,
    prtInterpreterTwoWay
                                       PrtInterpreterTwoWayTC
    }
prtInterpreterIndex OBJECT-TYPE
    -- NOTE: In RFC 1759, the range was not defined.
            Integer32 (1..65535)
    SYNTAX
    MAX-ACCESS not-accessible
              current
    STATUS
    DESCRIPTION
        "A unique value for each PDL or control language for which
        there exists an interpreter or emulator in the printer. The
        value is used to identify this interpreter. Although these
        values may change due to a major reconfiguration of the device
        (e.g. the addition of new interpreters to the printer), values
        SHOULD remain stable across successive printer power cycles.
        NOTE: The above description has been modified from RFC 1759
        for clarification."
    ::= { prtInterpreterEntry 1 }
prtInterpreterLangFamily OBJECT-TYPE
    -- NOTE: In RFC 1759, the enumeration values were implicitly
    -- defined by this object.
    SYNTAX PrtInterpreterLangFamilyTC
    MAX-ACCESS read-only
    STATUS current
    DESCRIPTION
        "The family name of a Page Description Language (PDL) or
        control language which this interpreter in the printer can
        interpret or emulate.
        NOTE: The above description has been modified from RFC 1759
        for clarification."
Bergman, Lewis and McDonald Expires 10 August 2003 [Page 130]
```

```
INTERNET DRAFT
                 Printer MIB V2 10 February 2003
    ::= { prtInterpreterEntry 2 }
prtInterpreterLangLevel OBJECT-TYPE
    SYNTAX OCTET STRING (SIZE(0..31))
   MAX-ACCESS read-only
    STATUS
              current
    DESCRIPTION
       "The level of the language which this interpreter is
       interpreting or emulating. This might contain a value like
        '5e'for an interpreter which is emulating level 5e of the PCL
       language. It might contain '2' for an interpreter which is
       emulating level 2 of the PostScript language. Similarly it
       might contain '2' for an interpreter which is emulating level 2
       of the HPGL language."
    ::= { prtInterpreterEntry 3 }
prtInterpreterLangVersion OBJECT-TYPE
    SYNTAX OCTET STRING (SIZE(0..31))
   MAX-ACCESS read-only
              current
    STATUS
    DESCRIPTION
       "The date code or version of the language which this
       interpreter is interpreting or emulating."
    ::= { prtInterpreterEntry 4 }
prtInterpreterDescription OBJECT-TYPE
    -- In RFC 1759, the SYNTAX was OCTET STRING. This has been changed
    -- to a TC to better support localization of the object.
    SYNTAX PrtLocalizedDescriptionStringTC
   MAX-ACCESS read-only
   STATUS
              current
   DESCRIPTION
        "A string to identify this interpreter in the localization
       specified by prtGeneralCurrentLocalization as opposed to the
       language which is being interpreted. It is anticipated that
       this string will allow manufacturers to unambiguously identify
       their interpreters."
    ::= { prtInterpreterEntry 5 }
prtInterpreterVersion OBJECT-TYPE
    SYNTAX OCTET STRING (SIZE(0..31))
   MAX-ACCESS read-only
   STATUS current
    DESCRIPTION
        "The date code, version number, or other product specific
Bergman, Lewis and McDonald Expires 10 August 2003 [Page 131]
```

```
information tied to this interpreter. This value is associated
       with the interpreter, rather than with the version of the
        language which is being interpreted or emulated."
    ::= { prtInterpreterEntry 6 }
prtInterpreterDefaultOrientation OBJECT-TYPE
    -- NOTE: In RFC 1759, the enumeration values were implicitly
    -- defined by this object.
    SYNTAX
             PrtPrintOrientationTC
   MAX-ACCESS read-write
    STATUS
           current
    DESCRIPTION
        "The current orientation default for this interpreter. This
       value may be overridden for a particular job (e.g., by a
        command in the input data stream)."
    ::= { prtInterpreterEntry 7 }
prtInterpreterFeedAddressability OBJECT-TYPE
    -- NOTE: In RFC 1759, the range was not defined.
             Integer32 (-2..2147483647)
    SYNTAX
   MAX-ACCESS read-only
              current
    STATUS
    DESCRIPTION
        "The maximum interpreter addressability in the feed
       direction in 10000 prtMarkerAddressabilityUnits (as specified
       by prtMarkerDefaultIndex) for this interpreter. The
       value (-1) means other and specifically indicates that the
        sub-unit places no restrictions on this parameter. The value
        (-2) means unknown.
       NOTE: The above description has been modified from RFC 1759
       for clarification."
    ::= { prtInterpreterEntry 8 }
prtInterpreterXFeedAddressability OBJECT-TYPE
    -- NOTE: In RFC 1759, the range was not defined.
    SYNTAX Integer32 (-2..2147483647)
   MAX-ACCESS read-only
    STATUS
              current
    DESCRIPTION
        "The maximum interpreter addressability in the cross feed
       direction in 10000 prtMarkerAddressabilityUnits (as specified
       by prtMarkerDefaultIndex) for this interpreter. The
       value (-1) means other and specifically indicates that the
        sub-unit places no restrictions on this parameter. The value
```

Bergman, Lewis and McDonald Expires 10 August 2003 [Page 132]

(-2) means unknown. NOTE: The above description has been modified from RFC 1759 for clarification." ::= { prtInterpreterEntry 9 } prtInterpreterDefaultCharSetIn OBJECT-TYPE SYNTAX IANACharset MAX-ACCESS read-write STATUS current DESCRIPTION "The default coded character set for input octets encountered outside a context in which the Page Description Language established the interpretation of the octets. (Input octets are presented to the interpreter through a path defined in the channel group.)" ::= { prtInterpreterEntry 10 } prtInterpreterDefaultCharSetOut OBJECT-TYPE SYNTAX IANACharset MAX-ACCESS read-write STATUS current DESCRIPTION "The default character set for data coming from this interpreter through the printer's output channel (i.e. the 'backchannel')." ::= { prtInterpreterEntry 11 } prtInterpreterTwoWay OBJECT-TYPE -- NOTE: In RFC 1759, the enumeration values were implicitly -- defined by this object. SYNTAX PrtInterpreterTwoWayTC MAX-ACCESS read-only current STATUS DESCRIPTION "Indicates whether or not this interpreter returns information back to the host." ::= { prtInterpreterEntry 12 } -- The Console Group _ _ -- Many printers have a console on the printer, the operator -- console, that is used to display and modify the state of the -- printer. The console can be as simple as a few indicators and -- switches or as complicated as full screen displays and

Bergman, Lewis and McDonald Expires 10 August 2003 [Page 133]

```
INTERNET DRAFT
                 Printer MIB V2 10 February 2003
-- keyboards. There can be at most one such console.
-- The Display Buffer Table
prtConsoleDisplayBuffer OBJECT IDENTIFIER ::= { printmib 16 }
prtConsoleDisplayBufferTable OBJECT-TYPE
    SYNTAX SEQUENCE OF PrtConsoleDisplayBufferEntry
   MAX-ACCESS not-accessible
    STATUS
           current
   DESCRIPTION
        "Physical display buffer for printer console display or
       operator panel
       NOTE: The above description has been modified from RFC 1759
       for clarification."
    ::= { prtConsoleDisplayBuffer 5 }
prtConsoleDisplayBufferEntry OBJECT-TYPE
            PrtConsoleDisplayBufferEntry
    SYNTAX
   MAX-ACCESS not-accessible
            current
    STATUS
    DESCRIPTION
        "This table contains one entry for each physical line on
       the display. Lines cannot be added or deleted. Entries may
       exist in the table for each device index with a device type of
       'printer'.
       NOTE: The above description has been modified from RFC 1759
       for clarification."
    INDEX { hrDeviceIndex, prtConsoleDisplayBufferIndex }
    ::= { prtConsoleDisplayBufferTable 1 }
PrtConsoleDisplayBufferEntry ::= SEQUENCE {
   prtConsoleDisplayBufferIndex Integer32,
   prtConsoleDisplayBufferText PrtConsoleDescriptionStringTC
prtConsoleDisplayBufferIndex OBJECT-TYPE
    SYNTAX Integer32 (1..65535)
   MAX-ACCESS not-accessible
    STATUS
           current
   DESCRIPTION
        "A unique value for each console line in the printer. The value
       is used to identify this console line. Although these values
Bergman, Lewis and McDonald Expires 10 August 2003 [Page 134]
```

```
may change due to a major reconfiguration of the device (e.g.
       the addition of new console lines to the printer). Values
       SHOULD remain stable across successive printer power cycles.
       NOTE: The above description has been modified from RFC 1759
       for clarification."
    ::= { prtConsoleDisplayBufferEntry 1 }
prtConsoleDisplayBufferText OBJECT-TYPE
   SYNTAX PrtConsoleDescriptionStringTC
   MAX-ACCESS read-write
   STATUS current
   DESCRIPTION
```

```
-- In RFC 1759, the SYNTAX was OCTET STRING. This has been changed
-- to a TC to better support localization of the object.
    "The content of a line in the logical display buffer of
    the operator's console of the printer. When a write
    operation occurs, normally a critical message, to one of
    the LineText strings, the agent should make that line
   displayable if a physical display is present. Writing a zero
   length string clears the line. It is an implementation-
    specific matter as to whether the agent allows a line to be
   overwritten before it has been cleared. Printer generated
   strings shall be in the localization specified by
   prtConsoleLocalization.Management Application generated strings
    should be localized by the Management Application."
```

```
::= { prtConsoleDisplayBufferEntry 2 }
```

```
-- The Console Light Table
```

```
prtConsoleLights OBJECT IDENTIFIER ::= { printmib 17 }
```

```
prtConsoleLightTable OBJECT-TYPE
   SYNTAX SEQUENCE OF PrtConsoleLightEntry
   MAX-ACCESS not-accessible
   STATUS
            current
   DESCRIPTION
```

"The console light table provides a description and state information for each light present on the printer console.

```
NOTE: The above description has been modified from RFC 1759
   for clarification."
::= { prtConsoleLights 6 }
```

```
prtConsoleLightEntry OBJECT-TYPE
```

Bergman, Lewis and McDonald Expires 10 August 2003 [Page 135]

```
SYNTAX PrtConsoleLightEntry
   MAX-ACCESS not-accessible
   STATUS
           current
   DESCRIPTION
        "Entries may exist in the table for each device index with a
       device type of 'printer'.
       NOTE: The above description has been modified from RFC 1759
       for clarification."
    INDEX { hrDeviceIndex, prtConsoleLightIndex }
    ::= { prtConsoleLightTable 1 }
PrtConsoleLightEntry ::= SEQUENCE {
   prtConsoleLightIndex
                                   Integer32,
   prtConsoleOnTime
                                  Integer32,
   prtConsoleOffTime
prtConsoleColor
                                  Integer32,
                                  PrtConsoleColorTC,
   prtConsoleDescription
                                  PrtConsoleDescriptionStringTC
    }
prtConsoleLightIndex OBJECT-TYPE
   SYNTAX
            Integer32 (1..65535) -- Lower limit invalid in RFC 1759
   MAX-ACCESS not-accessible
   STATUS current
   DESCRIPTION
        "A unique value used by the printer to identify this light.
       Although these values may change due to a major
       reconfiguration of the device (e.g. the addition of new lights
       to the printer). Values SHOULD remain stable across successive
       printer power cycles.
       NOTE: The above description has been modified from RFC 1759
       for clarification."
    ::= { prtConsoleLightEntry 1 }
prtConsoleOnTime OBJECT-TYPE
    -- NOTE: In RFC 1759, the range was not defined.
   SYNTAX Integer32 (0..2147483647)
   MAX-ACCESS read-write
   STATUS
           current
   DESCRIPTION
        "This object, in conjunction with prtConsoleOffTime, defines
       the current status of the light. If both prtConsoleOnTime and
       prtConsoleOffTime are non-zero, the lamp is blinking and the
       values presented define the on time and off time, respectively,
Bergman, Lewis and McDonald Expires 10 August 2003 [Page 136]
```

in milliseconds. If prtConsoleOnTime is zero and prtConsoleOffTime is non-zero, the lamp is off. If prtConsoleOffTime is zero and prtConsoleOnTime is non-zero, the lamp is on. If both values are zero the lamp is off. NOTE: The above description has been modified from RFC 1759 for clarification." ::= { prtConsoleLightEntry 2 } prtConsoleOffTime OBJECT-TYPE -- NOTE: In RFC 1759, the range was not defined. SYNTAX Integer32 (0..2147483647) MAX-ACCESS read-write STATUS current DESCRIPTION "This object, in conjunction with prtConsoleOnTime, defines the current status of the light. If both prtConsoleOnTime and prtConsoleOffTime are non-zero, the lamp is blinking and the values presented define the on time and off time, respectively, in milliseconds. If prtConsoleOnTime is zero and prtConsoleOffTime is non-zero, the lamp is off. If prtConsoleOffTime is zero and prtConsoleOnTime is non-zero, the lamp is on. If both values are zero the lamp is off. NOTE: The above description has been modified from RFC 1759 for clarification." ::= { prtConsoleLightEntry 3 } prtConsoleColor OBJECT-TYPE -- NOTE: In RFC 1759, the enumeration values were implicitly -- defined by this object. SYNTAX PrtConsoleColorTC MAX-ACCESS read-only STATUS current DESCRIPTION "The color of this light." ::= { prtConsoleLightEntry 4 } prtConsoleDescription OBJECT-TYPE -- In RFC 1759, the SYNTAX was OCTET STRING. This has been changed -- to a TC to better support localization of the object. SYNTAX PrtConsoleDescriptionStringTC MAX-ACCESS read-only STATUS current DESCRIPTION Bergman, Lewis and McDonald Expires 10 August 2003 [Page 137]

```
"The vendor description or label of this light in the
        localization specified by prtConsoleLocalization."
    ::= { prtConsoleLightEntry 5 }
-- The Alerts Group
-- The table contains information on the severity, component,
-- detail location within the component, alert code and
-- description of each critical alert that is currently active
-- within the printer. See 2.2.13 for a more complete
-- description of the alerts table and its management.
-- Each parameter in the Trap PDU is a full OID which itself is
-- indexed by the host resources MIB "hrDeviceIndex" object. In
-- order for a management station to obtain the correct
-- "hrDeviceIndex" associated with a particular Trap PDU, the
-- "hrDeviceIndex" value can be extracted from the returned OID
-- value in the Trap PDU when the PDU is received by the
-- Management station.
prtAlert OBJECT IDENTIFIER ::= { printmib 18 }
prtAlertTable OBJECT-TYPE
    SYNTAX SEQUENCE OF PrtAlertEntry
    MAX-ACCESS not-accessible
    STATUS current
    DESCRIPTION
        "The prtAlertTable lists all the critical and non-critical
        alerts currently active in the printer. A critical alert is
        one that stops the printer from printing immediately and
        printing can not continue until the critical alert condition
        is eliminated. Non-critical alerts are those items that do
        not stop printing but may at some future time.
        NOTE: The above description has been modified from RFC 1759
        for clarification."
    ::= { prtAlert 1 }
prtAlertEntry OBJECT-TYPE
    SYNTAX PrtAlertEntry
    MAX-ACCESS not-accessible
    STATUS current
    DESCRIPTION
        "Entries may exist in the table for each device
        index with a device type of 'printer'.
```

Bergman, Lewis and McDonald Expires 10 August 2003 [Page 138]

```
NOTE: The above description has been modified from RFC 1759
        for clarification."
    INDEX { hrDeviceIndex, prtAlertIndex }
    ::= { prtAlertTable 1 }
PrtAlertEntry ::= SEQUENCE {
    prtAlertIndex
                                 Integer32,
   Integer32,prtAlertSeverityLevelPrtAlertSeverityLevelTC,prtAlertTrainingLevelPrtAlertTrainingLevelTC,prtAlertGroupPrtAlertTrainingLevelTC,
                                PrtAlertGroupTC,
    prtAlertGroup
                            Integer32,
Integer32,
    prtAlertGroupIndex
   prtAlertLocation
    prtAlertCode PrtAlertCodeTC,
prtAlertDescription PrtLocalizedDescriptionStringTC,
prtAlertTime Time
                                TimeTicks
    prtAlertTime
    }
prtAlertIndex OBJECT-TYPE
    -- NOTE: In RFC 1759, the range was not defined.
    SYNTAX Integer32 (1..2147483647)
    MAX-ACCESS not-accessible
            current
    STATUS
    DESCRIPTION
        "The index value used to determine which alerts have been added
        or removed from the alert table. This is an incrementing
        integer initialized to 1 when the printer is reset. (i.e. The
        first event placed in the alert table after a reset of the
        printer shall have an index value of 1.) When the printer adds
        an alert to the table, that alert is assigned the next higher
        integer value from the last item entered into the table. If
        the index value reaches its maximum value, the next index value
        used must be 1.
        NOTE: The management application will read the alert table when
        a trap or event notification occurs or at a periodic rate and
        then parse the table to determine if any new entries were added
        by comparing the last known index value with the current
        highest index value. The management application will then
        update its copy of the alert table. When the printer discovers
        that an alert is no longer active, the printer shall remove the
        row for that alert from the table and shall reduce the number
        of rows in the table. The printer may add or delete any number
        of rows from the table at any time. The management station can
        detect when binary change alerts have been deleted by
```

Bergman, Lewis and McDonald Expires 10 August 2003 [Page 139]

requesting an attribute of each alert, and noting alerts as deleted when that retrieval is not possible. The objects 'prtAlertCriticalEvents' and 'prtAlertAllEvents' in the 'prtGeneralTable' reduce the need for management applications to scan the 'prtAlertTable'. NOTE: The above description has been modified from RFC 1759 for clarification." ::= { prtAlertEntry 1 } prtAlertSeverityLevel OBJECT-TYPE -- NOTE: In RFC 1759, the enumeration values were implicitly -- defined by this object. SYNTAX PrtAlertSeverityLevelTC MAX-ACCESS read-only STATUS current DESCRIPTION "The level of severity of this alert table entry. The printer determines the severity level assigned to each entry into the table." ::= { prtAlertEntry 2 } prtAlertTrainingLevel OBJECT-TYPE -- NOTE: In RFC 1759, the enumeration values were implicitly -- defined by this object. SYNTAX PrtAlertTrainingLevelTC MAX-ACCESS read-only STATUS current DESCRIPTION "See textual convention PrtAlertTrainingLevelTC. NOTE: The above description has been modified from RFC 1759 for clarification." ::= { prtAlertEntry 3 } prtAlertGroup OBJECT-TYPE -- NOTE: In RFC 1759, the enumeration values were implicitly -- defined by this object. SYNTAX PrtAlertGroupTC MAX-ACCESS read-only STATUS current DESCRIPTION "The type of sub-unit within the printer model that this alert is related. Input, output, and markers are examples of printer model groups, i.e., examples of types of sub-units. Wherever

Bergman, Lewis and McDonald Expires 10 August 2003 [Page 140]

```
possible, these enumerations match the sub-identifier that
       identifies the relevant table in the printmib."
    ::= { prtAlertEntry 4 }
prtAlertGroupIndex OBJECT-TYPE
    -- NOTE: In RFC 1759, the range was not defined.
    SYNTAX Integer32 (-1..2147483647)
   MAX-ACCESS read-only
    STATUS
             current
    DESCRIPTION
        "The low-order index of the row within the table identified
       by prtAlertGroup that represents the sub-unit of the printer
       that caused this alert, or -1 if not applicable. The
       combination of the prtAlertGroup and the prtAlertGroupIndex
       defines exactly which printer sub-unit caused the alert; for
        example, Input #3, Output#2, and Marker #1. Every object in
       this MIB is indexed with hrDeviceIndex and optionally, another
       index variable. If this other index variable is present in the
        table that generated the alert, it will be used as the value
       for this object. Otherwise, this value shall be -1.
       NOTE: The above description has been modified from RFC 1759
       for clarification."
    ::= { prtAlertEntry 5 }
prtAlertLocation OBJECT-TYPE
    -- NOTE: In RFC 1759, the range was not defined.
   SYNTAX
            Integer32 (-2..2147483647)
   MAX-ACCESS read-only
    STATUS
           current
   DESCRIPTION
        "The sub-unit location that is defined by the printer
       manufacturer to further refine the location of this alert
       within the designated sub-unit. The location is used in
       conjunction with the Group and GroupIndex values; for example,
        there is an alert in Input #2 at location number 7. The value
        (-2) indicates unknown.
       NOTE: The above description has been modified from RFC 1759
       for clarification."
    ::= { prtAlertEntry 6 }
prtAlertCode OBJECT-TYPE
    -- NOTE: In RFC 1759, the enumeration values were implicitly
    -- defined by this object.
Bergman, Lewis and McDonald Expires 10 August 2003 [Page 141]
```

SYNTAX PrtAlertCodeTC

```
MAX-ACCESS read-only
    STATUS current
   DESCRIPTION
        "See associated textual convention PrtAlertCodeTC.
       NOTE: The above description has been modified from RFC 1759
       for clarification."
    ::= { prtAlertEntry 7 }
prtAlertDescription OBJECT-TYPE
    -- In RFC 1759, the SYNTAX was OCTET STRING. This has been changed
    -- to a TC to better support localization of the object.
    SYNTAX PrtLocalizedDescriptionStringTC
   MAX-ACCESS read-only
   STATUS
           current
   DESCRIPTION
        "A description of this alert entry in the localization
        specified by prtGeneralCurrentLocalization. The description is
       provided by the printer to further elaborate on the enumerated
       alert or provide information in the case where the code is
       classified as 'other' or 'unknown'. The printer is required to
       return a description string but the string may be a null
       string."
    ::= { prtAlertEntry 8 }
prtAlertTime OBJECT-TYPE
    SYNTAX TimeTicks
   MAX-ACCESS read-only
   STATUS current
   DESCRIPTION
       "The value of sysUpTime at the time that this alert was
       generated."
    ::= { prtAlertEntry 9 }
printerV1Alert OBJECT-IDENTITY
    STATUS current
   DESCRIPTION
        "The value of the enterprise-specific OID in an SNMPv1 trap
        sent signaling a critical event in the prtAlertTable."
    ::= { prtAlert 2 }
printerV2AlertPrefix OBJECT IDENTIFIER ::= { printerV1Alert 0 }
printerV2Alert NOTIFICATION-TYPE
Bergman, Lewis and McDonald Expires 10 August 2003 [Page 142]
```

```
OBJECTS { prtAlertIndex, prtAlertSeverityLevel, prtAlertGroup,
        prtAlertGroupIndex, prtAlertLocation, prtAlertCode }
    STATUS current
    DESCRIPTION
        "This trap is sent whenever a critical event is added to the
        prtAlertTable.
        NOTE: The prtAlertIndex object was redundantly included in the
        bindings of the 'printerV2Alert' notification in RFC 1759, even
        though the value exists in the instance qualifier of all the
        other bindings. This object has been retained to provide
        compatiblity with existing RFC 1759 implementaions."
    ::= { printerV2AlertPrefix 1 }
-- Note that the SNMPv2 to SNMPv1 translation rules dictate that
-- the preceding structure will result in SNMPv1 traps of the
-- following form:
___
-- printerAlert TRAP-TYPE
       ENTERPRISE printerV1Alert
_ _
_ _
       VARIABLES { prtAlertIndex, prtAlertSeverityLevel,
_ _
                   prtAlertGroup, prtAlertGroupIndex,
_ _
                   prtAlertLocation, prtAlertCode }
___
      DESCRIPTION
_ _
          "This trap is sent whenever a critical event is added
           to the prtAlertTable."
_ _
      ::= 1
-- Conformance Information
prtMIBConformance OBJECT IDENTIFIER ::= { printmib 2 }
-- compliance statements
prtMIBCompliance MODULE-COMPLIANCE
    STATUS current
    DESCRIPTION
        "The compliance statement for agents that implement the
        printer MIB as defined by RFC 1759."
    MODULE -- this module
    MANDATORY-GROUPS { prtGeneralGroup, prtInputGroup,
                       prtOutputGroup,
                       prtMarkerGroup, prtMediaPathGroup,
                       prtChannelGroup, prtInterpreterGroup,
                       prtConsoleGroup, prtAlertTableGroup }
Bergman, Lewis and McDonald Expires 10 August 2003 [Page 143]
```

```
OBJECT prtGeneralReset
    SYNTAX
             INTEGER {
                 notResetting(3),
                 resetToNVRAM(5)
    DESCRIPTION
        "It is conformant to implement just these two states in this
        object. Any additional states are optional."
            prtConsoleOnTime
    OBJECT
   MIN-ACCESS read-only
    DESCRIPTION
        "It is conformant to implement this object as read-only"
    OBJECT
             prtConsoleOffTime
   MIN-ACCESS read-only
    DESCRIPTION
       "It is conformant to implement this object as read-only"
    ::= { prtMIBConformance 1 }
prtMIB2Compliance MODULE-COMPLIANCE
    STATUS current
    DESCRIPTION
       "The compliance statement for agents that implement the
       printer MIB V2."
        -- The changes from RFC 1759 fall into 2 categories:
        -- 1. New objects plus existing objects with a MIN-ACCESS of
             read-only are included. Existing objects have been added
        ___
        _ _
             to this category due to feedback from implementers and
             interoperability testing. This allows products to be
        _ _
             be designed with a higher degree of SNMP security.
        _ _
       -- 2. New object groups have been added to include all new
             objects in this MIB. All new object groups are optional.
       -- Any MIB that is compliant with RFC 1759 will also be
        -- compliant with this version of the MIB.
    MODULE -- this module
    MANDATORY-GROUPS { prtGeneralGroup, prtInputGroup,
                      prtOutputGroup,
                      prtMarkerGroup, prtMediaPathGroup,
                      prtChannelGroup, prtInterpreterGroup,
                      prtConsoleGroup, prtAlertTableGroup }
    OBJECT
            prtGeneralReset
    SYNTAX
             INTEGER {
                 notResetting(3),
                 resetToNVRAM(5)
```

Bergman, Lewis and McDonald Expires 10 August 2003 [Page 144]

} DESCRIPTION "It is conformant to implement just these two states in this object. Any additional states are optional." prtGeneralCurrentLocalization OBJECT MIN-ACCESS read-only DESCRIPTION "It is conformant to implement this object as read-only" OBJECT prtGeneralCurrentOperator MIN-ACCESS read-only DESCRIPTION "It is conformant to implement this object as read-only" prtGeneralServicePerson OBJECT MIN-ACCESS read-only DESCRIPTION "It is conformant to implement this object as read-only" OBJECT prtGeneralPrinterName MIN-ACCESS read-only DESCRIPTION "It is conformant to implement this object as read-only" OBJECT prtGeneralSerialNumber MIN-ACCESS read-only DESCRIPTION "It is conformant to implement this object as read-only" prtInputDefaultIndex OBJECT MIN-ACCESS read-only DESCRIPTION "It is conformant to implement this object as read-only" OBJECT prtInputMediaDimFeedDirDeclared MIN-ACCESS read-only DESCRIPTION "It is conformant to implement this object as read-only" OBJECT prtInputMaxCapacity MIN-ACCESS read-only DESCRIPTION "It is conformant to implement this object as read-only"

Bergman, Lewis and McDonald Expires 10 August 2003 [Page 145]

```
OBJECT prtInputCurrentLevel
MIN-ACCESS read-only
DESCRIPTION
    "It is conformant to implement this object as read-only"
OBJECT
        prtInputMediaName
MIN-ACCESS read-only
DESCRIPTION
    "It is conformant to implement this object as read-only"
OBJECT
         prtInputName
MIN-ACCESS read-only
DESCRIPTION
    "It is conformant to implement this object as read-only"
        prtInputSecurity
OBJECT
MIN-ACCESS read-only
DESCRIPTION
    "It is conformant to implement this object as read-only"
OBJECT
        prtInputMediaWeight
MIN-ACCESS read-only
DESCRIPTION
    "It is conformant to implement this object as read-only"
OBJECT
        prtInputMediaType
MIN-ACCESS read-only
DESCRIPTION
    "It is conformant to implement this object as read-only"
OBJECT
        prtInputMediaColor
MIN-ACCESS read-only
DESCRIPTION
    "It is conformant to implement this object as read-only"
OBJECT
        prtInputMediaFormParts
MIN-ACCESS read-only
DESCRIPTION
    "It is conformant to implement this object as read-only"
OBJECT
         prtOutputDefaultIndex
MIN-ACCESS read-only
DESCRIPTION
    "It is conformant to implement this object as read-only"
```

Bergman, Lewis and McDonald Expires 10 August 2003 [Page 146]

```
OBJECT
        prtOutputMaxCapacity
MIN-ACCESS read-only
DESCRIPTION
    "It is conformant to implement this object as read-only"
OBJECT
        prtOutputRemainingCapacity
MIN-ACCESS read-only
DESCRIPTION
    "It is conformant to implement this object as read-only"
OBJECT
         prtOutputName
MIN-ACCESS read-only
DESCRIPTION
    "It is conformant to implement this object as read-only"
        prtOutputSecurity
OBJECT
MIN-ACCESS read-only
DESCRIPTION
    "It is conformant to implement this object as read-only"
OBJECT
        prtOutputMaxDimFeedDir
MIN-ACCESS read-only
DESCRIPTION
    "It is conformant to implement this object as read-only"
OBJECT
         prtOutputMaxDimXFeedDir
MIN-ACCESS read-only
DESCRIPTION
    "It is conformant to implement this object as read-only"
         prtOutputMinDimFeedDir
OBJECT
MIN-ACCESS read-only
DESCRIPTION
    "It is conformant to implement this object as read-only"
OBJECT
        prtOutputMinDimXFeedDir
MIN-ACCESS read-only
DESCRIPTION
    "It is conformant to implement this object as read-only"
OBJECT
         prtOutputStackingOrder
MIN-ACCESS read-only
DESCRIPTION
    "It is conformant to implement this object as read-only"
```

Bergman, Lewis and McDonald Expires 10 August 2003 [Page 147]

OBJECT prtOutputPageDeliveryOrientation MIN-ACCESS read-only DESCRIPTION "It is conformant to implement this object as read-only" OBJECT prtOutputBursting MIN-ACCESS read-only DESCRIPTION "It is conformant to implement this object as read-only" OBJECT prtOutputDecollating MIN-ACCESS read-only DESCRIPTION "It is conformant to implement this object as read-only" prtOutputPageCollated OBJECT MIN-ACCESS read-only DESCRIPTION "It is conformant to implement this object as read-only" OBJECT prtOutputOffsetStacking MIN-ACCESS read-only DESCRIPTION "It is conformant to implement this object as read-only" OBJECT prtMarkerDefaultIndex MIN-ACCESS read-only DESCRIPTION "It is conformant to implement this object as read-only" OBJECT prtMarkerSuppliesMaxCapacity MIN-ACCESS read-only DESCRIPTION "It is conformant to implement this object as read-only" OBJECT prtMarkerSuppliesLevel MIN-ACCESS read-only DESCRIPTION "It is conformant to implement this object as read-only" OBJECT prtMediaPathDefaultIndex MIN-ACCESS read-only DESCRIPTION "It is conformant to implement this object as read-only"

Bergman, Lewis and McDonald Expires 10 August 2003 [Page 148]

INTERNET DRAFT

```
OBJECT
        prtChannelCurrentJobCntlLangIndex
MIN-ACCESS read-only
DESCRIPTION
    "It is conformant to implement this object as read-only"
OBJECT
        prtChannelDefaultPageDescLangIndex
MIN-ACCESS read-only
DESCRIPTION
    "It is conformant to implement this object as read-only"
OBJECT
         prtChannelState
MIN-ACCESS read-only
DESCRIPTION
    "It is conformant to implement this object as read-only"
        prtChannelIfIndex
OBJECT
MIN-ACCESS read-only
DESCRIPTION
    "It is conformant to implement this object as read-only"
OBJECT
        prtInterpreterDefaultOrientation
MIN-ACCESS read-only
DESCRIPTION
    "It is conformant to implement this object as read-only"
OBJECT
        prtInterpreterDefaultCharSetIn
MIN-ACCESS read-only
DESCRIPTION
    "It is conformant to implement this object as read-only"
OBJECT
         prtInterpreterDefaultCharSetOut
MIN-ACCESS read-only
DESCRIPTION
    "It is conformant to implement this object as read-only"
OBJECT
        prtConsoleLocalization
MIN-ACCESS read-only
DESCRIPTION
    "It is conformant to implement this object as read-only"
OBJECT
         prtConsoleDisable
MIN-ACCESS read-only
DESCRIPTION
    "It is conformant to implement this object as read-only"
```

Bergman, Lewis and McDonald Expires 10 August 2003 [Page 149]

OBJECT prtConsoleDisplayBufferText

MIN-ACCESS read-only DESCRIPTION "It is conformant to implement this object as read-only" OBJECT prtConsoleOnTime MIN-ACCESS read-only DESCRIPTION "It is conformant to implement this object as read-only" OBJECT prtConsoleOffTime MIN-ACCESS read-only DESCRIPTION "It is conformant to implement this object as read-only" GROUP prtResponsiblePartyGroup DESCRIPTION "This group is unconditionally optional." prtExtendedInputGroup GROUP DESCRIPTION "This group is unconditionally optional." GROUP prtInputMediaGroup DESCRIPTION "This group is unconditionally optional." prtExtendedOutputGroup GROUP DESCRIPTION "This group is unconditionally optional." GROUP prtOutputDimensionsGroup DESCRIPTION "This group is unconditionally optional." GROUP prtOutputFeaturesGroup DESCRIPTION "This group is unconditionally optional." GROUP prtMarkerSuppliesGroup DESCRIPTION "This group is unconditionally optional." GROUP prtMarkerColorantGroup DESCRIPTION

Bergman, Lewis and McDonald Expires 10 August 2003 [Page 150]

```
"This group is unconditionally optional."
   GROUP
           prtAlertTimeGroup
   DESCRIPTION
       "This group is unconditionally optional."
   -- the prtResponsiblePartyGroup, prtExtendedInputGroup,
   -- prtInputMediaGroup, prtExtendedOutputGroup,
   -- prtOutputDimensionsGroup, prtOutputFeaturesGroup,
   -- prtMarkerSuppliesGroup, prtMarkerColorantGroup, and the
   -- prtAlertTimeGroup are completely optional. However, it is
   -- strongly RECOMMENDED that the prtAlertTimeGroup be implemented.
   -- New to version 2 of this printer MIB:
   OBJECT prtAuxiliarySheetStartupPage
   MIN-ACCESS read-only
   DESCRIPTION
       "It is conformant to implement this object as read-only"
            prtAuxiliarySheetBannerPage
   OBJECT
   MIN-ACCESS read-only
   DESCRIPTION
        "It is conformant to implement this object as read-only"
   OBJECT
            prtInputMediaLoadTimeout
   MIN-ACCESS read-only
   DESCRIPTION
        "It is conformant to implement this object as read-only"
            prtInputNextIndex
   OBJECT
   MIN-ACCESS read-only
   DESCRIPTION
       "It is conformant to implement this object as read-only"
   GROUP
           prtAuxiliarySheetGroup
   DESCRIPTION
       "This group is unconditionally optional."
   GROUP
            prtInputSwitchingGroup
   DESCRIPTION
        "This group is unconditionally optional."
   GROUP
           prtGeneralV2Group
   DESCRIPTION
        "This group is unconditionally optional."
Bergman, Lewis and McDonald Expires 10 August 2003 [Page 151]
```

```
GROUP
           prtAlertTableV2Group
    DESCRIPTION
        "This group is unconditionally optional."
    GROUP
           prtChannelV2Group
    DESCRIPTION
        "This group is unconditionally optional."
    GROUP
            prtAlertTrapGroup
    DESCRIPTION
        "This group is unconditionally optional."
    ::= { prtMIBConformance 3 }
               OBJECT IDENTIFIER ::= { prtMIBConformance 2 }
prtMIBGroups
-- These groups are from RFC 1759 and are applicable to Printer MIB V2
prtGeneralGroup OBJECT-GROUP
    OBJECTS { prtGeneralConfigChanges,
             prtGeneralCurrentLocalization,
             prtGeneralReset, prtCoverDescription,
             prtCoverStatus,
             prtLocalizationLanguage, prtLocalizationCountry,
             prtLocalizationCharacterSet, prtStorageRefIndex,
             prtDeviceRefIndex }
    STATUS current
    DESCRIPTION
        "The general printer group."
    ::= { prtMIBGroups 1 }
prtResponsiblePartyGroup OBJECT-GROUP
    OBJECTS { prtGeneralCurrentOperator, prtGeneralServicePerson }
    STATUS current
    DESCRIPTION
        "The responsible party group contains contact information for
        humans responsible for the printer."
    ::= { prtMIBGroups 2 }
prtInputGroup OBJECT-GROUP
    OBJECTS { prtInputDefaultIndex, prtInputType, prtInputDimUnit,
              prtInputMediaDimFeedDirDeclared,
              prtInputMediaDimXFeedDirDeclared,
             prtInputMediaDimFeedDirChosen,
             prtInputMediaDimXFeedDirChosen, prtInputCapacityUnit,
              prtInputMaxCapacity, prtInputCurrentLevel, prtInputStatus,
Bergman, Lewis and McDonald Expires 10 August 2003 [Page 152]
```

```
prtInputMediaName }
    STATUS current
    DESCRIPTION
        "The input group."
    ::= { prtMIBGroups 3 }
prtExtendedInputGroup OBJECT-GROUP
    OBJECTS { prtInputName, prtInputVendorName, prtInputModel,
              prtInputVersion, prtInputSerialNumber,
              prtInputDescription, prtInputSecurity }
    STATUS current
    DESCRIPTION
        "The extended input group."
    ::= { prtMIBGroups 4 }
prtInputMediaGroup OBJECT-GROUP
    OBJECTS { prtInputMediaWeight, prtInputMediaType,
              prtInputMediaColor, prtInputMediaFormParts }
    STATUS current
    DESCRIPTION
       "The input media group."
    ::= { prtMIBGroups 5 }
prtOutputGroup OBJECT-GROUP
    OBJECTS { prtOutputDefaultIndex, prtOutputType,
              prtOutputCapacityUnit, prtOutputMaxCapacity,
              prtOutputRemainingCapacity, prtOutputStatus }
    STATUS current
    DESCRIPTION
        "The output group."
    ::= { prtMIBGroups 6 }
prtExtendedOutputGroup OBJECT-GROUP
    OBJECTS { prtOutputName, prtOutputVendorName, prtOutputModel,
              prtOutputVersion, prtOutputSerialNumber,
              prtOutputDescription, prtOutputSecurity }
    STATUS current
    DESCRIPTION
        "The extended output group."
    ::= { prtMIBGroups 7 }
prtOutputDimensionsGroup OBJECT-GROUP
    OBJECTS { prtOutputDimUnit, prtOutputMaxDimFeedDir,
              prtOutputMaxDimXFeedDir, prtOutputMinDimFeedDir,
              prtOutputMinDimXFeedDir }
Bergman, Lewis and McDonald Expires 10 August 2003 [Page 153]
```

```
STATUS current
    DESCRIPTION
        "The output dimensions group"
    ::= { prtMIBGroups 8 }
prtOutputFeaturesGroup OBJECT-GROUP
    OBJECTS { prtOutputStackingOrder,
              prtOutputPageDeliveryOrientation, prtOutputBursting,
              prtOutputDecollating, prtOutputPageCollated,
              prtOutputOffsetStacking }
    STATUS current
    DESCRIPTION
        "The output features group."
    ::= { prtMIBGroups 9 }
prtMarkerGroup OBJECT-GROUP
    OBJECTS { prtMarkerDefaultIndex, prtMarkerMarkTech,
              prtMarkerCounterUnit, prtMarkerLifeCount,
              prtMarkerPowerOnCount, prtMarkerProcessColorants,
              prtMarkerSpotColorants, prtMarkerAddressabilityUnit,
              prtMarkerAddressabilityFeedDir,
              prtMarkerAddressabilityXFeedDir, prtMarkerNorthMargin,
              prtMarkerSouthMargin, prtMarkerWestMargin,
              prtMarkerEastMargin, prtMarkerStatus }
    STATUS current
    DESCRIPTION
        "The marker group."
    ::= { prtMIBGroups 10 }
prtMarkerSuppliesGroup OBJECT-GROUP
    OBJECTS { prtMarkerSuppliesMarkerIndex,
              prtMarkerSuppliesColorantIndex, prtMarkerSuppliesClass,
              prtMarkerSuppliesType, prtMarkerSuppliesDescription,
              prtMarkerSuppliesSupplyUnit,
              prtMarkerSuppliesMaxCapacity, prtMarkerSuppliesLevel }
    STATUS current
    DESCRIPTION
        "The marker supplies group."
    ::= { prtMIBGroups 11 }
prtMarkerColorantGroup OBJECT-GROUP
    OBJECTS { prtMarkerColorantMarkerIndex, prtMarkerColorantRole,
              prtMarkerColorantValue, prtMarkerColorantTonality }
    STATUS current
    DESCRIPTION
Bergman, Lewis and McDonald Expires 10 August 2003 [Page 154]
```

```
INTERNET DRAFT
                           Printer MIB V2 10 February 2003
        "The marker colorant group."
    ::= { prtMIBGroups 12 }
prtMediaPathGroup OBJECT-GROUP
    OBJECTS { prtMediaPathDefaultIndex, prtMediaPathMaxSpeedPrintUnit,
              prtMediaPathMediaSizeUnit, prtMediaPathMaxSpeed,
             prtMediaPathMaxMediaFeedDir,
             prtMediaPathMaxMediaXFeedDir,
             prtMediaPathMinMediaFeedDir,
             prtMediaPathMinMediaXFeedDir, prtMediaPathType,
              prtMediaPathDescription, prtMediaPathStatus}
    STATUS current
    DESCRIPTION
        "The media path group."
    ::= { prtMIBGroups 13 }
prtChannelGroup OBJECT-GROUP
    OBJECTS { prtChannelType, prtChannelProtocolVersion,
              prtChannelCurrentJobCntlLangIndex,
              prtChannelDefaultPageDescLangIndex, prtChannelState,
              prtChannelIfIndex, prtChannelStatus
    STATUS current
    DESCRIPTION
        "The channel group."
    ::= { prtMIBGroups 14 }
prtInterpreterGroup OBJECT-GROUP
    OBJECTS { prtInterpreterLangFamily, prtInterpreterLangLevel,
              prtInterpreterLangVersion, prtInterpreterDescription,
              prtInterpreterVersion, prtInterpreterDefaultOrientation,
              prtInterpreterFeedAddressability,
              prtInterpreterXFeedAddressability,
             prtInterpreterDefaultCharSetIn,
             prtInterpreterDefaultCharSetOut, prtInterpreterTwoWay }
    STATUS current
    DESCRIPTION
        "The interpreter group."
    ::= { prtMIBGroups 15 }
prtConsoleGroup OBJECT-GROUP
    OBJECTS { prtConsoleLocalization, prtConsoleNumberOfDisplayLines,
              prtConsoleNumberOfDisplayChars, prtConsoleDisable,
              prtConsoleDisplayBufferText, prtConsoleOnTime,
              prtConsoleOffTime, prtConsoleColor,
Bergman, Lewis and McDonald Expires 10 August 2003 [Page 155]
```

```
prtConsoleDescription }
    STATUS current
    DESCRIPTION
        "The console group."
    ::= { prtMIBGroups 16 }
prtAlertTableGroup OBJECT-GROUP
    OBJECTS { prtAlertSeverityLevel, prtAlertTrainingLevel,
             prtAlertGroup, prtAlertGroupIndex, prtAlertLocation,
             prtAlertCode, prtAlertDescription }
    STATUS current
    DESCRIPTION
        "The alert table group."
    ::= { prtMIBGroups 17 }
prtAlertTimeGroup OBJECT-GROUP
    OBJECTS { prtAlertTime }
    STATUS current
    DESCRIPTION
        "The alert time group. Implementation of prtAlertTime is
        strongly RECOMMENDED."
    ::= { prtMIBGroups 18 }
prtMIB2Groups
               OBJECT IDENTIFIER ::= { prtMIBConformance 4 }
-- These groups are unique to Printer MIB V2
prtAuxiliarySheetGroup OBJECT-GROUP
    OBJECTS { prtAuxiliarySheetStartupPage,
             prtAuxiliarySheetBannerPage }
    STATUS current
    DESCRIPTION
        "The auxiliary sheet group."
    ::= { prtMIBGroups 19 }
prtInputSwitchingGroup OBJECT-GROUP
    OBJECTS { prtInputMediaLoadTimeout, prtInputNextIndex }
    STATUS current
    DESCRIPTION
        "The input switching group."
    ::= { prtMIBGroups 20 }
prtGeneralV2Group OBJECT-GROUP
    OBJECTS { prtGeneralPrinterName, prtGeneralSerialNumber }
    STATUS current
    DESCRIPTION
Bergman, Lewis and McDonald Expires 10 August 2003 [Page 156]
```

```
Printer MIB V2 10 February 2003
        "The general printer group with new v2 objects."
    ::= { prtMIBGroups 21 }
prtAlertTableV2Group OBJECT-GROUP
   OBJECTS { prtAlertCriticalEvents, prtAlertAllEvents }
   STATUS current
   DESCRIPTION
       "The alert table group with new v2 objects."
    ::= { prtMIBGroups 22 }
prtChannelV2Group OBJECT-GROUP
   OBJECTS { prtChannelInformation }
   STATUS current
   DESCRIPTION
       "The channel group with a new v2 object."
    ::= { prtMIBGroups 23 }
prtAlertTrapGroup NOTIFICATION-GROUP
   NOTIFICATIONS { printerV2Alert }
   STATUS current
   DESCRIPTION
       "The alert trap group."
    ::= { prtMIBGroups 24 }
```

END

7. IANA Considerations

INTERNET DRAFT

The initial version the IANA Printer MIB defined in section 5 of this document is to be archived by IANA and subsequently maintained according to the Process specified in section 2.4.1 of this document.

8. Intellectual Property

The IETF takes no position regarding the validity or scope of any intellectual property or other rights that might be claimed to pertain to the implementation or use of the technology described in this document or the extent to which any license under such rights might or might not be available; neither does it represent that it has made any effort to identify any such rights. Information on the IETF's procedures with respect to rights in standards-track and standards-related documentation can be found in RFC 2028. Copies of claims of rights made available for publication and any assurances of licenses to be made available, or the result of an attempt made to obtain a general license or permission for the use of such

Bergman, Lewis and McDonald Expires 10 August 2003 [Page 157]

proprietary rights by implementors or users of this specification can be obtained from the IETF Secretariat.

The IETF invites any interested party to bring to its attention any copyrights, patents or patent applications, or other proprietary rights which may cover technology that may be required to practice this standard. Please address the information to the IETF Executive Director.

9. Internationalization Considerations

See section 2.2.1.1, 'International Considerations'.

10. Security Considerations

There are a number of management objects defined in this MIB module with a MAX-ACCESS clause of read-write and/or read-create. Such

objects may be considered sensitive or vulnerable in some network environments. The support for SET operations in a non-secure environment without proper protection can have a negative effect on network operations. These are the tables and objects and their sensitivity/vulnerability:

```
prtGeneralTable:
```

```
prtGeneralCurrentLocalization - Possible data loss
   prtGeneralReset - Possible data loss
   prtGeneralCurrentOperator - Possible severe inconvenience
   prtGeneralServicePerson - Possible severe inconvenience
   prtInputDefaultIndex - Possible data loss
   prtOutputDefaultIndex - Possible minor inconvenience
   prtMarkerDefaultIndex - Possible minor inconvenience
   prtMediaPathDefaultIndex - Possible minor inconvenience
   prtConsoleLocalization - Possible severe inconvenience
   prtConsoleDisable - Possible severe inconvenience
   prtAuxiliarySheetStartupPage - Possible minor inconvenience
   prtAuxiliarySheetBannerPage - Possible minor inconvenience
   prtGeneralPrinterName - Possible severe inconvenience
   prtGeneralSerialNumber - Possible severe inconvenience
prtInputTable:
   prtInputMediaDimFeedDirDeclared - Possible data loss
   prtInputMediaDimXFeedDirDeclared - Possible data loss
   prtInputMaxCapacity - Possible minor inconvenience
  prtInputCurrentLevel - Possible minor inconvenience
prtInputMediaName - Possible minor inconvenience
   prtInputName - Possible minor inconvenience
```

Bergman, Lewis and McDonald Expires 10 August 2003 [Page 158]

prtInputSecurity - Possible minor inconvenience prtInputMediaWeight - Possible minor inconvenience prtInputMediaType - Possible minor inconvenience prtInputMediaColor - Possible minor inconvenience prtInputMediaFormParts - Possible minor inconvenience prtInputMediaLoadTimeout - Possible minor inconvenience prtInputNextIndex - Possible minor inconvenience prtOutputTable prtOutputMaxCapacity - Possible minor inconvenience prtOutputRemainingCapacity - Possible minor inconvenience prtOutputName - Possible minor inconvenience prtOutputSecurity - Possible minor inconvenience prtOutputMaxDimFeedDir - Possible minor inconvenience prtOutputMaxDimXFeedDir - Possible minor inconvenience prtOutputMinDimFeedDir - Possible minor inconvenience prtOutputMinDimXFeedDir - Possible minor inconvenience prtOutputStackingOrder - Possible minor inconvenience prtOutputPageDeliveryOrientation - Possible minor inconvenience prtOutputBursting - Possible minor inconvenience prtOutputDecollating - Possible minor inconvenience prtOutputPageCollated - Possible minor inconvenience prtOutputOffsetStacking - Possible minor inconvenience prtMarkerSuppliesTable prtMarkerSuppliesMaxCapacity - Possible minor inconvenience prtMarkerSuppliesLevel - Possible minor inconvenience prtChannelTable prtChannelCurrentJobCntlLangIndex - Possible data loss prtChannelDefaultPageDescLangIndex - Possible data loss prtChannelState - Possible minor inconvenience prtChannelIfIndex - Possible minor inconvenience prtInterpreterTable prtInterpreterDefaultOrientation - Possible data loss prtInterpreterDefaultCharSetIn - Possible data loss prtInterpreterDefaultCharSetOut - Possible minor inconvenience prtConsoleDisplayBufferTable prtConsoleDisplayBufferText - Possible minor inconvenience prtConsoleLightTable prtConsoleOnTime - Possible minor inconvenience prtConsoleOffTime - Possible minor inconvenience

SNMP versions prior to SNMPv3 did not include adequate security. Even if the network itself is secure (for example by using IPSec), even then, there is no control as to who on the secure network is allowed to access and GET/SET (read/change/create/delete) the objects in this MIB module.

Bergman, Lewis and McDonald Expires 10 August 2003 [Page 159]

It is RECOMMENDED that implementers consider the security features as provided by the SNMPv3 framework (see [RFC3410], section 8), including full support for the SNMPv3 cryptographic mechanisms (for authentication and privacy).

Further, deployment of SNMP versions prior to SNMPv3 is NOT RECOMMENDED. Instead, it is RECOMMENDED to deploy SNMPv3 and to enable cryptographic security. It is then a customer/operator responsibility to ensure that the SNMP entity giving access to an instance of this MIB module is properly configured to give access to the objects only to those principals (users) that have legitimate rights to indeed GET or SET (change/create/delete) them.

Where the operational capability of the printing device are especially vulnerable or difficult to administer, certain objects within this MIB have been tagged as READ-ONLY, preventing modification. Further, for all READ-WRITE objects within the MIB, the working group has included specific conformance guidelines stating that vendors are free to implement these objects as READ-ONLY. This conformance allowance should cover cases where specific vendor vulnerabilities may differ from product to product. (See conformance section with regards to MIN-ACCESS clauses).

11. Copyright Section

"Copyright (C) The Internet Society 1995, 1997, 2002. All Rights Reserved.

This document and translations of it may be copied and furnished to others, and derivative works that comment on or otherwise explain or assist in its implementation may be prepared, copied, published and distributed, in whole or in part, without restriction of any kind, provided that the above copyright notice and this paragraph are included on all such copies and derivative works. However, this document itself may not be modified in any way, such as by removing the copyright notice or references to the Internet Society or other Internet organizations, except as needed for the purpose of developing Internet standards in which case the procedures for copyrights defined in the Internet Standards process must be followed, or as required to translate it into languages other than English.

The limited permissions granted above are perpetual and will not be revoked by the Internet Society or its successors or assigns.

Bergman, Lewis and McDonald Expires 10 August 2003 [Page 160]

This document and the information contained herein is provided on an "AS IS" basis and THE INTERNET SOCIETY AND THE INTERNET ENGINEERING TASK FORCE DISCLAIMS ALL WARRANTIES, EXPRESS OR IMPLIED, INCLUDING BUT NOT LIMITED TO ANY WARRANTY THAT THE USE OF THE INFORMATION HEREIN WILL NOT INFRINGE ANY RIGHTS OR ANY IMPLIED WARRANTIES OF MERCHANTABILITY OR FITNESS FOR A PARTICULAR PURPOSE.

12. Normative References

Find IETF (Internet Engineering Task Force) RFCs at www.ietf.org. Find IANA (Internet Assigned Numbers Authority) at www.iana.org. Find ISO (International Organization for Standardization) at www.iso.ch. Find PWG (IEEE/ISTO Printer Working Group) at www.pwg.org. [ASCII] ANSI, "Coded Character Set - 7-bit American Standard Code for Information Interchange", ANSI X3.4-1986. [CHARSET] IANA Character Set Registry: http://www.iana.org/assignments/character-sets [CHARMIB] IANA Character Set MIB: http://www.iana.org/assignments/ianacharset-mib [ISO10175] ISO, "Document Printing Application (DPA)", ISO 10175, 1996. [ISO10646] ISO, "Universal Multiple-Octet Coded Character Set (UCS) - Part 1: Architecture and Basic Multilingual Plane", ISO 10646-1, September 2000. ISO, "Universal Multiple-Octet Coded Character Set (UCS) -Part 2: Supplemental Planes", ISO 10646-2, January 2001. [PWGMEDIA] IEEE-ISTO "The Printer Working Group Standard for Media Standardized Names", IEEE-ISTO 5101.1-2002. [RFC1213] McCloghrie & Rose, "Management Information Base for Network Management of TCP/IP-based internets: MIB-II", RFC 1213, 1991. [RFC2026] Bradner, "The Internet Standards Process - Revision 3", RFC 2026, 1996. [RFC2119] Bradner, "Key words for use in RFCs to Indicate

Bergman, Lewis and McDonald Expires 10 August 2003 [Page 161]

Requirement Levels", BCP 14, RFC 2119, March 1997.

- [RFC2277] Alvestrand, "IETF Policy on Character Sets and Languages", BCP 18, RFC 2277, 1998.
- [RFC2279] Yergeau, "UTF-8, a transformation format of ISO 10646", RFC 2279, 1998.
- [RFC2434] Narten & Alvestrand, "Guidelines for Writing an IANA Considerations Section in RFCs", RFC 2434, October 1998.
- [RFC2578] McCloghrie et al, "Structure of Management Information Version 2 (SMIv2)", STD 58, RFC 2578, April 1999.
- [RFC2579] McCloghrie et al, "Textual Conventions for SMIv2", STD 58, RFC 2579, April 1999.
- [RFC2580] McCloghrie et al, "Conformance Statements for SMIv2", STD 58, RFC 2580, April 1999.
- [RFC2790] Waldbusser & Grillo, "Host Resources MIB", RFC 2790, 2000.
- [RFC2863] McCloghrie & Kastenholz, "The Interfaces Group MIB", RFC 2863, June 2000.
- Note to RFC Editor: Insert RFC number 'nnnn' when assigned. [RFCnnnn] Bergman & Lewis, "Printer Finishing MIB", RFC nnnn, 2002.
- 13. Informative References
 - Find IETF (Internet Engineering Task Force) RFCs at www.ietf.org.
 - [APPLEMAC] Apple staff, "Inside MacIntosh: Networking", 1994.
 - [RFC854] Postel & Reynolds, "Telnet Protocol Specification", RFC 854, 1983.
 - [RFC959] Postel & Reynolds, "File Transfer Protocol", RFC 959, 1985.
 - [RFC1179] McLaughlin, "Line printer daemon protocol", RFC 1179, 1990.
 - [RFC1350] Sollins, "The TFTP Protocol (Revision 2)", RFC 1350, 1991.
 - [RFC1945] Berners-Lee et al, "Hypertext Transfer Protocol -

Bergman, Lewis and McDonald Expires 10 August 2003 [Page 162]

HTTP/1.0", RFC 1945, 1996.

- [RFC2246] Dierks & Allen, "The TLS Protocol Version 1.0", RFC 2246, 1999.
- [RFC2396] Berners-Lee et al, "Uniform Resource Identifiers (URI): Generic Syntax", RFC 2396, 1998.
- [RFC2616] Fielding et al, "Hypertext Transfer Protocol HTTP/1.1", RFC 2616, 1999.
- [RFC2821] Klensin, "Simple Mail Transfer Protocol", RFC 2821, 2001.
- [RFC2822] Resnick, "Internet Message Format", RFC 2822, April 2001.
- [RFC2910] Herriot et al, "Internet Printing Protocol/1.1: Encoding and Transport", RFC 2910, 2000.
- [RFC2911] Hastings et al, "Internet Printing Protocol/1.1: Model and Semantics", RFC 2911, 2000.
- [RFC2978] Freed & Postel, "IANA Charset Registration Procedures", BCP 19, RFC 2978, 2000.
- [RFC3232] Reynolds, "Assigned Numbers: RFC 1700 is Replaced by an On-line Database", RFC 3232, January 2002.
- [RFC3285] Gahrns & Hain, "Using Microsoft Word to create Internet Drafts and RFCs", RFC 3285, May 2002.
- [RFC3410] Case, J., Mundy, R., Partain, D. and B. Stewart, "Introduction and Applicability Statements for Internet-Standard Management Framework", RFC 3410, December 2002.

Appendix A - Glossary of Terms

Addressability - On the marker, the number of distinct marking units (pels) per unit of addressability unit that can be set; for example, 300 dots per inch is expressed as 300 per 1000 Thousandths Of Inches and 4 dots per millimeter is 4 per 1000 Micrometers. Addressability is not resolution because marks that are one addressability position apart may not be independently resolvable by the eye due to factors such as gain in the area of marks so they overlap or nearly touch.

Bergman, Lewis and McDonald Expires 10 August 2003 [Page 163]

Alert - A reportable event for which there is an entry in the alert table.

Bin - An output sub-unit which may or may not be removable.

Binary Change Event - An event which comes in pairs; the leading edge event and the trailing edge event. The leading edge event enters a state from which there is only one exit. A binary change event may be critical or non-critical. See unary change event.

Bursting - The process by which continuous media is separated into individual sheets, typically by bursting along pre-formed perforations.

Channel - A term used to describe a single source of data which is presented to a printer. The model that we use in describing a printer allows for an arbitrary number of channels. Multiple channels can exist on the same physical port. This is commonly done over Ethernet ports where EtherTalk, TCP/IP, and SPX/IPX protocols can be supplying different data streams simultaneously to a single printer on the same physical port.

Collation - In multiple copy output, placing the pages from separate copies into separate ordered sets, ready for binding.

Control Language - A data syntax or language for controlling the printer through the print data channel.

Critical Alert - An alert triggered by an event which leads to a state in which printing is no longer possible; the printer is stopped.

Decollating - The process by which the individual parts within a multi-part form are separated and sorted into separate stacks for each part.

Description - Information about the configuration and capabilities of the printer and its various sub-units.

DPA - ISO 10175 Document Printing Application standard. A standard for a client server protocol for a print system, including (1) submitting print jobs to and (2) managing print jobs in a spooler.

Event - A state change in the printer.

Bergman, Lewis and McDonald Expires 10 August 2003 [Page 164]

Group - A collection of objects that represent a type of sub-unit of the printer.

Host Resources MIB - See [RFC2790].

IANA - Internet Assigned Numbers Authority. See [RFC3232].

Idempotent - Idempotence is the property of an operation that results in the same state no matter how many times it is executed (at least once). This is a property that is shared by true databases in which operations on data items only change the state of the data item and do not have other side effects. Because the SNMP data model is that of operations on a database, SNMP MIB objects should be assumed to be idempotent. If a MIB object is defined in a non-idempotent way, the this data model can break in subtle ways when faced with packet loss, multiple managers, and other common conditions.

In order to fulfill the common need for actions to result from SNMP Set operations, SNMP MIB objects can be modeled such that the change in state from one state to another has the side effect of causing an action. It is important to note that with this model, an SNMP operation that sets a value equal to its current value will cause no action. This retains the idempotence of a single command, while allowing actions to be initiated by SNMP SET requests.

Input - A tray or bin from which instances of the media are obtained and fed into the Media Path.

Interpreter - The embodiment of an algorithm that processes a data stream consisting of a Page Description Language (PDL) and/or a Control Language.

Localization - The specification of human language, country, and character set needed to present information to people in their native languages.

Management Application (a.k.a. Manager) - A program which queries and controls one or more managed nodes.

Management Station - A physical computer on which one or more management applications can run.

Media Path - The mechanisms that transport instances of the media from an input, through the marker, possibly through media buffers and

Bergman, Lewis and McDonald Expires 10 August 2003 [Page 165]

duplex pathways, out to the output with optional finishing applied. The inputs and outputs are not part of the Media Path.

Non-critical Alert - An alert triggered by a reportable event which does not lead to a state in which printing is no longer possible; such an alert may lead to a state from which printing may no longer be possible in the future, such as the low toner state or the alert may be pure informational, such as a configuration change at the printer.

Output - A bin or stacker which accepts instances of media that have been processed by a printer.

Page Description Language (PDL) - A data syntax or language for the electronic representation of a document as a sequence of page images.

Printer - A physical device that takes media from an input source, produces marks on that media according to some page description or page control language and puts the result in some output destination, possibly with finishing applied.

Printing - The entire process of producing a printed document from generation of the file to be printed, choosing printing properties, selection of a printer, routing, queuing, resource management, scheduling, and finally printing including notifying the user.

Reportable event - An event that is deemed of interest to a management station watching the printer.

Status - Information regarding the current operating state of the printer and its various sub-units. This is an abstraction of the exact physical condition of the printer.

Sub-mechanism - A distinguishable part of a sub-unit.

Sub-unit - A part of the printer which may be a physical part, such as one of the input sources or a logical part such as an interpreter.

Tray - An input sub-unit which is typically removable.

Unary Change Event - An event that indicates a change of state of the printer, but to a state which is (often) just as valid as the state that was left, and from which no return is necessary. See binary change event.

Bergman, Lewis and McDonald Expires 10 August 2003 [Page 166]

Visible state - The portion of the state of the printer that can be examined by a management application.

Warning - A non-critical alert. See non-critical alert.

Bergman, Lewis and McDonald Expires 10 August 2003 [Page 167]

Appendix B - Media Size Names

The PWG Standardized Media Names specification [PWGMEDIA], section 5 Self Describing Names, contains the currently recommended media size names. This appendix lists the standardized media size names from ISO/IEC 10175 Document Printing Application (DPA), [ISO10175] as presented in RFC 1759. Management applications are encouraged to use the names from the PWG standard. However, many legacy systems exist that use the DPA names and they are presented here for the convenience of developers.

A printer implementing the Printer MIB has no knowledge of these names, however; all media sizes in the MIB are given in terms of media dimensions as the values of prtInputMediaDimFeedDirChosen and prtInputMediaDimXFeedDirChosen.

String name

Description

other

unknown								
na-letter or letter	North American letter size: 8.5 by 11 inches							
na-legal or legal	North American legal size: 8.5 by 14 inches							
na-10x13-envelope	North American 10x13 envelope							
	size: 10 by 13 inches							
na-9x12-envelope	North American 9x12 envelope							
	size: 9 by 12 inches							
na-number-10-envelope	North American number 10 business envelope							
	size: 4.125 by 9.5 inches							
na-7x9-envelope	North American 7x9 size: 7 by 9 inches							
na-9x11-envelope	North American 9x11 size: 9 by 11 inches							
na-10x14-envelope	North American 10x14 envelope							
	size: 10 by 14 inches							
na-number-9-envelope	North American number 9 business envelope							
	size: 3.875 by 8.875 inches							
na-6x9-envelope	North American 6x9 envelope							
	size: 6 by 9 inches							
na-10x15-envelope	North American 10x15 envelope							
	size: 10 by 15 inches							
a	engineering A size 8.5 inches by 11 inches							
b	engineering B size 11 inches by 17 inches							
C	engineering C size 17 inches by 22 inches							
d	engineering D size 22 inches by 34 inches							
е	engineering E size 34 inches by 44 inches							

Bergman, Lewis and McDonald Expires 10 August 2003 [Page 168]

iso-a0	ISO	A0	size:	841	mm	by	1189	mm
iso-al	ISO	A1	size:	594	mm	by	841	mm
iso-a2	ISO	A2	size:	420	mm	by	594	mm
iso-a3	ISO	A3	size:	297	mm	by	420	mm
iso-a4	ISO	A4	size:	210	mm	by	297	mm
iso-a5	ISO	A5	size:	148	mm	by	210	mm
iso-a6	ISO	Aб	size:	105	mm	by	148	mm
iso-a7	ISO	Α7	size:	74	mm	by	105	mm
iso-a8	ISO	A8	size:	52	mm	by	74	mm
iso-a9	ISO	A9	size:	37	mm	by	52	mm
iso-al0	ISO	A10	size:	26	mm	by	37	mm
iso-b0	ISO	в0	size:	1000	mm	by	1414	mm
iso-bl	ISO	В1	size:	707	mm	by	1000	mm
iso-b2	ISO	в2	size:	500	mm	by	707	mm
iso-b3	ISO	В3	size:	353	mm	by	500	mm
iso-b4	ISO	В4	size:	250	mm	by	353	mm
iso-b5	ISO	В5	size:	176	mm	by	250	mm
iso-b6	ISO	вб	size:	125	mm	by	176	mm
iso-b7	ISO	в7	size:	88	mm	by	125	mm
iso-b8	ISO	В8	size:	62	mm	by	88	mm
iso-b9	ISO	в9	size:	44	mm	by	62	mm
iso-b10	ISO	B10	size:	31	mm	by	44	mm
iso-c0	ISO	C0	size:	917	mm	by	1297	mm
iso-cl	ISO	C1	size:	648	mm	by	917	mm
iso-c2	ISO	C2	size:	458	mm	by	648	mm
iso-c3	ISO	C3	size:	324	mm	by	458	mm
iso-c4	ISO	C4	size:	229	mm	by	324	mm
iso-c5	ISO	C5	size:	162	mm	by	229	mm
iso-c6	ISO	C6	size:	114	mm	by	162	mm
iso-c7	ISO	C7	size:	81	mm	by	114	mm
iso-c8	ISO	C8	size:	57	mm	by	81	mm
iso-designated	ISO	Des	ignated	d Long	3			
			size:	110	mm	by	220	mm
jis-b0	JIS	в0	size	1030	mm	by	1456	mm
jis-bl	JIS	В1	size	728	mm	by	1030	mm
jis-b2	JIS	В2	size	515	mm	by	728	mm
jis-b3	JIS	В3	size	364	mm	by	515	mm
jis-b4	JIS	В4	size	257	mm	by	364	mm
jis-b5	JIS	В5	size	182	mm	by	257	mm
jis-b6	JIS	вб	size	128	mm	by	182	mm
jis-b7	JIS	в7	size	91	mm	by	128	mm
jis-b8	JIS	в8	size	64	mm	by	91	mm
jis-b9	JIS	в9	size	45	mm	by	64	mm
jis-b10	JIS	B10	size	32	mm	by	45	mm

Bergman, Lewis and McDonald Expires 10 August 2003 [Page 169]

Appendix C - Media Names

For the convenience of management application developers, this appendix lists the standardized media names from ISO/IEC 10175 Document Printing Application (DPA), [ISO10175]. Management applications that present a dialogue for choosing media may wish to use these names as an alternative to separately specifying, size, color, and/or type. New names may also be created using this format and the names defined in the PWG Standardized Media Names specification [PWGMEDIA].

Using standard media names will mean that a single management application dealing with printers from different vendors and under different system mangers will tend to use the same names for the same media. If selection of media by name is used, the attributes (size, type or color) implied by the name must be explicitly mapped to the appropriate object (prtInputMediaDimFeedDirDeclared, prtInputMediaDimXFeedDirDeclared, prtInputMediaType and prtInputMediaColor) in the MIB. The object prtInputMediaName is intended for display to an operator and is purely descriptive. The value in prtInputMediaName is not interpreted by the printer so using a standard name for this value will not change any of the other media attributes nor will it cause an alert if the media in the input subunit does not match the name.

Simple Name

Descriptor Text

other unknown

iso-a4-white	Specifies the ISO	A4 white medium with
	size: 210 mm by	297 mm as defined in ISO 216
iso-a4-coloured	Specifies the ISO	A4 colored medium with
	size: 210 mm by	297 mm as defined in ISO 216
iso-a4-transparent	Specifies the ISO	A4 transparent medium with
	size: 210 mm by	297 mm as defined in ISO 216
iso-a3-white	Specifies the ISO	A3 white medium with
	size: 297 mm by	420 mm as defined in ISO 216
iso-a3-coloured	Specifies the ISO	A3 colored medium with
	size: 297 mm by	420 mm as defined in ISO 216
iso-a5-white	Specifies the ISO	A5 white medium with
	size: 148 mm by	210 mm as defined in ISO 216
iso-a5-coloured	Specifies the ISO	A5 colored medium with
	size: 148 mm by	210 mm as defined in ISO 216
iso-b4-white	Specifies the ISO	B4 white medium with
	size: 250 mm by	353 mm as defined in ISO 216

Bergman, Lewis and McDonald Expires 10 August 2003 [Page 170]

iso-b4-coloured Specifies the ISO B4 colored medium with size: 250 mm by 353 mm as defined in ISO 216 iso-b5-white Specifies the ISO B5 white medium with size: 176 mm by 250 mm as defined in ISO 216 iso-b5-coloured Specifies the ISO B5 colored medium with size: 176 mm by 250 mm as defined in ISO 216 jis-b4-white Specifies the JIS B4 white medium with size: 257 mm by 364 mm as defined in JIS P0138 jis-b4-coloured Specifies the JIS B4 colored medium with size: 257 mm by 364 mm as defined in JIS P0138 Specifies the JIS B5 white medium with jis-b5-white size: 182 mm by 257 mm as defined in JIS P0138 jis-b5-coloured Specifies the JIS B5 colored medium with size: 182 mm by 257 mm as defined in JIS P0138 The following standard values are defined for North American media: na-letter-white Specifies the North American letter white medium with size: 8.5 inches by 11 inches na-letter-coloured Specifies the North American letter colored medium with size: 8.5 inches by 11 inches na-letter-transparent Specifies the North American letter transparent medium with size: 8.5 inches by 11 inches na-legal-white Specifies the North American legal white medium with size: 8.5 inches by 14 inches na-legal-coloured Specifies the North American legal colored medium with size: 8.5 inches by 14 inches The following standard values are defined for envelopes: Specifies the ISO B5 envelope medium iso-b5-envelope with size: 176 mm by 250 mm as defined in ISO 216 and ISO 269 iso-b4-envelope Specifies the ISO B4 envelope medium with size: 250 mm by 353 mm as defined in ISO 216 Specifies the ISO C4 envelope medium iso-c4-envelope with size: 229 mm by 324 mm as defined in ISO 216 and ISO 269 iso-c5-envelope Specifies the ISO C5 envelope medium with size: 162 mm by 229 mm as defined in ISO 269 iso-designated-long-envelope

Bergman, Lewis and McDonald Expires 10 August 2003 [Page 171]

Specifies the ISO Designated Long envelope medium with size: 110 mm by 220 mm as defined in ISO 269 na-10x13-envelope Specifies the North American 10x13 envelope medium with size: 10 inches by 13 inches na-9x12-envelope Specifies the North American 9x12 envelope medium with size: 9 inches by 12 inches na-number-10-envelope Specifies the North American number 10 business envelope medium with size: 4.125 inches by 9.5 inches na-7x9-envelope Specifies the North American 7x9 inch envelope na-9x11-envelope Specifies the North American 9x11 inch envelope na-10x14-envelope Specifies the North American 10x14 inch envelope na-number-9-envelope Specifies the North American number 9 business envelope 3.875 by 8.875 inches na-6x9-envelope Specifies the North American 6x9 inch envelope na-10x15-envelope Specifies the North American 10x15 inch envelope The following standard values are defined for the less commonly used media (white-only): iso-a0-white Specifies the ISO A0 white medium with size: 841 mm by 1189 mm as defined in ISO 216 iso-al-white Specifies the ISO Al white medium with size: 594 mm by 841 mm as defined in ISO 216 iso-a2-white Specifies the ISO A2 white medium with size: 420 mm by 594 mm as defined in ISO 216 iso-a6-white Specifies the ISO A6 white medium with size: 105 mm by 148 mm as defined in ISO 216 iso-a7-white Specifies the ISO A7 white medium with size: 74 mm by 105 mm as defined in ISO 216 iso-a8-white Specifies the ISO A8 white medium with size: 52 mm by 74 mm

Bergman, Lewis and McDonald Expires 10 August 2003 [Page 172]

as defined in ISO 216 iso-a9-white Specifies the ISO A9 white medium with size: 39 mm by 52 mm as defined in ISO 216 iso-al0-white Specifies the ISO Al0 white medium with size: 26 mm by 37 mm as defined in ISO 216 iso-b0-white Specifies the ISO B0 white medium with size: 1000 mm by 1414 mm as defined in ISO 216 iso-bl-white Specifies the ISO B1 white medium with size: 707 mm by 1000 mm as defined in ISO 216 iso-b2-white Specifies the ISO B2 white medium with size: 500 mm by 707 mm as defined in ISO 216 iso-b3-white Specifies the ISO B3 white medium with size: 353 mm by 500 mm as defined in ISO 216 iso-b6-white Specifies the ISO B6 white medium with size: 125 mm by 176 mm i as defined in ISO 216 iso-b7-white Specifies the ISO B7 white medium with size: 88 mm by 125 mm as defined in ISO 216 iso-b8-white Specifies the ISO B8 white medium with size: 62 mm by 88 mm as defined in ISO 216 iso-b9-white Specifies the ISO B9 white medium with size: 44 mm by 62 mm as defined in ISO 216 iso-b10-white Specifies the ISO B10 white medium with size: 31 mm by 44 mm as defined in ISO 216 jis-b0-white Specifies the JIS B0 white medium with size: 1030 mm by 1456 mm jis-bl-white Specifies the JIS B1 white medium with size: 728 mm by 1030 mm jis-b2-white Specifies the JIS B2 white medium with size: 515 mm by 728 mm jis-b3-white Specifies the JIS B3 white medium with size: 364 mm by 515 mm jis-b6-white Specifies the JIS B6 white medium with size: 257 mm by 364 mm jis-b7-white Specifies the JIS B7 white medium with size:

Bergman, Lewis and McDonald Expires 10 August 2003 [Page 173]

182 mm by 257 mm jis-b8-white Specifies the JIS B8 white medium with size: 128 mm by 182 mm jis-b9-white Specifies the JIS B9 white medium with size: 91 mm by 128 mm jis-bl0-white Specifies the JIS Bl0 white medium with size: 64 mm by 91 mm The following standard values are defined for engineering media: а Specifies the engineering A size medium with size: 8.5 inches by 11 inches b Specifies the engineering B size medium with size: 11 inches by 17 inches Specifies the engineering C size medium with С size: 17 inches by 22 inches d Specifies the engineering D size medium with size: 22 inches by 34 inches Specifies the engineering E size medium with е size: 34 inches by 44 inches

Bergman, Lewis and McDonald Expires 10 August 2003 [Page 174]

Appendix D - Roles of Users

Background

The need for "Role Models" stemmed in large part from the need to understand the importance of any given proposed object for the MIB. Many times the real world need for a proposed object would be debated within the group; the debate would typically result in the need to describe the potential usage of the object in terms of a "live" person performing some type of printing-related task.

Determining the value of a proposed object through identification of the associated human users was found to be so common that a more formalized model was required for consistent analysis. The model describing categories of human-oriented tasks is called "Role Models" in this document.

In developing the Role Models it was necessary to identify the common, primary tasks that humans typically face when interacting with a printer and its related printing system(s). It was expected that certain kinds of tasks would serve to identify the various Role Models.

In presenting the set of Role Models, the set of "Common Print System Tasks" are first presented, followed by the set of Role Model definitions. Finally, a simple matrix is presented in which Role Models and Tasks are cross-compared.

Common Print System Tasks

Upon researching the many tasks encountered by humans in dealing with printers and printing systems, the following were found to be pervasive within any operating environment:

Printer job state - Determine the status of a job without a printer.

Printer capabilities - Determine the current capabilities of a printer, for example, the available media sizes, two-sided printing, a particular type of interpreter, etc.

Printer job submission - Submit a print job to a printer.

Printer job removal - Remove a job from a printer.

Notification of events - Receive notification of the existence of a

Bergman, Lewis and McDonald Expires 10 August 2003 [Page 175]

defined printer event. An event can be of many types, including warnings, errors, job stage completion (e.g., "job done"), etc.

Printer configuration - Query the current configuration of a printer.

Printer consumables - Determine the current state of any and all consumables within a printer.

Print job identification - Determine the identification of a job within a printer.

Internal printer status - Determine the current status of the printer.

Printer identification - Determine the identity of a printer. Printer location - Determine the physical location of a printer.

Local system configuration - Determine various aspects of the current configuration of the local system involved with the operation of a printer.

These "tasks" cover a large spectrum of requirements surrounding the operation of a printer in a network environment. This list serves as the basis for defining the various Role Models described below.

Proposed Role Models

Following is the list of "Role Models" used to evaluate the requirements for any given Printer MIB object. Note that the keyword enclosed in parentheses represents an abbreviation for the particular Role Model in the matrix described later in this document.

User (USER) - A person or application that submits print jobs to the printer; typically viewed as the "end user" within the overall printing environment.

Operator (OP) - A person responsible for maintaining a printer on a day-to-day basis, including such tasks as filling empty media trays, emptying full output trays, replacing toner cartridges, clearing simple paper jams, etc.

Technician (TECH) - A person responsible for repairing a malfunctioning printer, performing routine preventive maintenance, and other tasks that typically require advanced training on the printer internals. An example of a "technician" would be a

Bergman, Lewis and McDonald Expires 10 August 2003 [Page 176]

manufacturer's Field Service representative, or other person formally trained by the manufacturer or similar representative.

System Manager (MGR) - A person responsible for configuration and troubleshooting of components involved in the overall printing environment, including printers, print queues and network connectivity issues. This person is typically responsible for ensuring the overall operational integrity of the print system components, and is typically viewed as the central point of coordination among all other Role Models.

Help Desk (HELP) - A person responsible for supporting Users in their printing needs, including training Users and troubleshooting Users' printing problems.

Asset Manager (AM) - A person responsible for managing an organization's printing system assets (primarily printers). Such a person needs to be able to identify and track the location of printing assets on an ongoing basis.

Capacity Planner (CP) - A person responsible for tracking the usage of printing resources on an ongoing basis for the purpose of planning printer acquisitions and/or placement of printers based on usage trends.

Installer (INST) - A person or application responsible for installing or configuring printing system components on a local system.

Accountant (ACCT) - A person responsible for tracking the usage of printing resources on an ongoing basis for the purpose of charging Users for resources used.

Matrix of Common Print System Tasks and Role Models

To better understand the relationship between the set of defined "Common Print System Tasks" and the various "Role Models," the following matrix is provided.

It is important to recognize that many of the tasks will appear to be applicable to many of the Role Models. However, when considering the actual context of a task, it is very important to realize that often the actual context of a task is such that the Role Model can change.

For example, it is obvious that a "System Manager" must be able to

Bergman, Lewis and McDonald Expires 10 August 2003 [Page 177]

submit print jobs to a printer; however, when submitting a print job, a person identified as a "System Manager" is actually operating in the context of a "User" in this case; hence, the requirement to submit a print job is not listed as a requirement for a System Manager.

Conversely, while a "User" must be able to remove a job previously submitted to a printer, an "Operator" is often expected to be able to remove any print job from any printer; hence, print job removal is a (subtly different) requirement for both the "User" and "Operator" Role Models.

Role Models _____

Requirement Area	USER	OP	TECH	MGR	HELP	AM	CP	INST	ACCT
Print job status	xx	xx	xx	xx	xx				
Printer capabilities	xx			xx	XX				
Print job submission	xx								
Print job removal	xx	xx							
Notification of events		xx	xx						
Printer configuration				xx				xx	
Printer consumables		xx					xx	xx	
Print job identification	n	xx		xx	xx		xx		xx
Internal printer status		xx	xx	xx					
Printer identification		xx	xx	xx	xx	xx	xx	xx	
Printer location							xx		
Local system configurat:	ion			xx				xx	

Appendix E - Overall Printer Status Table

The Status Table establishes a convention for the top 25 printer errors. The table defines a suggested relationship between various printer states and the variables Printer hrDeviceStatus, hrPrinterStatus, hrPrinterDetectedErrorState, prtAlertGroup, prtAlertCode and various sub-unit status variables (prtInputStatus, prtOutputStatus, prtMarkerStatus, prtMediaPathStatus and prtChannelStatus). This table is the recommended implementation of these variables. It is provided to guide implementors of this MIB and users of the MIB by providing a sample set of states and the variable values that are expected to be produced as result of that state. This information supplements that provided in Section 2.2.13.2 "Overall Printer Status". This is not an exhaustive list rather it is a guideline.

The definition of PrtSubUnitStatusTC specifies that SubUnitStatus is an integer that is the sum of 5 distinct values/states: Availability, Critical, Non-Critical, On-line and Transitioning. Thus when a non-critical alert or alerts are present the values for Availability, On-Line and Transitioning will be summed with the Non-Critical Alerts (8) value.

The table was generated in landscape format and is located at ftp://ftp.pwg.org/pub/pwg/pmp/contributions/Top25Errors.pdf.

Bergman, Lewis and McDonald Expires 10 August 2003 [Page 179]

Appendix F - Participants

The Printer MIB Working Group would like to extend a special thank you to the following individuals that put forth a significant effort to review this document and provide numerous suggestions for improvement.

David Harrington . Enterasys Networks Juergen Schoenwaelder . TU Braunschweig Bert Wijnen . Lucent Technologies and IETF Op & Mngmt, Area Director

This version of the Printer MIB would not be possible without the previous work that resulted in RFC 1759. The authors of the Printer MIB version 2 would like to acknowledge the following individuals for their efforts in developing the base for this document. A special recognition is also extended to Steve Waldbusser, who provided significant technical guidance in the development of the architecture of the Printer MIB.

Joel Gyllenskog - Microworks Tom Hastings - Xerox Jay Martin - Underscore, Inc. Ron Smith - Texas Instruments Steve Waldbusser - Lucent Technologies Don Wright - Lexmark Steve Zilles - Adobe

The following people attended at least one meeting of the Printer MIB Working Group for version 2; many attended most meetings.

Ron Bergman - Hitachi Printing Solutions Luis Cubero - Hewlett-Packard Jay Cummings - Novell Andy Davidson - Tektronix Lee Farrell - Canon Tom Hastings - Xerox Scott Isaacson - Novell Binnur Al-Kazily - Hewlett-Packard Rick Landau - Digital Equipment Corporation David Kellerman - Northlake Software Harry Lewis - IBM Pete Loya - Hewlett-Packard Jay Martin - Underscore, Inc. Bob Pentecost - Hewlett-Packard Dave Roach - Unisys

Bergman, Lewis and McDonald Expires 10 August 2003 [Page 180]

Stuart Rowley - Kyocera Bob Setterbo - Adobe Mike Timperman - Lexmark Randy Turner - 2Wire, Inc. Bill Wagner - NETsilicon, Inc. Chris Wellens - Interworking Labs Craig Whittle - Sharp Labs Don Wright - Lexmark Lloyd Young - Lexmark Atsushi Yuki - Kyocera Steve Zilles - Adobe

Authors' Addresses

Ron Bergman (Chairman) Hitachi Printing Solutions America 1757 Tapo Canyon Road Simi Valley, CA 93063-3394 Phone: (805) 578-4421 Email: Ron.Bergman@hitachi-ps.us

Harry Lewis IBM 6300 Diagonal Hwy. Boulder, CO 80301 Phone (303) 924-5337 Email: harryl@us.ibm.com

Ira McDonald High North Inc P.O. Box 221 Grand Marais, MI 49839

Phone: (906) 494-2434 or (906) 494-2697 Email: imcdonald@sharplabs.com

Significant contributors

Ray Casterline Lighthouse Solutions, LLC Phone: (716) 218-9910 Email: RayCasterline@lhsolutions.com

Bergman, Lewis and McDonald Expires 10 August 2003 [Page 181]

Gary Gocek Phone: (585) 223-3826 Email: gary@gocek.org Thomas N. Hastings Xerox Corporation Phone: (310) 333-6413 Email: hastings@cp10.es.xerox.com Scott Isaacson Novell Phone: (801) 861-7366 Email: sisaacson@novell.com Binnur Al-Kazily Hewlett-Packard, Inc. Phone: (208) 396-6372 Email: binnur_al-kazily@hp.com David Kellerman Northlake Software Phone: (503) 228-3383 Email: kellerman@nls.com Matt King Lexmark International Phone: (859) 232-6907 Email: emking@lexmark.com Jay Martin Underscore, Inc. Phone: (603) 889-7000 Email: jkm@underscore.com Mike McKay Novell, Inc. Bob Pentecost Hewlett-Packard Phone: (208) 396-3312 Email: bpenteco@boi.hp.com

Bergman, Lewis and McDonald Expires 10 August 2003 [Page 182]

Stuart Rowley Kyocera Phone: (510) 299-7206 Email: stuart.rowley@kyocera.com Gail Songer Peerless Systems Networking Phone: (650) 569-4414 Email: gsonger@peerless.com Randy Turner 2Wire, Inc. Phone (408) 895-1216 Email: rturner@2wire.com William Wagner NETsilicon, Inc. Phone: (781) 398-4588 Email: bwagner@digprod.com Chris Wellens Interworking Labs Phone: (408) 685-3190 Email: chrisw@iwl.com F.D. Wright Lexmark International Phone: (859) 232-4808 Email: don@lexmark.com Lloyd Young Lexmark International Phone: (859) 232-5150 Email: lpyoung@lexmark.com Stephen N. Zilles Adobe Systems, Inc. Phone: (415) 962-4766 Email: szilles@mv.us.adobe.com

Bergman, Lewis and McDonald Expires 10 August 2003 [Page 183]