Printer MIB Working Group [Request for Comments: XXXX] [Obsoletes: RFC 1759] [Target Category: Standards Track] Ron Bergman Hitachi Printing Solutions Harry Lewis IBM Corp. Ira McDonald High North Inc 8 October 2002

Expires 8 April 2003

Printer MIB v2 <draft-ietf-printmib-mib-info-13.txt>

Status of this Memo

This document is an Internet-Draft and is in full conformance with all provisions of Section 10 of RFC 2026 [RFC2026].

Internet-Drafts are working documents of the Internet Engineering Task Force (IETF), its areas, and its working groups. Note that other groups may also distribute working documents as Internet-Drafts.

Internet-Drafts are draft documents valid for a maximum of six months and may be updated, replaced, or made obsolete by other documents at any time. It is inappropriate to use Internet-Drafts as reference material or to cite them other than as "work in progress."

To learn the current status of any Internet-Draft, please check the "lid-abstracts-txt" listing contained in the Internet-Drafts Shadow Directories on ftp.is.co.za (Africa), nic.nordu.net (Europe), munnari.oz.au (Pacific Rim), ftp.ietf.org (US East Coast), or ftp.isi.edu (US West Coast).

For tips on printing this document or on modifying the original Microsoft Word source document, see [RFC3285].

Copyright Notice

Copyright (C) The Internet Society (2002). All Rights Reserved.

Abstract

This document provides definitions of models and manageable objects for printing environments. The objects included in this MIB apply to physical, as well as logical entities within a printing device. This

Bergman, Lewis and McDonald

[Page 1]

document obsoletes RFC 1759.

Table of Contents

Status of this Memo1
Abstract1
1. Introduction
1.1 Network Printing Environment4
1.2 Printer Device Overview5
1.3 Categories of Printer Information6
1.3.1 Descriptions
1.3.2 Status
1.3.3 Alerts
1.4 The SNMP Management Framework7
1.5 Requirement Levels8
2. Printer Model
2.1 Overview of the Printer Model11
2.2 Printer Sub-Units11
2.2.1 General Printer11
2.2.1.1 International Considerations
2.2.2 Inputs
2.2.3 Media
2.2.4 Outputs
2.2.5 Finishers
2.2.6 Markers14
2.2.7 Media Paths14
2.2.8 System Controller15
2.2.9 Interfaces15
2.2.10 Print Job Delivery Channels15
2.2.11 Interpreters
2.2.12 Console
2.2.13 Alerts
2.2.13.1 Status and Alerts17
2.2.13.2 Overall Printer Status
2.2.13.2.1 Host Resources MIB Printer Status
2.2.13.2.2 Sub-unit Status
2.2.13.3 Alert Tables24
2.2.13.4 Alert Table Management24
2.3 Read-Write Objects
2.4 Enumerations
2.4.1 Registering Additional Enumerated Values
3. Groups from other MIB Specifications
3.1 System Group
3.2 System Controller

3.3 Interface Group objects	.29
3.3.1 Interface Types	
4. Differences from RFC 1759	
5. The IANA Printer MIB	
6. The Printer MIB	
Textual conventions for this MIB module	
The General Printer Group	
The Responsible Party group	
The Auxiliary Sheet Group	
Administrative section (The General V2 Group)	
General alert table section (Alert Table V2 Group)	
The Cover Table	
The Localization Table	
The System Resources Tables	
The Input Group	
The Extended Input Group	
The Input Media Group	
The Input Switching Group	
The Output Group	
The Extended Output Group	
The Output Dimensions Group	
The Output Features Group	
The Marker Group	
The Marker Supplies Group	
The Marker Colorant Group	
The Media Path Group	
The Print Job Delivery Channel Group	
The Interpreter Group	
The Console Group	
The Alerts Group	
Conformance Information	
7. IANA Considerations	
8. Internationalization Considerations	
9. Security Considerations	
10. Copyright Section	
11. Normative References	
12. Informative References	
Appendix A - Glossary of Terms	
Appendix B - Media Size Names	
Appendix C - Media Names	
Appendix D - Roles of Users	
Appendix E - Overall Printer Status Table	
Appendix F - Participants	
Authors' Addresses	179

Bergman, Lewis and McDonald Expires 8 April 2003 [Page 3]

1. Introduction

1.1 Network Printing Environment

The management of producing a printed document, in any computer environment, is a complex subject. Basically, the task can be divided into two overlapping pieces, the management of printing and the management of the printer. Printing encompasses the entire process of producing a printed document from generation of the file to be printed, selection of a printer, choosing printing properties, routing, queuing, resource management, scheduling, and final printing including notifying the user. Most of the printing process is outside the scope of the model presented here; only the management of the printer is covered.

Bergman, Lewis and McDonald Expires 8 April 2003 [Page 4]

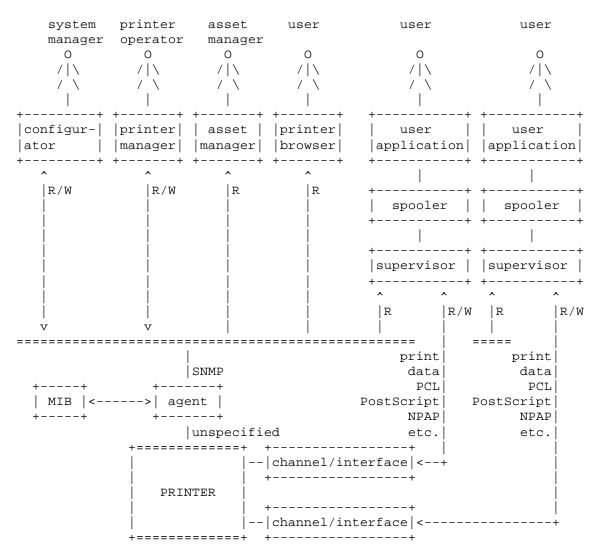


Figure 1 - One Printer's View of the Network

1.2 Printer Device Overview

A printer is the physical device that takes media from an input source, produces marks on that media according to some page description or page control language and puts the result in some output destination, possibly with finishing applied. Printers are complex devices that consume supplies, produce waste and may have

Bergman, Lewis and McDonald Expires 8 April 2003 [Page 5]

mechanical problems. In the management of the physical device the description, status and alert information concerning the printer and its various subparts has to be made available to the management application so that it can be reported to the end user, key operators for the replenishment of supplies or the repair or maintenance of the device. The information needed in the management of the physical printer and the management of a printing job overlap highly and many of the tasks in each management area require the same or similar information.

1.3 Categories of Printer Information

Information about printers is classified into three basic categories: descriptions, status and alerts.

1.3.1 Descriptions

Descriptions convey information about the configuration and capabilities of the printer and its various sub-units. This information is largely static information and does not generally change during the operation of the system but may change as the printer is repaired, reconfigured or upgraded. The descriptions are one part of the visible state of the printer where state means the condition of being of the printer at any point in time.

1.3.2 Status

Status is the information regarding the current operating state of the printer and its various sub-units. Status is the rest of the visible state of the printer. As an example of the use of status, a management application must be able to determine if the various subunits are ready to print or are in some state that prevents printing or may prevent printing in the future.

1.3.3 Alerts

An Alert is the representation of a reportable event in the printer. An event is a change in the state of the printer. Some of those state changes are of interest to a management application and are therefore reportable. Typically, these are the events that affect the printer's ability to print. Alerts usually occur asynchronously to the operation of the computer system(s) to which the printer is attached. For convenience below, "alert" will be used for both the event caused by a change in the printer's state and for the representation of that event.

Bergman, Lewis and McDonald Expires 8 April 2003 [Page 6]

Printer MIB V2 8 October 2002

Alerts can be classified into two basic categories, critical and noncritical. A critical alert is one that is triggered by entry into a state in which the printer is stopped and printing can not continue until the condition that caused the critical alert is eliminated. "Out of paper", "toner empty" and "output bin full" are examples of critical alerts. Non-critical alerts are triggered by those events that enter a state in which printing is not stopped. Such a noncritical state may, at some future time, lead to a state in which printing may be stopped. Examples of these kinds of non-critical alerts are "input media low", "toner low" and "output bin nearly full". Or, a non-critical alert may simply provide information, such as signaling a configuration changed in the printer.

Description, status and alert information about the printer can be thought of as a database describing the printer. The management application for a printer will want to view the printer data base differently depending on how and for what purposes the information in the database is needed.

1.4 The SNMP Management Framework

The SNMP Management Framework presently consists of five major components:

- o An overall architecture, described in RFC 2571 [RFC2571].
- o Mechanisms for describing and naming objects and events for the purpose of management. The first version of this Structure of Management Information (SMI) is called SMIv1 and described in STD 16, RFC 1155 [RFC1155], STD 16, RFC 1212 [RFC1212] and RFC 1215 [RFC1215]. The second version, called SMIv2, is described in STD 58, RFC 2578 [RFC2578], STD 58, RFC 2579 [RFC2579] and STD 58, RFC 2580 [RFC2580].
- o Message protocols for transferring management information. The first version of the SNMP message protocol is called SNMPv1 and described in STD 15, RFC 1157 [RFC1157]. A second version of the SNMP message protocol, which is not an Internet standards track protocol, is called SNMPv2c and described in RFC 1901 [RFC1901] and RFC 1906 [RFC1906]. The third version of the message protocol is called SNMPv3 and described in RFC 1906 [RFC1906], RFC 2572 [RFC2572] and RFC 2574 [RFC2574].
- o Protocol operations for accessing management information. The

Bergman, Lewis and McDonald Expires 8 April 2003 [Page 7]

first set of protocol operations and associated PDU formats is described in STD 15, RFC 1157 [RFC1157]. A second set of protocol operations and associated PDU formats is described in RFC 1905 [RFC1905].

o A set of fundamental applications described in RFC 2573 [RFC2573] and the view-based access control mechanism described in RFC 2575 [RFC2575].

A more detailed introduction to the current SNMP Management Framework can be found in RFC 2570 [RFC2570].

Managed objects are accessed via a virtual information store, termed the Management Information Base or MIB. Objects in the MIB are defined using the mechanisms defined in the SMI.

This memo specifies a MIB module that is compliant to the SMIv2. A MIB conforming to the SMIv1 can be produced through the appropriate translations. The resulting translated MIB must be semantically equivalent, except where objects or events are omitted because no translation is possible (use of Counter64). Some machine readable information in SMIv2 will be converted into textual descriptions in SMIv1 during the translation process. However, this loss of machine readable information is not considered to change the semantics of the MTB.

1.5 Requirement Levels

The key words "MUST", "MUST NOT", "REQUIRED", "SHALL", "SHALL NOT", "SHOULD", "SHOULD NOT", "RECOMMENDED", "MAY", and "OPTIONAL" in this document are to be interpreted as described in [RFC2119].

Compliant implementations must follow this specification.

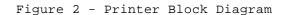
2. Printer Model

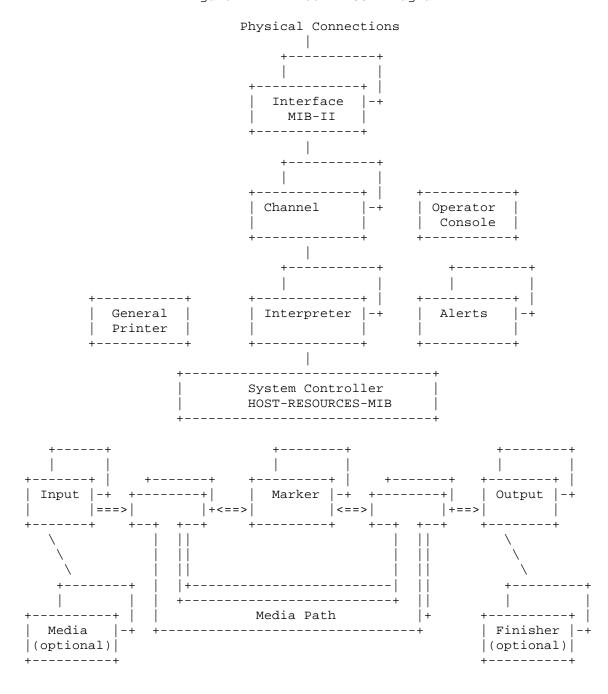
In order to accomplish the management of the printer, an abstract model of the printer is needed to represent the sub-units from which the printer is composed. A printer can be described as consisting of 13 types of sub-units. It is important to note that the sub-units of a printer do not necessarily relate directly to any physically identifiable mechanism. Sub-units can also be a set of definable logical processes, such as interpreters for page description languages or command processors that set various operating modes of the printer.

Bergman, Lewis and McDonald Expires 8 April 2003 [Pa	age 8]
--	--------

Figure 2 shows a block diagram of the printer and its basic 13 subunits.

Bergman, Lewis and McDonald Expires 8 April 2003 [Page 9]





Bergman, Lewis and McDonald Expires 8 April 2003 [Page 10]

2.1 Overview of the Printer Model

The model has three basic parts: (1) the flow of a print file into an interpreter and onto the marker, (2) the flow of media through the marker and (3) the auxiliary sub-units that control and facilitate the two prior flows. The flow of the print data comes through a physical connection on which some form of transport protocol stack is running. The data provided by the transport protocol (interface) appears on a channel, which is the input to an interpreter. The interpreter converts the print data into a form suitable for marking on the media.

The media resides in Input sub-units from which the media is selected and then transported via a Media Path first to a Marking sub-unit and then onto an Output sub-unit with (optionally) some finishing operations being performed. The auxiliary sub-units facilitate control of the printer, inquiry/control of the operator panel, reporting of alerts and the adaptation of the printer to various natural languages and characters sets. All the software sub-units run on the System Controller that represents the processor, memory and storage systems of the Printer. Each of the sub-units is discussed in more detail below.

All of the sub-units other than the Alerts report only state information, either a description or a status. The Alerts sub-unit reports event information.

2.2 Printer Sub-Units

A printer is composed of 13 types of sub-units, called groups. The following sections describe the different types of sub-units.

2.2.1 General Printer

The general printer sub-unit is responsible for the overall control and status of the printer. There is exactly one general printer subunit in a printer. The General Printer Group in the model represents the general printer sub-unit. In addition to the providing the status of the whole printer and allowing the printer to be reset, this Group provides information on the status of the packaging of the printer, in particular, the covers. The general printer sub-unit is usually implemented on the system controller.

Bergman, Lewis and McDonald Expires 8 April 2003 [Page 11]

2.2.1.1 International Considerations

The localization portion of the general printer sub-unit is responsible for identifying the natural language, country, and character set in which certain character strings are expressed in this MIB. Character sets are identified in this MIB using the IANACharset textual convention imported from the IANA Character Set MIB [CHARMIB].

There may be one or more localizations supported per printer. The available localizations are specified in the Localization table. Localization SHOULD only be performed on string objects which are named 'xxxDescription' (sub-unit descriptions) or 'prtConsoleDisplayBufferText' (local console text).

The agent SHALL return all other character strings in coded character sets in which code positions 0-127 (decimal) are US-ASCII [ASCII]. The agent SHOULD return all other character strings in the UTF-8 [RFC2279] transform of ISO 10646 [ISO10646], to conform with the IETF Policy on Character Sets and Languages [RFC2277]. Control codes (code positions 0-31 and 127 decimal) SHALL NOT be used unless specifically required in the DESCRIPTION of an object.

The character set portion of the general printer Localization table is responsible for identifying the possible character sets for the operator console, and network management requests for display objects. There may be one or more character sets per printer. Default coded character sets for interpreter unit and output octets are described in the interpreter sub-unit by prtInterpreterDefaultCharSetIn and prtInterpreterDefaultCharSetOut. These input/output character sets may be overridden by commands in the interpreter language itself.

2.2.2 Inputs

Input sub-units are mechanisms that feed media to be marked on into the printer. A printer contains one or more input sub-units. The Input Group in the model represents these. The model does not distinguish fixed input bins from removable trays, except to report when a removable tray has been removed.

There are as many input sub-units as there are distinctly selectable input "addresses". For example, if one tray has both a manual and auto feeding option, then this is two input sub-units if these two sources can be (must be) separately selected. However, the above

Bergman, Lewis and McDonald Expires 8 April 2003 [Page 12]

would be considered one input sub-unit if putting a sheet in the manual feed slot overrides feeding from the contents of the tray. In the second case there is no way to separately select or address the manual feed slot.

2.2.3 Media

An input sub-unit can hold one or more instances of the media on which marking is to be done. Typically, there is a large set of possible media that can be associated with an input. The Media Group is an extension of the Input Group, which represents media in an input sub-unit. The Media Group only describes the current contents of each input and not the possible content of the input sub-unit.

2.2.4 Outputs

Output sub-units are mechanisms that receive media that has been marked on. The Output Group in the model represents the one or more output mechanisms contained by a printer. The model does not distinguish fixed output bins from removable output bins, except to report when a removable bin has been removed.

There are as many output sub-units as there are distinctly selectable output "addresses". Output sub-units can be addressed in two different ways: (1) as a set of "mailboxes" which are addressed by a specific mailbox selector such as a bin number or a bin name, or (2) as a set of "slots" into which multiple copies are collated. Sometimes both modes of using the output sub-units can be used on the same printer. All that is important from the viewpoint of the model is that the output units can be separately selected.

2.2.5 Finishers

A finisher is a sub-unit that performs some operations on the media other than marking. The Finisher Group in the model represents the finisher sub-units. Some examples of finishing processes are stapling, punching, binding, inserting, or folding. Finishing processes may have supplies associated with the process. Stapling, binding, and punching are examples of processes that have supplies. A printer may have more than one finishing sub-unit and each finishing sub-unit may be associated with one or more output sub-units. Finishers are described in the companion Finisher MIB [RFCnnnn]. Note to RFC Editor: Insert RFC number 'nnnn' when assigned.

The model does not specify the exact interaction and sequencing

Bergman, Lewis and McDonald Expires 8 April 2003 [Page 13]

between an output device and its associated finisher. It depends on the type of finishing process and the exact implementation of the printer system. This standard allows for the logical association of a finishing process with an output device but does not put any restrictions on the exact sequence or interaction with the associated output device. The output and finisher sub-units may or may not be separate identifiable physical mechanisms depending on the exact implementation of a printer. In addition, a single output device may be associated with multiple finishing sub-units and a single finishing sub-unit may be associated with multiple output devices.

2.2.6 Markers

A marker is the mechanism that produces marks on the print media. The Marker Group in the model represents the marker sub-units and their associated supplies. A printer can contain one or more marking mechanisms. Some examples of multiple marker sub-units are a printer with separate markers for normal and magnetic ink or an imagesetter that can output to both a proofing device and final film. Each marking device can have its own set of characteristics associated with it, such as marking technology and resolution.

In this model the marker sub-unit is viewed as very generalized and encompasses all aspects of a marking process. For example, in a xerographic process, the marking process as well as the fusing process would be included in the generalized concept of the marker. With the generalized concept of a marking process, the concept of multiple marking supplies associated with a single marking sub-unit results. For example, in the xerographic process, there is not only a supply of toner, but there can also be other supplies such as a fuser supply (e.g., fuser oil) that can be consumed and replaced separately. In addition there can be multiple supplies of toner for a single marker device, as in a color process.

2.2.7 Media Paths

The media paths encompass the mechanisms in the printer that move the media through the printer and connect all other media related subunits: inputs, outputs, markers and finishers. A printer contains one or more media paths. The Media Path Group in the model represents these. The Media Path group has some objects that apply to all paths plus a table of the separate media paths.

In general, the design of the media paths determines the maximum speed of the printer as well as the maximum media size that the

Bergman, Lewis and McDonald Expires 8 April 2003 [Page 14] printer can handle. Media paths are complex mechanisms and can contain many different identifiable sub-mechanisms such as media movement devices, media buffers, duplex units and interlocks. Not all of the various sub-mechanisms reside on every media path. For example, one media path may provide printing only on one surface of the media (a simplex path) and another media path may have a submechanism that turns the media over and feeds it a second time through the marker sub-unit (a duplex path). The duplex path may even have a buffer sub-mechanism that allows multiple copies of the obverse side to be held before the reverse side of all the copies is marked.

2.2.8 System Controller

The System Controller is the sub-unit upon which the software components of the Printer run. The Host Resources MIB [RFC2790] represents the System Controller in the model. The Host Resources MIB allows for the specification of the processor(s), memory, disk storage, file system and other underlying sub-mechanisms of the printer. The controller can range from simple single processor systems to multiprocessor systems. In addition, controllers can have a full range of resources such as hard disks. The printer is modeled to have one system controller even though it may have more than one processor and multiple other resources associated with it.

2.2.9 Interfaces

An interface is the communications port and associated protocols that are responsible for the transport of data to the printer. A printer has one or more interface sub-units. The interfaces are represented by the Interfaces Group of MIB-II [RFC1213], [RFC2863]. Some examples of interfaces are serial ports (with little or no protocol) and Ethernet ports on which one might run Internet IP, Novell IPX, etc.

2.2.10 Print Job Delivery Channels

The print job delivery channel sub-units identify the independent sources of print data (here print data is the information that is used to construct printed pages and may have both data and control aspects). A printer may have one or more channels. The channel subunits are represented by the Print Job Delivery Channel Group in the Model. The electronic path typically identifies each channel and service protocol used to deliver print data to the printer. A channel sub-unit may be independently enabled (allowing print data to flow) or disabled (stopping the flow of print data). It has a current

Bergman, Lewis and McDonald Expires 8 April 2003 [Page 15]

Control Language that can be used to specify which interpreter is to be used for the print data and to query and change environment variables used by the interpreters (and SNMP). There is also a default interpreter that is to be used if an interpreter is not explicitly specified using the Control Language. Print Job Delivery Channel sub-units can, and usually are, based on an underlying interface.

2.2.11 Interpreters

The interpreter sub-units are responsible for the conversion of a description of intended print instances into images that are to be marked on the media. A printer may have one or more interpreters. The Interpreter Group in the Model represents the interpreter sub-units. Each interpreter is generally implemented with software running on the System Controller sub-unit. The Interpreter Table has one entry per interpreter where the interpreters include both Page Description Language (PDL) Interpreters and Control Language Interpreters.

2.2.12 Console

Many printers have a console on the printer, the operator console that is used to display and modify the state of the printer. The console can be as simple as a few indicators and switches or as complicated as full screen displays and keyboards. There can be at most one such console. The Console Group in the model represents this console sub-unit. Although most of the information displayed there is also available in the state of the printer as represented by the various Groups, it is useful to be able to query and modify the operator console remotely. For example, a management application might like to display to its user the current message on the operator console of the remote printer or the management application user might like to modify the current message on the operators console of the remote printer. As another example, one might have a remote application that puts up a pseudo console on a workstation screen. Since the rules by which the printer state is mapped onto the console and vice versa are not standardized, it is not possible to reproduce the console state or the action of console buttons and menus. Therefore, the Console Group provides access to the console. The operator console is usually implemented on the system controller with additional hardware for input and display.

2.2.13 Alerts

The alert sub-unit is responsible for detecting reportable events,

Bergman, Lewis and McDonald Expires 8 April 2003 [Page 16]

making an entry in the alert table and, if and only if the event is a critical event, initiating a trap. The exception to this rule is when the "alertRemovalofBinaryChangeEntry" trap is generated. The alert sub-unit is represented by the Alerts Group and, in particular, the Alert Table. This table contains information on the severity, subunit, and detailed location within the sub-unit, alert code and description of each alert that is currently active within the printer. Each reportable event causes an entry to be made in the Alert Table.

2.2.13.1 Status and Alerts

Summary information about the state of the printer is reported at three separate levels: (1) The status of the printer as a whole is reported in the Host Resources MIB, (2) The status of various subunits is reported in the principle table of the Group that represents the sub-unit, and (3) Alert codes are reported in the Alert Table.

2.2.13.2 Overall Printer Status

Of the many states a printer can be in, certain states are more "interesting" because of the distinct actions they are likely to provoke in the administrator. These states may be applied to the printer as a whole, or to a particular sub-unit of the printer. These named states are:

Non Critical Alert Active - For the printer this means that one or more sub-units have a non-critical alert active. For a sub-unit, this means that the sub-unit has a non-critical alert active.

Critical Alert Active - For the printer this means that one or more sub-units have a critical alert active. For a sub-unit, this means that the sub-unit has a critical alert active.

Unavailable - The printer or sub-unit is unavailable for use (this is the same as "broken" or "down" in other terminology). A trained service person is typically necessary to make it available.

Moving on-line or off-line - The printer is either off-line, in the process of moving off-line or moving back on-line. For example, on printers with motorized hoppers, reloading paper involves a transition to off-line to open the paper bin, filling the hopper and, finally, a transition back to on-line as the paper bin is repositioned for printing.

Bergman, Lewis and McDonald Expires 8 April 2003 [Page 17]

INTERNET DRAFT Printer MIB V2 8 October 2002

Standby - The printer or sub-unit is not immediately available but can accept new instructions.

Available - The printer or subunit is functioning normally.

Idle - The printer or subunit is immediately available.

Active - The printer or subunit is performing its primary function.

Busy - The printer or subunit is performing a function (not necessarily its primary function) and is not immediately available for its primary function.

The Host Resources MIB [RFC2790] provides three status objects that can be used to describe the status of a printer: (1) hrDeviceStatus in the entry in the hrDeviceTable; (2) hrPrinterStatus in the hrPrinterTable; and (3) hrPrinterDetectedErrorState in the hrPrinterTable. These objects describe many of the states that a printer can be in. The following table shows how the values of the three printer-related objects in the Host Resources MIB relate to the states named above:

Bergman, Lewis and McDonald Expires 8 April 2003 [Page 18]

Printer Status	hrDeviceStatus	hrPrinterStatus	hrPrinterDetected- ErrorState		
Idle	running(2)	idle(3)	none set		
Busy/ Active	running(2)	printing(4)			
Non Critical Alert Active	warning(3)	<pre>idle(3) or printing(4)</pre>	could be: lowPaper, lowToner, or serviceRequested		
Critical Alert Active	down(5)	other(1)	could be: jammed, noPaper, noToner, coverOpen, or serviceRequested		
Unavailable	down(5)	other(1)			
Moving off- line	<pre>warning(3)</pre>	idle(3) or printing(4)	offline		
Off-line	down(5)	other(1)	offline		
Moving on-line	down(5)	warmup(5)			
Standby	running(2)	other(1)			

These named states are only a subset of the possible states - they are not an exhaustive list of the possible states. Nevertheless, several things should be noted. When using these states, it is not possible to detect when both critical and non-critical alerts are pending - if both are pending, the Critical Alert Active state will prevail. In addition, a printer in the Standby state will be represented in the Host Resources MIB with a device status of running(2) and a printer status of other(1), a set of states that don't uniquely distinguish this important printer state.

Detailed status per sub-unit is reported in the sub-unit status fields.

2.2.13.2.1 Host Resources MIB Printer Status

For completeness, the definitions of the Printer Status objects of the Host Resources MIB [RFC2790] are given below:

Bergman, Lewis and McDonald Expires 8 April 2003 [Page 19]

```
hrDeviceStatus OBJECT-TYPE
   SYNTAX INTEGER {
              unknown(1),
              running(2),
              warning(3),
              testing(4),
              down(5)
         }
    ACCESS read-only
    STATUS mandatory
    DESCRIPTION
```

"The current operational state of the device described by this row of the table. A value unknown(1) indicates that the current state of the device is unknown. running(2) indicates that the device is up and running and that no unusual error conditions are known. The warning(3) state indicates that agent has been informed of an unusual error condition by the operational software (e.g., a disk device driver) but that the device is still 'operational'. An example would be high number of soft errors on a disk. A value of testing(4), indicates that the device is not available for use because it is in the testing state. The state of down(5) is used only when the agent has been informed that the device is not available for any use." ::= { hrDeviceEntry 5 }

Bergman, Lewis and McDonald Expires 8 April 2003 [Page 20]

```
hrPrinterStatus OBJECT-TYPE
    SYNTAX INTEGER {
            other(1),
             unknown(2),
             idle(3),
            printing(4),
            warmup(5)
         }
   ACCESS read-only
    STATUS mandatory
    DESCRIPTION
    "The current status of this printer device. When in the
    idle(3), printing(4), or warmup(5) state, the corresponding
    hrDeviceStatus should be running(2) or warning(3). When in
    the unknown(2) state, the corresponding hrDeviceStatus
    should be unknown(1)."
    ::= { hrPrinterEntry 1 }
```

Bergman, Lewis and McDonald Expires 8 April 2003 [Page 21]

hrPrinterDetectedErrorState OBJECT-TYPE SYNTAX OCTET STRING (0..128) ACCESS read-only STATUS mandatory DESCRIPTION "This object represents any error conditions detected by the printer. The error conditions are encoded as an OCTET STRING with the following definitions:

Condition Bit #

lowPaper	0
noPaper	1
lowToner	2
noToner	3
door0pen	4
jammed	5
offline	6
serviceRequested	7
inputTrayMissing	8

-	-	<u> </u>	
output	FrayMiss	sing	9
marker	SupplyMi	issing	10
output	VearFull	L	11
outputH	Full		12
inputTr	cayEmpty	7	13
overdue	Prevent	Maint	14

Bit # 15 is not assigned.

If multiple conditions are currently detected and the hrDeviceStatus would not otherwise be unknown(1) or testing(4), the hrDeviceStatus shall correspond to the worst state of those indicated, where down(5) is worse than warning(3), which is worse than running(2).

Bits are numbered starting with the most significant bit of the first byte being bit 0, the least significant bit of the first byte being bit 7, the most significant bit of the second byte being bit 8, and so on. A one bit encodes that the condition was detected, while a zero bit encodes that the condition was not detected.

This object is useful for alerting an operator to specific warning or error conditions that may occur, especially those requiring human intervention."

Bergman, Lewis and McDonald Expires 8 April 2003 [Page 22]

Printer MIB V2 8 October 2002

::= { hrPrinterEntry 2 }

2.2.13.2.2 Sub-unit Status

Sub-unit status is reported in the entries of the principle table in the Group that represents the sub-unit. For sub-units that report a status, there is a status column in the table and the value of this column is always an integer formed in the following way.

The SubUnitStatus is an integer that is the sum of 5 distinct values, Availability, Non-Critical, Critical, On-line, and Transitioning. These values are:

Availability

value

Available and Idle Available and Standby Available and Active Available and Busy Unavailable and OnRequest Unavailable because Broken Unknown	0 2 4 6 1 3 5	000'b 010'b 100'b 110'b 001'b 001'b 101'b						
Non-Critical								
No Non-Critical Alerts Non-Critical Alerts	0 8							
Critical								
No Critical Alerts Critical Alerts	0 16							
On-Line								
State is On-Line State is Off-Line	0 32							
Twongitioning								

Transitioning

At intended state 0 Transitioning to intended state 64

For example, an input (tray) that jammed on the next to the last page may show a status of 27 (unavailable because broken (3) + a critical

Bergman, Lewis and McDonald Expires 8 April 2003 [Page 23] state (16), jammed, and a noncritical state (8), low paper).

2.2.13.3 Alert Tables

The Alert Group consists of a single table in which all active alerts are represented. This section provides an overview of the table and a description of how it is managed. The basic content of the alert table is the severity (critical or non-critical) of the alert, the Group and entry where a state change caused the alert, additional information about the alert (a more detailed location, an alert code, and a description), and an indication of the level of training needed to service the alert.

The Alert Table contains some information that is redundant, for example that an event has occurred, and some information that is only represented in the Alert Table, for example the additional information. A single table was used because a single entry in a group could cause more than one alert, for example paper jams in more than one place in a media path. Associating the additional information with the entry in the affected group would only allow one report where associating the additional information with the alert makes multiple reports possible. Every time an alert occurs in the printer, the printer makes one or more entries into the Alert Table. The printer determines if an event is to be classified as critical or non-critical. If the severity of the Alert is "critical", the printer sends a trap or event notification to the host indicating that the table has changed. Whether or not a trap is sent, the management application is expected to poll the printer on a regular basis and to read and parse the table to determine what conditions have changed, in order to provide reliable information to the management application user.

2.2.13.4 Alert Table Management

The alert tables are sparsely populated tables. This means the tables will only contain entries of the alerts that are currently active and the number of rows, or entries in the table will be dynamic. More than one event can be added or removed from the event tables at a time depending on the implementation of the printer.

There are basically two kinds of events that produce alerts: binary change events and unary change events. Binary change events come in pairs: the leading edge event and the trailing edge event. The leading edge event enters a state from which there is only one exit; for example, going from running to stopped with a paper jam. The only

Bergman, Lewis and McDonald Expires 8 April 2003 [Page 24]

exit from this state is fixing the paper jam and it is clear when that is accomplished. The trailing edge event exits the state that was entered by the leading edge event. In the example above, fixing the paper jam is the trailing edge event.

It is relatively straightforward to manage binary change events in the Alert Table. Only the leading edge event makes an entry in the alert table. This entry persists in the Alert Table until the trailing edge event occurs at which point this event is signaled by the removal of the leading edge event entry in the Alert Table. That is, a trailing edge event does not create an entry; it removes the corresponding leading edge event. Removing the leading edge entry may cause the unary change event "alertRemovalofBinaryChangeEntry" to be added to the table. With binary change events it is possible to compute the maximum number that can occur at the same time and construct an Alert Table that would hold that many events. There would be no possibility of table overflow and no information about outstanding events would be lost.

Unfortunately, there are some events that are not binary changes. This other category of event, the unary change event, is illustrated by the configuration change event. With this kind of event the state of the machine has changed, but to a state which is (often) just as valid as the state that was left and from which no return is necessary. For example, an operator may change the paper that is in the primary input source from letter to legal. At some time in the future the paper may be changed back to letter, but it might be changed to executive instead. This is where the problem occurs. It is not obvious how long to keep unary change event entries in the Alert Table. If they were never removed, the Alert Table would continue to grow indefinitely.

The agent needs to have an algorithm implemented for the management of the alert table, especially in the face of combinations of binary and unary alerts that would overflow the storage capacity of the table. When the table is full and new alerts need to be added, an old alert to be deleted should be chosen using the following rules:

1. Find a non-critical unary alert and delete it. If there are multiple non-critical unary alerts, it is suggested that the oldest one is chosen. If there are no non-critical unary alerts, then,

2. Find a non-critical binary alert and delete it. If there are multiple non-critical binary alerts, it is suggested that the oldest one is chosen. If there are no non-critical binary alerts, then,

Bergman, Lewis and McDonald Expires 8 April 2003 [Page 25]

3. Find a critical (binary) alert and delete it. If there are multiple critical alerts, it is suggested that the oldest one be chosen. Agent implementers are encouraged to provide at least enough storage space for the maximum number of critical alerts that could occur simultaneously. Note that all critical alerts are binary.

In the event that a critical binary alert has been deleted out of the alert table; when space allows and the alert condition still exists, the alert should be re-added to the alert table even if there was no subsequent transition into the associated state. It is recommended that this be done for non-critical binary alerts as well. Note that the new alert entry will not have the same index as the original entry that was moved out of the table.

Note that because the Alert Index is a monotonically increasing integer there will be gaps in the values in the table when an alert is deleted. The management application may want to re-acquire the Printer state and check for state changes that it did not observe in the Alert Table if such gaps are detected.

2.3 Read-Write Objects

Some objects in the printer MIB reflect the existence or amount of a given resource within the printer. Some examples of such resources are the size and number of sheets in a paper tray or the existence of certain output options. Some printers have automatic sensors for these resources. Most printers lack sensors for every property of every resource. The management application is allowed to write into objects that hold descriptive or existence values for printers that cannot sense these values. The ability to change the value of a readwrite object may depend on the implementation of the agent. Many objects in the MIB are given read-write access, but a printer implementation might only permit a management application to change the value if the printer can not sense the value itself. Note that even though some objects explicitly state the behavior of conditional ability to change values, any read-write object may act this way.

Generally, an object is given read-write access in the Printer MIB specification if:

1. The object involves installation of a resource that some printers cannot themselves detect. Therefore, external means are needed to inform the printer of the installation. (Here external means include using the operator console, or remote management application) and

Bergman, Lewis and McDonald Expires 8 April 2003 [Page 26]

2. The printer will behave differently if the installation of the resource is reported than the printer would if the installation were not reported; that is, the object is not to be used as a place to put information not used by the printer, i.e., not a "sticky-note". Another way of saying this is that the printer believes that information given it and acts as if the information were true. For example, on a printer that cannot sense the size, if one paper size is loaded, but another size is set into the paper size object, then the printer will use the size that was set as its current paper size in its imaging and paper handling.

3. The printer may get hints that it may not know about the existence or properties of certain resources. For example, a paper tray may be removed and re-inserted. When this removal and insertion happens, the printer may either assume that a property, such as the size of paper in the tray, has not changed or the printer may change the value of the associated object to "unknown", as might be done for the amount of paper in the tray. As long as the printer acts according to the value in the object either strategy is acceptable.

4. It is an implementation-specific matter as to whether or not MIB object values are persistent across power cycles or cold starts. It is particularly important that the values of the prtMarkerLifeCount object persist throughout the lifetime of the printer. Therefore, if the value of any MIB object persists across power cycles, then the prtMarkerLifeCount object must also persist.

2.4 Enumerations

Enumerations (enums) are sets of symbolic values defined for use with one or more objects. Some common enumeration sets are assigned a symbolic data type name (textual convention). These enumerations are listed at the beginning of this specification. All of the enumerations in the Printer MIB which are defined in textual conventions are:

- a) used more than once in the Printer MIB itself; or
- b) imported and used in the companion Finisher MIB; or
- c) imported and used in vendor private MIBs.

The Printer MIB also has defined the following enumeration set for use with objects of the syntax "Integer32", to define conditions that

Bergman, Lewis and McDonald Expires 8 April 2003 [Page 27]

are outside of the normal numeric range; other (-1) and unknown (-2). The Integer32 range field indicates in which objects these enumeration values are valid.

2.4.1 Registering Additional Enumerated Values

This working group has defined several type of enumerations. These enumerations differ in the method employed to control the addition of new enumerations. Throughout this document, references to "enumeration (n)", where n can be 1, 2 or 3 can be found in the various tables. The definitions of these types of enumerations are:

enumeration (1) All the values are defined in the Printer MIB specification (RFC for the Printer MIB). Additional enumerated values require a new RFC.

enumeration (2) An initial set of values are defined in the Printer MIB specification. Additional enumerated values are registered after review by this working group. The initial versions of the MIB will contain the values registered so far. After the MIB is approved, additional values will be registered through IANA after approval by this working group.

enumeration (3) An initial set of values are defined in the Printer MIB specification. Additional enumerated values are registered without working group review. The initial versions of the MIB will contain the values registered so far. After the MIB is approved, additional values will be registered through IANA without approval by this working group.

3. Groups from other MIB Specifications

This section identifies the groups from other MIBs that shall be supported to supplement and complete a printer MIB implementation. The section also describes some of the less obvious characteristics of the Printer MIB structure that are related to the inclusion of these other MIB groups.

3.1 System Group

All objects in the system group of MIB-II [RFC1213] shall be implemented; however, as described in paragraph 2.4, implementers should carefully consider what constitutes the "system".

Bergman, Lewis and McDonald Expires 8 April 2003 [Page 28]

3.2 System Controller

The storage and device groups of the Host Resources MIB [RFC2790] shall be implemented to support the printer(s) system controller, and any supporting devices. If deemed appropriate by the implementer, other groups of the Host Resources MIB (System, Running Software, Running Software Performance, and Installed Software) may be implemented. Because of the structure of the Host Resources MIB, the devices constituting the system controller are at the same level as the printer.

3.3 Interface Group objects

All objects in the Interfaces Group of MIB-II [RFC1213] shall be implemented for all print information interfaces to the printer, including non-network interfaces.

3.3.1 Interface Types

The interfaces group of RFC 1213 [RFC1213] contains only a partial list of interface types that can be specified in the "ifType" object. For a complete list of interface types, refer to the IANA registry at "ftp://ftp.isi.edu/mib/iana.mib/ianaiftype.mib"

4. Differences from RFC 1759

This document supercedes and replaces RFC 1759. However, a compliant implementation of RFC 1759 is also compliant with this document. The following changes to RFC 1759 are included:

- Minor editorial corrections and changes. Updated the cover page and added the "SNMP Management Framework" boilerplate to section 1.

- Updated figure 2 to use MIB names instead of RFC numbers.

- Updated Coded Character Set description and IANA registration process.

- Change hrPrinterDetectedErrorState "coverOpen" (bit 4) to "doorOpen" per RFC 2790.

- Added second octet of hrPrinterDetectedErrorState as partially described and assigned in the updated Host Resources MIB (RFC 2790).

Bergman, Lewis and McDonald Expires 8 April 2003 [Page 29]

INTERNET DRAFT Printer MIB V2 8 October 2002

- Remove fixed association of hrDeviceStatus (warning/down) from hrPrinterDetetctedErrorState per RFC 2790.

- Instead of showing bit 15 as "not assigned" in the quote from RFC 2790 in the hrPrinterDetectedErrorState object, removed that from the tabular form and added it as a sentence, because the RFC doesn't show bit 15 in the tabular form.

- Clarified the international considerations.

- Added prtChannelInformation to the Channel Group textualconventions on a per channel basis to clarify the channel description and enhance interoperability.

- Deprecated some obsolete channel types.

- Extended the Alert Table and PrtMarkerSuppliesSupplyUnit textual conventions to include values from the Finisher MIB.

- Clarified alerts based on unary vs. binary change events.

- Added (optional) unary change event alertRemovalOfBinaryChangeEntry(1801).

- Establish a convention for contact information for prtGeneralCurrentOperator and prtGeneralServicePerson.

- Added prtAuxiliarySheetStartupPage PresentOnOff
- Added prtAuxiliarySheetBannerPage PresentOnOff
- Added prtGeneralPrinterName OCTET STRING
- OCTET STRING - Added prtGeneralSerialNumber
- Added prtInputNextIndex Integer32
- Added the Input Switching Group
- Added prtAlertCriticalEvents Counter32
- Added prtAlertAllEvents Counter32
- Updated PrtAlertCode enums including generic alert codes.

Bergman, Lewis and McDonald Expires 8 April 2003 [Page 30]

- Created five OBJECT-GROUPs (prtAuxilliarySheetGroup, prtInputSwitchingGroup, prtGeneralV2Group, prtAlertTableV2Group, prtChannelV2Group). Added the nine new objects to them (prtAuxiliarySheetStartupPage, prtAuxiliarySheetBannerPage, prtGeneralPrinterName, prtGeneralSerialNumber, prtAlertCriticalEvents, prtAlertAllEvents, prtInputMediaLoadTimeout, prtInputNextIndex, prtChannelInformation). Created one new NOTIFICATION-GROUP (prtAlertTrapGroup) to contain printerV2Alert. Included the new OBJECT-GROUPs and the NOTIFICATION GROUP in prtMIBCompliance, all in GROUP (not MANDATORY-GROUP) clauses. The nine new objects are optional, i.e., this draft is backward compatible with RFC 1759.

- prtAlertTime is strongly recommended.

- Deprecated the use of alert codes doorOpen(501) and doorClosed(502), in favor of coverOpened(3) and coverClosed(4).

- Added the PrtConsoleDisableTC and PrtMarkerAddressabilityUnitTC textual conventions, and changed the PrtConsoleDisable and PrtMarkerAddressabilityUnit objects' syntax to use those TCs, and changed the PrtGeneralEntry and PrtMarkerColorantEntry SEQUENCEs to reflect the new syntax.

- Added textual conventions "PrtLocalizedDescriptionStringTC" and "PrtConsoleDescriptionStringTC" and updated several objects to use them.

- Changed most enumerations to textual conventions and therefore changed the SYNTAX of many objects from RFC 1759 to specify the appropriate textual conventions. (28 TCs were added.)

- Changed the TC names "MediaUnit" to "PrtMediaUnitTC", "CapacityUnit" to "PrtCapacityUnitTC", and "SubUnitStatus" to "PrtSubUnitStatusTC"

- All objects with a MAX-ACCESS of read-write now have a MIN-ACCESS of read-only.

- Added 'IANA Considerations' and 'Internationalization Considerations' as top level sections, per IETF guidelines.

- Updated Security and Copyright sections.

- Updated references.

Bergman, Lewis and McDonald Expires 8 April 2003 [Page 31]

Printer MIB V2 8 October 2002

- Added Appendix E - Overall Printer Status Table.

- Updated participant and contact information.

- Removed CodedCharSet Textual Convention, replaced with an import of the IANACharset.

- Removed all comment statements that indicated objects or groups are mandatory or optional. Avoids any potential conflicts with the conformance section.

- Added text to empty description clauses. (prtStorageRefTable, prtDeviceRefTable, prtMarkerTable, prtMediaPathTable, prtChannelTable, prtInterpreterTable, prtConsoleLightTable, and prtAlertTable)

- Added "DEFVAL { unknown }" to prtInterpreterDefaultCharSetIn and prtInterpreterDefaultCharSetOut.

- Changed "...values are expected to remain stable..." to "...values SHOULD remain stable... " in the description clauses for the index object in all tables.

- Added ranges to all objects with a syntax of Integer32.

- Revised the description clause for prtAlertGroupIndex.

- Added additional text to the description clause for prtMediaPathEntry, prtChannelEntry, prtInterpreterEntry, and printerV2Alert.

- Added text to section 2.4 to explain the usage of textual conventions in this MIB and others. Also added a note defining the common usage of the enumerations 'other(-1)' and 'unknown(-2)'

- Changed range of prtStorageRefSeqNumber, prtDeviceRefSeqNumber, and prtConsoleLightIndex from (0..65535) to (1..65535) since index values cannot be zero. (Typo in RFC 1759)

- The PWG Standard for Standardized Media Names is now recommended for the objects prtInputMediaName, prtInputMediaColor, and prtInputMediaType.

- Added chSMTP(45) to prtChannelTypeTC.

Bergman, Lewis and McDonald Expires 8 April 2003 [Page 32]

5. The IANA Printer MIB IANA-PRINTER-MIB DEFINITIONS ::= BEGIN IMPORTS MODULE-IDENTITY, mib-2 FROM SNMPv2-SMI TEXTUAL-CONVENTION FROM SNMPv2-TC; ianaPrinter MODULE-IDENTITY LAST-UPDATED "200210080000Z" -- October 8, 2002 ORGANIZATION "IANA" CONTACT-INFO "Internet Assigned Numbers Authority Postal: ICANN 4676 Admiralty Way, Suite 330 Marina del Rey, CA 90292 Tel: +1 310 823 9358 E-Mail: iana@iana.org" DESCRIPTION "The Printer MIB defines three categories of textual Conventions: Type 1 TCs are defined within the MIB specification and new values can be defined only by publishing a new version of the RFC. Type 2 TCs require approval by the Working Group for any additional values. Type 3 TCs may be extended without the approval of the Working Group. This MIB module defines IANA-maintained textual conventions that are imported by the Printer MIB." -- revision history REVISION "200210080000Z" -- October 8, 2002 DESCRIPTION "Original version transferred from Printer MIB." ::= { mib-2 998 } -- [[to be assigned by IANA - standards track]] _ _

Bergman, Lewis and McDonald Expires 8 April 2003 [Page 33]

```
-- Generic textual conventions
_ _
PrtCoverStatusTC ::= TEXTUAL-CONVENTION
    -- This is a type 2 enumeration. This TC was extracted from
    -- prtCoverStatus in RFC 1759. "coverOpen" and "coverClosed" in
    -- this MIB version were "doorOpen" and "doorClosed" in RFC 1759.
    -- A name change is not formally allowed in SNMP, but was agreed
    -- to by the WG group since a door has a more restrictive meaning
    -- than a cover and Cover group is intended to support doors as a
    -- subset of covers.
    STATUS current
   DESCRIPTION
        "Values for encoding the state of a particular cover or
       access panel on the printer case or enclosure."
    SYNTAX INTEGER {
                  other(1),
                  coverOpen(3),
                  coverClosed(4),
                  interlockOpen(5),
                  interlockClosed(6)
                  }
___
-- General Group textual conventions
PrtGeneralResetTC ::= TEXTUAL-CONVENTION
    -- This is a type 3 enumeration. This TC was extracted from
    -- prtGeneralReset in RFC 1759.
    STATUS
           current
    DESCRIPTION
        "Values for reading and writing the prtGeneralReset object.
       If a device does not have NVRAM, the device shall none the
       less respond to a SET with the value resetToNVRAM(5) with a
       sort of warm reset that resets the device to implementation-
       defined state that is preferably under control of the system
       administrator by some means outside the scope of the Printer
       MIB specification."
    SYNTAX
            INTEGER {
                 notResetting(3),
                 powerCycleReset(4), -- Cold Start
                 resetToNVRAM(5), -- Warm Start
```

Bergman, Lewis and McDonald Expires 8 April 2003 [Page 34]

Printer MIB V2

8 October 2002

INTERNET DRAFT

```
INTERNET DRAFT
                 Printer MIB V2 8 October 2002
                 resetToFactoryDefaults(6) -- Reset contents of
                                          -- NVRAM to factory
                                          -- defaults
                 }
-- Channel Group textual conventions
_ _
PrtChannelTypeTC ::= TEXTUAL-CONVENTION
    -- This is a type 2 enumeration. This TC was extracted from
    -- prtChannelType in RFC 1759.
   STATUS
             current
   DESCRIPTION
       "This enumeration indicates the type of channel that is
       receiving jobs."
            INTEGER {
   SYNTAX
                 other(1),
                 chSerialPort(3),
                 chParallelPort(4),
                 chIEEE1284Port(5),
                 chSCSIPort(6),
                 chAppleTalkPAP(7),
                     -- AppleTalk Printer
                     -- Access Protocol (PAP)
                     _ _
                     -- prtChannelInformation entry:
                     _ _
                     -- Printer Name
                     -- Keyword:
                                      Name
                     -- Syntax:
                                      Name
                     -- Status:
                                       Optional
                     -- Multiplicity: Single
                     -- Description: The name of the printer
                     _ _
                           within the AppleTalk naming scope
                 chLPDServer(8),
                     -- prtChannelInformation entry:
                     ___
                     -- Printer queue name
                     -- Keyword: Queue
                     -- Syntax: Name
-- Status: Mandatory
                     -- Multiplicity: Single
                     -- Description: queue name as
                     _ _
                          defined in [RFC1179].
```

Bergman, Lewis and McDonald Expires 8 April 2003 [Page 35]

chNetwareRPrinter(9), -- Novell, Inc. -- For each entry of this type, the -- prtChannelInformation must have a pair of -- keywords. For Netware 3.x channels this must -- be a (PServer, Printer) pair. For Netware -- 4.x channels and for IntranetWare channels -- this must be a (NDSTree, NDSPrinter) pair. ___ -- prtChannelInformation entries: -- Print Server Name -- Keyword: PServer -- Syntax: Name -- Status: Mandatory -- Multiplicity: Single -- Description: The Pserver's SAP name ___ -- Printer Number Keyword: Printer _ _ -- Syntax: Integer -- Status: Mandatory -- Multiplicity: Single -- Description: The printer number _ _ -- NDSTree -- Keyword: NDSTree -- Syntax: Name -- Multiplicity: Single -- Description: The tree's SAP name _ _ -- NDS Printer object -- Keyword: NDSPrinter -- Syntax: Text (C -- Syntax: Mandatory Text (Unicode) -- Multiplicity: Single -- Description: The fully qualified _ _ name of the Printer ___ -- In the Netware 3.x environment, the -- client checks the Bindery object -- representing the named PServer. The -- client then checks for queues which -- are associated with the numbered -- printer. In the 4.x and IntraNetware

Bergman.	Lewis	and	McDonald	Expires	8	April	2003	[Pa	ae	36]
Der gillan,		ana	nebonara		0	110111	2005	LIU	.90	201

-- environment, the client looks up the -- queues which are associated with the -- NDS Printer Object in the named Tree. -- Depending on client access rights to -- those queues, the client submits jobs -- to the appropriate queue. chNetwarePServer(10), -- Novell, Inc. -- For each entry of this type, the -- prtChannelInformation must have a pair -- of keywords. For Netware 3.x channels -- this must be a (Server, PServer) pair. -- For Netware 4.x and IntranetWare -- channels, this must be a -- (NDSTree, NDSPServer) pair. _ _ -- prtChannelInformation entries: _ _ -- Server Name Keyword: Server Syntax: Name _ _ -- Syntax: Name -- Status: Mandatory -- Multiplicity: Single -- Description: The SAP name of the -- server for which the PServer is defined. _ _ -- PServer -- Keyword: PServer -- Syntax: Name -- Status: Mandatory -- Multiplicity: Single -- Description: The bindery name of the PServer _ _ ---- NDS Tree -- Keyword: NDSTree -- Syntax: Name -- Status: Mandatory -- Multiplicity: Single _ _ Description: The NDS Tree name _ _ -- PServer NDSPServer -- Keyword: -- Syntax: Text (Unicode) -- Status: Mandatory

```
Bergman, Lewis and McDonald Expires 8 April 2003 [Page 37]
```

-- Multiplicity: Single -- Description: The fully qualified -- name of the PServer object in the tree. ___ -- In the 3.x environment, the client -- checks the bindery object -- representing the named PServer on the -- named Server. In the 4.x and -- IntranetWare environment, -- the client checks the NDS object -- representing the named PServer in the -- named Tree. In either case, the -- client then checks for all queues -- associated with the Pserver object. -- Depending on client access rights -- to those queues, the client submits -- jobs to the appropriate queue. chPort9100(11), -- DEPRECATED -- (see chPortTCP - 37; chBidirPortTCP - 38) chAppSocket(12), -- A bi-directional, LPD-like, protocol using -- 9101 for control and 9100 for data. -- Adobe Systems, Inc. chFTP(13), -- [RFC959] chTFTP(14), -- [RFC1350 -- [RFC1350] chDLCLLCPort(15), chIBM3270(16), -- IBM Coax chIBM5250(17), -- IBM Twinax chFax(18), chIEEE1394(19), chTransport1(20), -- TCP port 35, for reserved TCP port list see -- [RFC3232]. This RFC should also be -- referenced for other channel -- enumerations utilizing TCP port -- numbers 0 through 1024. chCPAP(21), -- TCP port 170 -- Digital Equipment Corp. chDCERemoteProcCall(22), -- OSF -- DEPRECATED chONCRemoteProcCall(23), -- SUN Microsystems -- DEPRECATED chOLE(24), -- Microsoft -- DEPRECATED

Bergman, Lewis and McDonald Expires 8 April 2003 [Page 38]

chNamedPipe(25), chPCPrint(26), -- Banyan chServerMessageBlock(27), -- File/Print sharing protocol used by -- various network operating systems -- from IBM 3Com, Microsoft and others _ _ -- prtChannelInformation entry: _ _ -- Service Name Name -- Keyword: -- Syntax: Name -- Status: Optional -- Multiplicity: Single -- Description: The service name of _ _ the printer chDPMF(28), -- IBM Infoprint chDLLAPI(29), -- Microsoft -- DEPRECATED chVxDAPI(30), -- Microsoft -- DEPRECATED chSystemObjectManager(31), -- IBM chDECLAT(32), -- Digital Equipment Corp. _ _ -- prtChannelInformation entries: _ _ -- Port Name -- Keyword: Port -- Syntax: Name -- Status: Conditionally _ _ Mandatory (see note below) ---- Multiplicity: Single -- Description: LAT port name ___ -- Service Name Service Name -- Keyword: -- Syntax: Conditionally --Status: ___ Mandatory -- Multiplicity: Single -- Description: LAT service name ___ -- The LAT channel may be

Expires 8 April 2003 [Page 39]

Printer MIB V2 8 October 2002

-- identified by either a port or -- service, so either a -- Port or Service entry must be -- specified, but not both. chNPAP(33), chUSB(34), -- Not in RFC 1759 -- Universal Serial Bus chIRDA(35), -- Not in RFC 1759 -- Infrared Data Assoc. Prot. chPrintXChange(36), -- Not in RFC 1759 -- PrintXChange Protocol chPortTCP(37), -- Not in RFC 1759 -- A unidirectional "raw" TCP -- channel that uses an administratively -- assigned TCP port address. _ _ -- prtChannelInformation entry: _ _ -- Port Number -- Keyword: Port
-- Syntax: decimal number
-- Status: Mandatory -- Multiplicity: Single -- Description: TCP port number chBidirPortTCP(38), -- Not in RFC 1759 -- A bi-directional version of chPortTCP _ _ -- prtChannelInformation entries: -- (See chPortTCP) chUNPP(39), -- Not in RFC 1759 -- Universal Network Printing -- Protocol(UNPP). A bi-directional, -- multiport network printing -- application protocol available on -- multiple transport protocols. -- Underscore, Inc. -- Contact: info@underscore.com chAppleTalkADSP(40), -- Not in RFC 1759 -- AppleTalk Data Stream Protocol. -- ADSP is part of the AppleTalk -- suite of protocols. -- It is a symmetric, connection--- oriented protocol that makes -- possible the establishment -- and maintenance of full-duplex

Bergman, Lewis and McDonald Expires 8 April 2003 [Page 40]

-- streams of data bytes between -- two sockets in an AppleTalk -- internet. -- See [APPLEMAC]. chPortSPX(41), -- Not in RFC 1759 -- Sequenced Packet Exchange (SPX) -- socket. -- Novell, Inc. Similar to TCP, a -- bi-directional data pipe using -- Novell SPX as a transport. _ _ -- prtChannelInformation entries: - --- Network Number -- Keyword: Net -- Syntax: HexString -- Status: Mandatory -- Multiplicity: Single -- Description: The network number _ _ -- Node Number -- Keyword: Node-- Syntax: HexString-- Status: Mandatory -- Multiplicity: Single Description: The node number _ _ _ _ -- Socket Number -- Keyword: Socket -- Syntax: HexString -- Status: Mandatory -- Multiplicity: Single Description: The SPX socket number --_ _ -- There must be exactly one "Net" and -- one "Node" and one "Socket" entry. A -- HexString is a binary value -- represented as a string of -- ASCII characters using hexadecimal -- notation. chPortHTTP(42), -- Not in RFC 1759 -- Hypertext Transfer Protocol. See [RFC1945] -- and [RFC2616]. chNDPS(43), -- Not in RFC 1759 -- Novell, Inc.

Bergman, Lewis and McDonald Expires 8 April 2003 [Page 41]

_ _ -- prtChannelInformation entry: ___ -- Printer Agent Name Keyword: PA _ _ Syntax: Name Status: Mandatory _ _ _ _ -- Multiplicity: Single -- Description: The NDPS Printer _ _ Agent Name chIPP(44), -- Not in RFC 1759 -- Internet Printing Protocol (IPP), -- (IPP/1.1 - see [RFC2910] and [RFC2911]) -- also applies to all future versions of IPP. ---- IPP Printer URI -- Keyword: URI URI (Unicode UTF-8 per -- Syntax: _ _ [RFC2396]) -- Status: Mandatory -- Multiplicity: Single -- Default: not applicable -- Description: URI of this IPP Printer within Internet naming scope. Unicode UTF-8 [RFC2279] string with hexadecimal escapes for any non-ASCII characters (per [RFC22262]) ___ _ _ _ _ -characters (per [RFC2396]). -- Conformance: An IPP Printer shall list all -- IPP URI it supports (one per IPP Channel entry). If a URI contains the 'http:' _ _ scheme it must have an explicit port. _ _ -- See: [RFC2279], [RFC2396], [RFC2910], [RFC2911]. --_ _ -- IPP Printer Client Authentication -- Keyword: Auth -- Syntax: Keyword -- Status: Optional -- Multiplicity: Single Default: --'none' ___ Description: A client authentication -- mechanism supported for this IPP Printer --URI: _ _ 'none' _ _ no client authentication mechanism

```
Bergman, Lewis and McDonald Expires 8 April 2003 [Page 42]
```

```
_ _
        'requesting-user-name'
_ _
          authenticated user in 'requesting-
_ _
          user-name'
___
       'basic'
_ _
          authenticated user via HTTP Basic
_ _
          mechanism
_ _
       'digest'
___
         authenticated user via HTTP Digest
_ _
          mechanism
_ _
        'certificate'
_ _
          authenticated user via certificate
          mechanism
_ _
   Conformance: An IPP Printer should list
_ _
      all IPP client authentication mechanisms
___
--
      it supports (one per IPP Channel entry).
      See: [RFC2911] and [RFC2910].
_ _
_ _
-- IPP Printer Security
_ _
   Keyword: Security
   Syntax:
_ _
                 Keyword
___
   Status:
                 Optional
-- Multiplicity: Single
-- Default:
                  'none'
-- Description: A security mechanism
     supported for this IPP Printer URI:
___
_ _
      'none'
_ _
       no security mechanism
      'ssl3'
_ _
       SSL3 secure communications channel
_ _
_ _
        protocol
     'tls'
_ _
        TLS secure communications channel
--
        protocol
_ _
   Conformance: An IPP Printer should list
_ _
     all IPP security mechanisms it supports
_ _
_ _
      (one per IPP Channel entry).
    See: [RFC2246], [RFC2911].
_ _
___
-- IPP Printer Protocol Version
_ _
   Keyword: Version
   Syntax:
Status:
_ _
                 Keyword
___
                 Optional
-- Multiplicity: Multiple
-- Default:
                  '1.1'
-- Description: All of the IPP protocol
```

```
Bergman, Lewis and McDonald Expires 8 April 2003
```

```
[Page 43]
```

```
_ _
                            versions (major.minor) supported for
                      _ _
                            this IPP Printer URI:
                      _ _
                            '1.0'
                      _ _
                              IPP/1.0 conforming Printer
                      _ _
                            '1.1'
                              IPP/1.1 conforming Printer
                      _ _
                      ___
                         Conformance: An IPP Printer should list
                      _ _
                           all IPP versions it supports (all listed
                      --
                            in each IPP Channel entry). An IPP
                           Client should select the highest
                      ___
                      _ _
                           numbered version the IPP Client supports
                           for use in all IPP Requests (for optimum
                      _ _
                            interworking).
                      _ _
                     -- See: [RFC2911].
                  chSMTP(45)
                     -- Print Job submission via Simple Mail
                      -- Transfer Protocol (SMTP) - see [RFC2821]
                      _ _
                      -- prtChannelInformation entry:
                      _ _
                      -- Keyword:
                                       Mailto
                      -- Syntax:
                                       Name
                      -- Status: Mandatory
                      -- Multiplicity: Single
                     -- Default: not applicable
-- Description: The SMTP URL of the printer.
}
-- Interpreter Group textual conventions
PrtInterpreterLangFamilyTC ::= TEXTUAL-CONVENTION
    -- This is a type 2 enumeration. This TC was extracted from
    -- prtInterpreterLangFamily in RFC 1759.
   STATUS
            current
   DESCRIPTION
        "This enumeration indicates the type of interpreter that is
       receiving jobs."
             INTEGER {
    SYNTAX
       other(1),
       unknown(2),
                            -- Not in RFC 1759
       langPCL(3),
                            -- PCL. Starting with PCL version 5,
                            -- HP-GL/2 is included as part of the
                            -- PCL language.
Bergman, Lewis and McDonald Expires 8 April 2003 [Page 44]
```

	PCL and HP-GL/2 are registered trademarks of Hewlett-Packard
<pre>langHPGL(4),</pre>	Company. Hewlett-Packard Graphics Language. HP-GL is a registered trademark of Hewlett-Packard Company.
<pre>langPJL(5),</pre>	Peripheral Job Language. Appears in the data stream between data intended for a page description language. Hewlett-Packard Co.
langPS(6),	PostScript (tm) Language Postscript - a trademark of Adobe Systems Incorporated which may be registered in certain jurisdictions
langIPDS(7),	 Intelligent Printer Data Stream Bi-directional print data stream for documents consisting of data objects (text, image, graphics, bar codes), resources (fonts, overlays) and page, form and finishing instructions. Facilitates system level device control, document tracking and error recovery throughout the print process. IBM Corporation.
langPPDS(8),	IBM Personal Printer Data Stream. Originally called IBM ASCII, the name was changed to PPDS when the Laser Printer was introduced in 1989. Lexmark International, Inc.
langEscapeP(9), langEpson(10),	Epson Corp.
<pre>langDDIF(11),</pre>	Digital Document Interchange Format Digital Equipment Corp., Maynard MA
<pre>langInterpress(12),</pre>	Xerox Corp.
langISO6429(13),	 ISO 6429. Control functions for Coded Character Sets (has ASCII control characters, plus additional controls for character imaging devices.)
langLineData(14),	 line-data: Lines of data as separate ASCII or EBCDIC records and containing no control functions (no CR, LF, HT, FF, etc.)

Bergman, Lewis and McDonald Expires 8 April 2003 [Page 45]

langMODCA(15),	 For use with traditional line printers. May use CR and/or LF to delimit lines, instead of records. See ISO 10175 Document Printing Application (DPA) [ISO10175]. Mixed Object Document Content Architecture Definitions that allow the composition, interchange, and presentation of final form documents as a collection of data objects (text, image, graphics, bar codes), resources (fonts, overlays) and page, form and finishing instructions. IBM Corporation.
<pre>langREGIS(16),</pre>	Remote Graphics Instruction Set, Digital Equipment Corp., Maynard MA
langSCS(17),	SNA Character String Bi-directional print data stream for SNA LU-1 mode of communication. IBM
<pre>langSPDL(18),</pre>	ISO 10180 Standard Page Description Language ISO Standard
langTEK4014(19), langPDS(20),	Tektronix Corp.
langIGP(21),	Printronix Corp.
langCodeV(22),	 Magnum Code-V, Image and printer control language used to control impact/dot-matrix printers. QMS, Inc., Mobile AL
langDSCDSE(23),	DSC-DSE: Data Stream Compatible and Emulation Bi-directional print data stream for non-SNA (DSC) and SNA LU-3 3270 controller (DSE) communications IBM
langWPS(24),	 Windows Printing System, Resource based command/data stream used by Microsoft At Work Peripherals. Developed by the Microsoft Corporation.
langLN03(25),	Early DEC-PPL3, Digital Equipment Corp.
<pre>langCCITT(26),</pre>	

Bergman, Lewis and McDonald Expires 8 April 2003 [Page 4	Bergman,
--	----------

langQUIC(27),	QUIC (Quality Information Code), Page Description Language for laser printers. Included graphics, printer control capability and emulation of other well-known printer.
<pre>langCPAP(28),</pre>	QMS, Inc. Common Printer Access Protocol Digital Equipment Corp.
<pre>langDecPPL(29),</pre>	Digital ANSI-Compliant Printing Protocol (DEC-PPL)
	Digital Equipment Corp.
<pre>langSimpleText(30),</pre>	simple-text: character coded data, including NUL, CR , LF, HT, and FF control characters. See ISO 10175 Document Printing Application (DPA) [ISO10175].
langNPAP(31),	Network Printer Alliance Protocol (NPAP). This protocol has been superseded by the IEEE 1284.1 TIPSI Std (ref. LangTIPSI(49)).
langDOC(32),	 Document Option Commands, Appears in the data stream between data intended for a page description. QMS, Inc.
langimPress(33),	 imPRESS, Page description language originally developed for the ImageServer product line. A binary language providing representations of text, simple graphics, and some large forms (simple bit-map and CCITT group 3/4 encoded).The language was intended to be sent over an 8-bit channel and supported early document preparation languages (e.g., TeX and TROFF). QMS, Inc.
<pre>langPinwriter(34),</pre>	 24 wire dot matrix printer for USA, Europe, and Asia except Japan. More widely used in Germany, and some Asian countries than in US.

Bergman, Lewis and McDonald Expires 8 April 2003 [Page 47]

	NEC
langNPDL(35),	Page printer for Japanese market.
1411911102(33),	NEC
<pre>langNEC201PL(36),</pre>	Serial printer language used in
	the Japanese market.
	NEC
langAutomatic(37),	
5	Automatic PDL sensing. Automatic
	sensing of the interpreter
	language family by the printer
	examining the document content.
	Which actual interpreter language
	families are sensed depends on
	the printer implementation.
langPages(38),	Page printer Advanced Graphic
	Escape Set
	IBM Japan
langLIPS(39),	LBP Image Processing System
langTIFF(40),	Tagged Image File Format (Aldus)
langDiagnostic(41),	
	A hex dump of the input to the
	interpreter
langPSPrinter(42),	
	The PostScript Language used for
	control (with any PDLs)
langCaPSL(43),	Adobe Systems Incorporated Canon Print Systems Language
langEXCL(44),	Extended Command Language
	Talaris Systems Inc.
langLCDS(45),	Line Conditioned Data Stream
101191000(10),	Xerox Corporation
langXES(46),	Xerox Escape Sequences
	Xerox Corporation
langPCLXL(47),	Not in RFC 1759
	Printer Control Language. Extended
	language features for printing, and
	printer control.
	Hewlett-Packard Co.
langART(48),	Not in RFC 1759
	Advanced Rendering Tools (ART).
	Page Description language
	originally developed for the Laser
	Press printers.
	Technical reference manual: "ART IV
	Reference Manual", No F33M.

Bergman, Lewis and McDonald Expires 8 April 2003 [Page 48]

langTIPSI(49),	Fuji Xerox Co., Ltd. Not in RFC 1759 Transport Independent Printer
	System Interface (ref. IEEE Std. 1284.1)
<pre>langPrescribe(50),</pre>	Not in RFC 1759 Page description and printer
	control language. It can be described with ordinary ASCII
	Technical reference manual:
	"PRESCRIBE II Programming Manual"
langLinePrinter(51),	
	A simple-text character stream which
	supports the control codes LF, VT,
	FF, and plus Centronics or
	Dataproducts Vertical Format Unit
	(VFU) language is commonly used on
	many older model line and matrix
	printers.
langIDP(52),	Not in RFC 1759
	Imaging Device Protocol
	Apple Computer.
langXJCL(53),	Not in RFC 1759
	Xerox Job Control Language (JCL).
	A Job Control language originally
	developed for the LaserPress printers
	and is capable of switching PDLs.
	Technical reference manual:
	"ART IV Reference Manual", No F33M.
	Fuji Xerox Co., Ltd. Not in RFC 1759
langPDF(54),	Adobe Portable Document Format
	Adobe Portable Document Format
langRPDL(55),	Not in RFC 1759
	Ricoh Page Description Language for
	printers.
	Technical manual "RPDL command
	reference" No.307029
	RICOH, Co. LTD
langIntermecIPL(56),	
	Intermec Printer Language for label
	printers.
	Technical Manual: "IPL Programmers
	Reference Manual"
	Intermec Corporation

Bergman, Lewis and McDonald Expires 8 April 2003 [Page 49]

}

Printer MIB V2 8 October 2002

```
langUBIFingerprint(57), -- Not in RFC 1759
                            -- An intelligent basic-like programming
                             -- language for label printers.
                             -- Reference Manual: "UBI Fingerprint
                             -- 7.1", No. 1-960434-00
                            -- United Barcode Industries
        langUBIDirectProtocol(58), -- Not in RFC 1759
                            -- An intelligent control language for
                            -- label printers.
                            -- Programmers guide: " UBI Direct
                             -- Protocol", No. 1-960419-00
                            -- United Barcode Industries
        langFujitsu(59),
                            -- Not in RFC 1759
                            -- Fujitsu Printer Language
                            -- Reference Manual:
                            -- "FM Printer Sequence" No. 80HP-0770
                            -- FUJITSU LIMITED
                            -- Not in RFC 1759
        langCGM(60),
                            -- Computer Graphics Metafile
                            -- MIME type 'image/cgm'
        langJPEG(61),
                            -- Not in RFC 1759
                            -- Joint Photographic Experts Group
                            -- MIME type 'image/jpeg'
                            -- Not in RFC 1759
        langCALS1(62),
                            -- US DOD CALS1 (see MIL-STD-1840)
                            -- MIME type 'application/cals-1840'
        langCALS2(63),
                            -- Not in RFC 1759
                            -- US DOD CALS2 (see MIL-STD-1840)
                            -- MIME type 'application/cals-1840'
                            -- Not in RFC 1759
        langNIRS(64),
                            -- US DOD NIRS (see MIL-STD-1840)
                            -- MIME type 'application/cals-1840'
       langC4(65)
                            -- Not in RFC 1759
                            -- US DOD C4 (see MIL-STD-1840)
                            -- MIME type 'application/cals-1840'
-- Input/Output Group textual conventions
PrtInputTypeTC ::= TEXTUAL-CONVENTION
    -- This is a type 2 enumeration. This TC was extracted from
    -- prtInputType in RFC 1759.
    STATUS current
Bergman, Lewis and McDonald Expires 8 April 2003 [Page 50]
```

```
INTERNET DRAFT
                         Printer MIB V2 8 October 2002
   DESCRIPTION
        "The type of technology (discriminated primarily according to
        feeder mechanism type) employed by a specific component or
       components."
    SYNTAX
            INTEGER {
                 other(1),
                 unknown(2),
                 sheetFeedAutoRemovableTray(3),
                 sheetFeedAutoNonRemovableTray(4),
                 sheetFeedManual(5),
                 continuousRoll(6),
                 continuousFanFold(7)
                  }
PrtOutputTypeTC ::= TEXTUAL-CONVENTION
    -- This is a type 2 enumeration. This TC was extracted from
    -- prtOutputType in RFC 1759.
    STATUS
             current
    DESCRIPTION
        "The Type of technology supported by this output subunit."
    SYNTAX INTEGER {
                 other(1),
                 unknown(2),
                 removableBin(3),
                 unRemovableBin(4),
                 continuousRollDevice(5),
                 mailBox(6),
                 continuousFanFold(7)
                 }
-- Marker Group textual conventions
PrtMarkerMarkTechTC ::= TEXTUAL-CONVENTION
   -- This is a type 2 enumeration. This TC was extracted from
    -- prtMarkerMarkTech in RFC 1759.
   STATUS
             current
   DESCRIPTION
        "The type of marking technology used for this marking
       subunit."
    SYNTAX
             INTEGER {
                 other(1),
                 unknown(2),
                 electrophotographicLED(3),
Bergman, Lewis and McDonald Expires 8 April 2003 [Page 51]
```

```
electrophotographicLaser(4),
                  electrophotographicOther(5),
                  impactMovingHeadDotMatrix9pin(6),
                  impactMovingHeadDotMatrix24pin(7),
                  impactMovingHeadDotMatrixOther(8),
                  impactMovingHeadFullyFormed(9),
                  impactBand(10),
                  impactOther(11),
                  inkjetAqueous(12),
                  inkjetSolid(13),
                  inkjetOther(14),
                  pen(15),
                  thermalTransfer(16),
                  thermalSensitive(17),
                  thermalDiffusion(18),
                  thermalOther(19),
                  electroerosion(20),
                  electrostatic(21),
                  photographicMicrofiche(22),
                  photographicImagesetter(23),
                  photographicOther(24),
                  ionDeposition(25),
                  eBeam(26),
                  typesetter(27)
                  }
PrtMarkerSuppliesTypeTC ::= TEXTUAL-CONVENTION
    -- This is a type 3 enumeration. This TC was extracted from
    -- prtMarkerSuppliesType in RFC 1759.
   STATUS
             current
   DESCRIPTION
        "The type of this supply."
    SYNTAX INTEGER {
                  other(1),
                  unknown(2),
                -- Values for Printer MIB
                  toner(3),
                  wasteToner(4),
                  ink(5),
                  inkCartridge(6),
                  inkRibbon(7),
                  wasteInk(8),
                                        -- photo conductor
                  opc(9),
                  developer(10),
                  fuserOil(11),
```

Bergman, Lewis and McDonald Expires 8 April 2003 [Page 52]

```
solidWax(12),
                           ribbonWax(13),
                           wasteWax(14),
                                                          -- Not in RFC 1759
                           fuser(15),

      ruser(15),
      -- Not in RFC 1759

      coronaWire(16),
      -- Not in RFC 1759

      fuserOilWick(17),
      -- Not in RFC 1759

      cleanerUnit(18),
      -- Not in RFC 1759

                           fuserCleaningPad(19), -- Not in RFC 1759
                           transferUnit(20), -- Not in RFC 1759
                          tonerCartridge(21), -- Not in RFC 1759
                                                         -- Not in RFC 1759
                           fuserOiler(22),
                        -- End of values for Printer MIB
                        -- Values for Finisher MIB
                          water(23), -- Not in RFC 1759
wasteWater(24), -- Not in RFC 1759
                           glueWaterAdditive(25), -- Not in RFC 1759
                          wastePaper(26), -- Not in RFC 1759
bindingSupply(27), -- Not in RFC 1759
bandingSupply(28), -- Not in RFC 1759

      stitchingWire(29),
      --
      Not in RFC 1759

      shrinkWrap(30),
      --
      Not in RFC 1759

      paperWrap(31),
      --
      Not in RFC 1759

      staples(32),
      --
      Not in RFC 1759

                          staples(32),
                          inserts(33), -- Not in RFC 1759
covers(34) -- Not in RFC 1759
                        -- End of values for Finisher MIB
                           }
-- Media Path textual conventions
PrtMediaPathTypeTC ::= TEXTUAL-CONVENTION
      -- This is a type 2 enumeration. This TC was extracted from
      -- prtMediaPathType in RFC 1759.
      STATUS
                 current
      DESCRIPTION
            "The type of the media path for this media path."
                   INTEGER {
      SYNTAX
                           other(1),
                           unknown(2),
                           longEdgeBindingDuplex(3),
                           shortEdgeBindingDuplex(4),
                           simplex(5)
                           }
Bergman, Lewis and McDonald Expires 8 April 2003 [Page 53]
```

```
INTERNET DRAFT
                 Printer MIB V2
                                           8 October 2002
_ _
-- Console Group textual conventions
_ _
PrtConsoleColorTC ::= TEXTUAL-CONVENTION
    -- This is a type 2 enumeration. This TC was extracted from
    -- prtConsoleColor in RFC 1759.
    STATUS
             current
   DESCRIPTION
        "The color of this light."
    SYNTAX INTEGER {
                 other(1),
                 unknown(2),
                 white(3),
                 red(4),
                 green(5),
                 blue(6),
                 cyan(7),
                 magenta(8),
                 yellow(9),
                 orange(10)
                                -- Not in RFC 1759
                 }
PrtConsoleDisableTC ::= TEXTUAL-CONVENTION
    -- This is a type 2 enumeration. This TC was extracted from
    -- prtConsoleDisable in RFC 1759.
    STATUS
             current
   DESCRIPTION
        "This value indicates whether or not input is accepted from
       the operator console. A value of 'enabled' indicates that
       input is accepted from the console, and a value of 'disabled'
       indicates that input is not accepted from the console. "
    SYNTAX INTEGER {
                 enabled(3),
                 disabled(4)
                 }
_ _
-- Alert Group textual conventions
PrtAlertTrainingLevelTC ::= TEXTUAL-CONVENTION
    -- This is a type 2 enumeration. This TC was extracted from
Bergman, Lewis and McDonald Expires 8 April 2003
                                                          [Page 54]
```

-- prtAlertTrainingLevel in RFC 1759. STATUS current DESCRIPTION

> "The level of training required to handle this alert, if human intervention is required. The noInterventionRequired value should be used if the event does not require any human intervention. The training level is an enumeration that is determined and assigned by the printer manufacturer based on the information or training required to handle this alert. The printer will break alerts into these different training levels. It is the responsibility of a management application in the system to determine how a particular alert is handled and how and to whom that alert is routed. The following are the four training levels of alerts:

Field Service - Alerts that typically require advanced training and technical knowledge of the printer and its subunits. An example of a technical person would be a manufacturer's Field Service representative, or other person formally trained by the manufacturer or similar representative.

Trained - Alerts that require an intermediate or moderate knowledge of the printer and its subunits. A typical example of such an alert is replacing a toner cartridge.

Untrained - Alerts that can be fixed without prior training either because the action to correct the alert is obvious or the printer can help the untrained person fix the problem. A typical example of such an alert is reloading paper trays or emptying output bins on a low end printer.

Management - Alerts that have to do with overall operation of and configuration of the printer. Examples of such management events are configuration change of subunits."

SYNTAX INTEGER {

```
other(1),
unknown(2),
untrained(3),
trained(4),
fieldService(5),
management(6),
noInterventionRequired(7)
}
```

PrtAlertGroupTC ::= TEXTUAL-CONVENTION -- This is a type 2 enumeration. Values in the range 1 to 29

Bergman, Lewis and McDonald Expires 8 April 2003

[Page 55]

Printer MIB V2 8 October 2002

-- must not be IANA-assigned without re-publishing Printer MIB. -- Values of 30 and greater are for use in MIBs that augment -- the Printer MIB, such as the Finisher MIB. -- This TC extracted from prtAlertGroup in RFC 1759. -- NOTE: This TC has been changed from a type 1 (in RFC 1759) -- to a type 2 enumeration to allow IANA-assigned extensions. STATUS current DESCRIPTION "The type of subunit within the printer model that this alert is related. Input, output, and markers are examples of printer model groups, i.e., examples of types of subunits. Wherever possible, the enumerations match the sub-identifier that identifies the relevant table in the Printer MIB. NOTE: Alert type codes have been added for the Host Resources MIB storage table and device table. These additional types are for situations in which the printer's storage and device objects must generate alerts (and possibly traps for critical alerts)." SYNTAX INTEGER { other(1), -- Values for Host Resources MIB hostResourcesMIBStorageTable(3), hostResourcesMIBDeviceTable(4), -- Values for Printer MIB generalPrinter(5), cover(6), localization(7), input(8), output(9), marker(10), markerSupplies(11), markerColorant(12), mediaPath(13), channel(14), interpreter(15), consoleDisplayBuffer(16), consoleLights(17), alert(18), -- Values (5) to (29) reserved for Printer MIB -- Values for Finisher MIB finDevice(30), -- Not in RFC 1759 finSupply(31), -- Not in RFC 1759 finSupplyMediaInput(32), -- Not in RFC 1759

Bergman, Lewis and McDonald Expires 8 April 2003 [Page 56]

```
finAttribute(33)
                          -- Not in RFC 1759
-- Values (30) to (39) reserved for Finisher MIB
 }
```

PrtAlertCodeTC ::= TEXTUAL-CONVENTION

-- This is a type 2 enumeration. This TC was extracted from -- prtAlertCode in RFC 1759. STATUS current DESCRIPTION

"The code that describes the type of alert for this entry in the table. Binary change event alerts describe states of the subunit while unary change event alerts describe a single event. The same alert code can be used for a binary change event or a unary change event, depending on implementation. Also, the same alert code can be used to indicate a critical or non-critical (warning) alert, depending on implementation. The value of prtAlertSeverityLevel specifies binary vs. unary and critical vs. non-critical for each event for the implementation.

While there are some specific codes for many subunits, the generic codes should be used for most subunit alerts. The network management station can then query the subunit specified by prtAlertGroup to determine further subunit status and other subunit information.

An agent shall not add two entries to the alert table for the same event, one containing a generic event code and the other containing a specific event code; the agent shall add only one entry in the alert table for each event; either generic (preferred) or specific, not both.

Implementation of the unary change event alertRemovalOfBinaryChangeEntry(1801) is optional. When implemented, this alert code shall indicate to network management stations that the trailing edge of a binary change event has occurred and the corresponding alert entry has been removed from the alert table. As with all events, the alertRemovalOfBinaryChangeEntry(1801) alert shall be placed at the end of the alert table. Such an alert table entry shall specify the following information:

prtAlertSeverityLevel warningUnaryChangeEvent(4) prtAlertTrainingLevel noInterventionRequired(7)

Bergman, Lewis and McDonald Expires 8 April 2003 [Page 57]

```
prtAlertGroup
                             alert(18)
    prtAlertGroupIndex
                             the index of the row in the
                             alert table of the binary
                             change event that this event
                             has removed.
    prtAlertLocation
                             unknown (-2)
    prtAlertCode
                            alertRemovalOfBinaryChangeEntry(1801)
    prtAlertDescription
                           <description or null string>
    prtAlertTime
                             the value of sysUpTime at
                             the time of the removal of the
                             binary change event from the
                              alert table.
    Optionally, the agent may generate a trap coincident with
    removing the binary change event and placing the unary change
    event alertRemovalOfBinaryChangeEntry(1801) in the alert
    table. For such a trap, the prtAlertIndex sent with the above
    trap parameters shall be the index of the
    alertRemovalOfBinaryChangeEvent row that was added to the
    prtAlertTable; not the index of the row that was removed from
    the prtAlertTable."
SYNTAX
          INTEGER {
              other(1),
                   -- an event that is not represented
                   -- by one of the alert codes
                   -- specified below.
              unknown(2),
                   -- The following generic codes are common to
                   -- multiple groups. The NMS may examine the
                   -- prtAlertGroup object to determine what group
                   -- to query for further information.
              coverOpen(3),
              coverClosed(4),
              interlockOpen(5),
              interlockClosed(6),
              configurationChange(7),
              jam(8),
              subunitMissing(9),
                                            -- Not in RFC 1759
                   -- The subunit tray, bin, etc.
                   -- has been removed.
              subunitLifeAlmostOver(10), -- Not in RFC 1759
              subunitLifeOver(11),--Not in RFC 1759subunitAlmostEmpty(12),--Not in RFC 1759subunitEmpty(13),--Not in RFC 1759subunitAlmostFull(14),--Not in RFC 1759
```

Bergman, Lewis and McDonald Expires 8 April 2003 [Page 58]

 subunitFull(15),
 -- Not in RFC 1759

 subunitNearLimit(16),
 -- Not in RFC 1759

 subunitAtLimit(17),
 -- Not in RFC 1759

 subunitOpened(18),
 -- Not in RFC 1759

 subunitClosed(19),
 -- Not in RFC 1759

 subunitTurnedOn(20),
 -- Not in RFC 1759

 subunitOffline(21),
 -- Not in RFC 1759

 subunitOffline(22),
 -- Not in RFC 1759

 subunitPowerSaver(23),
 -- Not in RFC 1759

 subunitWarmingUp(24),
 -- Not in RFC 1759

 subunitAdded(25),
 -- Not in RFC 1759

 subunitAdded(25), -- Not in RFC 1759 subunitRemoved(26), -- Not in RFC 1759 subunitResourceAdded(27), -- Not in RFC 1759 subunitResourceRemoved(28), -- Not in RFC 1759 subunitRecoverableFailure(29), -- Not in RFC 1759 subunitUnrecoverableFailure(30), -- Not in RFC 1759 subunitRecoverableStorageError(31), -- Not in RFC 1759 subunitUnrecoverableStorageError(32), -- Not in RFC 1759 subunitMotorFailure(33), -- Not in RFC 1759 subunitMemoryExhausted(34), -- Not in RFC 1759 subunitUnderTemperature(35), -- Not in RFC 1759 subunitOverTemperature(36), -- Not in RFC 1759
subunitTimingFailure(37), -- Not in RFC 1759 subunitThermistorFailure(38), -- Not in RFC 1759 -- General Printer group doorOpen(501), -- DEPRECATED -- Use coverOpened(3) doorClosed(502), -- DEPRECATED -- Use coverClosed(4) powerUp(503), powerDown(504), printerNMSReset(505), -- Not in RFC 1759 -- The printer has been reset by some -- network management station(NMS) -- writing into 'prtGeneralReset'. printerManualReset(506), -- Not in RFC 1759 -- The printer has been reset manually. printerReadyToPrint(507), -- Not in RFC 1759 -- The printer is ready to print. (i.e., -- not warming up, not in power save

```
-- state, not adjusting print quality,
     -- etc.).
-- Input Group
  inputMediaTrayMissing(801),
  inputMediaSizeChange(802),
  inputMediaWeightChange(803),
  inputMediaTypeChange(804),
  inputMediaColorChange(805),
  inputMediaFormPartsChange(806),
  inputMediaSupplyLow(807),
  inputMediaSupplyEmpty(808),
  inputMediaChangeRequest(809), -- Not in RFC 1759
      -- An interpreter has detected that a
      -- different medium is need in this input
      -- tray subunit. The prtAlertDescription may
      -- be used to convey a human readable
      -- description of the medium required to
      -- satisfy the request.
  inputManualInputRequest(810), -- Not in RFC 1759
     -- An interpreter has detected that manual
      -- input is required in this subunit. The
      -- prtAlertDescription may be used to convey
      -- a human readable description of the medium
      -- required to satisfy the request.
  inputTrayPositionFailure(811), -- Not in RFC 1759
      -- The input tray failed to position correctly.
  inputTrayElevationFailure(812),
                        -- Not in RFC 1759
  inputCannotFeedSizeSelected(813),
                        -- Not in RFC 1759
-- Output Group
  outputMediaTrayMissing(901),
  outputMediaTrayAlmostFull(902),
  outputMediaTrayFull(903),
  outputMailboxSelectFailure(904),
                        -- Not in RFC 1759
-- Marker group
  markerFuserUnderTemperature(1001),
  markerFuserOverTemperature(1002),
  markerFuserTimingFailure(1003),
                        -- Not in RFC 1759
  markerFuserThermistorFailure(1004),
                        -- Not in RFC 1759
  markerAdjustingPrintQuality(1005),
```

Bergman, Lewis and McDonald Expires 8 April 2003 [Page 60]

-- Not in RFC 1759 -- Marker Supplies group markerTonerEmpty(1101), markerInkEmpty(1102), markerPrintRibbonEmpty(1103), markerTonerAlmostEmpty(1104), markerInkAlmostEmpty(1105), markerPrintRibbonAlmostEmpty(1106), markerWasteTonerReceptacleAlmostFull(1107), markerWasteInkReceptacleAlmostFull(1108), markerWasteTonerReceptacleFull(1109), markerWasteInkReceptacleFull(1110), markerOpcLifeAlmostOver(1111), markerOpcLifeOver(1112), markerDeveloperAlmostEmpty(1113), markerDeveloperEmpty(1114), markerTonerCartridgeMissing(1115), -- Not in RFC 1759 -- Media Path Device Group mediaPathMediaTrayMissing(1301), mediaPathMediaTrayAlmostFull(1302), mediaPathMediaTrayFull(1303), mediaPathCannotDuplexMediaSelected(1304), -- Not in RFC 1759 -- Interpreter Group interpreterMemoryIncrease(1501), interpreterMemoryDecrease(1502), interpreterCartridgeAdded(1503), interpreterCartridgeDeleted(1504), interpreterResourceAdded(1505), interpreterResourceDeleted(1506), interpreterResourceUnavailable(1507), interpreterComplexPageEncountered(1509), -- Not in RFC 1759 -- The interpreter has encountered a page -- that is too complex for the resources that -- are available. -- Alert Group alertRemovalOfBinaryChangeEntry(1801) -- Not in RFC 1759 -- A binary change event entry has been -- removed from the alert table. This unary -- change alert table entry is added to the -- end of the alert table. }

Bergman, Lewis and McDonald Expires 8 April 2003 [Page 61]

END

```
6. The Printer MIB
Printer-MIB DEFINITIONS ::= BEGIN
IMPORTS
   MODULE-IDENTITY, OBJECT-TYPE, Counter32, Integer32, TimeTicks,
       NOTIFICATION-TYPE, OBJECT-IDENTITY, mib-2 FROM SNMPv2-SMI
   TEXTUAL-CONVENTION FROM SNMPv2-TC
   MODULE-COMPLIANCE, OBJECT-GROUP, NOTIFICATION-GROUP FROM
       SNMPv2-CONF
   hrDeviceIndex, hrStorageIndex FROM HOST-RESOURCES-MIB
   InterfaceIndexOrZero FROM IF-MIB
   PrtCoverStatusTC, PrtGeneralResetTC, PrtChannelTypeTC,
        PrtInterpreterLangFamilyTC, PrtInputTypeTC, PrtOutputTypeTC,
       PrtMarkerMarkTechTC, PrtMarkerSuppliesTypeTC, PrtConsoleColorTC,
       PrtConsoleDisableTC, PrtMediaPathTypeTC, PrtAlertGroupTC,
       PrtAlertTrainingLevelTC, PrtAlertCodeTC FROM IANA-PRINTER-MIB
    IANACharset FROM IANA-CHARSET-MIB;
   -- Note: RFC 1759 contained a CodedCharSet TC that referenced a
    -- non-existant IANA document. This is now an official IANA MIB
    -- and the CodedCharSet TC has been removed from this version of
    -- the MIB.
printmib MODULE-IDENTITY
   LAST-UPDATED "200210080000Z"
   ORGANIZATION "PWG IEEE/ISTO Printer Working Group"
    CONTACT-INFO
        "Harry Lewis
       IBM
       Phone (303) 924-5337
       Email: harryl@us.ibm.com
       http://www.pwg.org/mib/index.html"
    DESCRIPTION
        "The MIB module for management of printers."
    REVISION "200210080000Z"
   DESCRIPTION
        "Printer MIB v2.
       Moved all TCs to be maintained by IANA into the ianaPrinter MIB
          which is contained in this document.
       Five new OBJECT-GROUPs: prtAuxilliarySheetGroup,
          prtInputSwitchingGroup, prtGeneralV2Group,
```

Bergman, Lewis and McDonald Expires 8 April 2003 [Page 62]

prtAlertTableV2Group, prtChannelV2Group. Nine new objects added to those groups: prtAuxiliarySheetStartupPage, prtAuxiliarySheetBannerPage, prtGeneralPrinterName, prtGeneralSerialNumber, prtAlertCriticalEvents, prtAlertAllEvents, prtInputMediaLoadTimeout, prtInputNextIndex, prtChannelInformation. SYNTAX range changed from (0..65535) to (1..65535) for the index objects prtStorageRefSeqNumber and prtDeviceRefSeqNumber. SYNTAX range changed from (0..65535) to (0..2147483647) for the objects prtStorageRefIndex and prtDeviceRefIndex to agree with the Host Resources MIB. Defined a range for the objects with a SYNTAX of Integer32: prtOutputDefaultIndex, prtInputMediaDimFeedDirDeclared, prtInputMediaDimXFeedDirDeclared, prtInputMaxCapacity, prtInputCurrentLevel, prtInputMediaDimFeedDirChosen, prtInputMediaDimXFeedDirChosen, prtInputMediaWeight, prtInputMediaFormParts, prtOutputIndex, prtOutputMaxCapacity, prtOutputRemainingCapacity, prtOutputMaxDimFeedDir, prtOutputMaxDimXFeedDir, prtOutputMinDimFeedDir, prtOutputMinDimXFeedDir, prtMarkerAddressibilityFeedDir, prtMarkerAddressibilityXFeedDir, prtMarkerNorthMargin, prtMarkerSouthMargin, prtMarkerWestMargin, prtMarkerEastMargin, prtMarkerSuppliesMaxCapacity, prtMarkerSuppliesLevel, prtMarkerColorantTonality, prtMediaPathMaxSpeed, prtMediaPathMaxMediaFeedDir, prtMediaPathMaxMediaXFeedDir, prtMediaPathMinMediaFeedDir, prtMediaPathMinMediaXFeedDir, prtChannelIndex, prtChannelCurrentJobCntlLangIndex, prtInterpreterIndex, prtChannelDefaultPageDescLangIndex, prtConsoleOnTime, prtInterpreterFeedAddressibility, prtConsoleOffTime, prtInterpreterXFeedAddressibility, prtAlertIndex, prtAlertGroupIndex, prtAlertLocation. Changed SYNTAX from Integer32 to InterfaceIndexOrZero for prtChannelIfIndex. One new NOTIFICATION-GROUP: prtAlertTrapGroup which contains printerV2Alert. In MODULE-COMPLIANCE prtMIBCompliance, new OBJECT-GROUPs and the NOTIFICATION_GROUP, all in GROUP (not MANDATORY-GROUP) clauses. The nine new objects are optional, i.e., this draft is backward compatible with RFC 1759." REVISION "199411250000z" DESCRIPTION

Bergman, Lewis and McDonald Expires 8 April 2003 [Page 63]

```
INTERNET DRAFT Printer MIB V2 8 October 2002
        "The original version of this MIB, published as RFC1759."
    ::= \{ mib-2 \ 43 \}
-- Textual conventions for this MIB module
-- Generic unspecific textual conventions
PrtMediaUnitTC ::= TEXTUAL-CONVENTION
    -- This is a type 1 enumeration. Replaces MediaUnit in RFC 1759.
    -- Even though it is formally not allowed to change TC names, the WG
    -- decided this name change was necessary to clearly indicate this
    -- TC is from the Printer MIB.
   STATUS
             current
   DESCRIPTION
       "Units of measure for media dimensions."
    SYNTAX INTEGER {
                 tenThousandthsOfInches(3), -- .0001
                 micrometers(4)
                 }
MediaUnit ::= TEXTUAL-CONVENTION
    -- Replaced by prtMediaUnitTC.
    STATUS
           deprecated
   DESCRIPTION
        "Units of measure for media dimensions."
    SYNTAX INTEGER {
                 tenThousandthsOfInches(3), -- .0001
                 micrometers(4)
                 }
PrtCapacityUnitTC ::= TEXTUAL-CONVENTION
    -- This is a type 1 enumeration. Replaces CapacityUnit in RFC 1759.
    -- Even though it is formally not allowed to change TC names, the WG
    -- decided this name change was necessary due to the added values
    -- and to clearly indicate this TC is from the Printer MIB.
    STATUS
            current
   DESCRIPTION
        "Units of measure for media capacity."
    SYNTAX INTEGER {
                                            -- New, not in RFC 1759
                 other(1),
                                            -- New, not in RFC 1759
                 unknown(2),
                 tenThousandthsOfInches(3), -- .0001
                 micrometers(4),
Bergman, Lewis and McDonald Expires 8 April 2003 [Page 64]
```

```
INTERNET DRAFT
                 Printer MIB V2 8 October 2002
                 sheets(8),
                 feet(16),
                 meters(17),
               -- Values for Finisher MIB
                 items(18),
                                           -- New, not in RFC 1759
                 percent(19)
                                            -- New, not in RFC 1759
                 }
CapacityUnit ::= TEXTUAL-CONVENTION
   -- Replaced by prtCapacityUnitTC.
   STATUS
            deprecated
   DESCRIPTION
       "Units of measure for media capacity."
   SYNTAX INTEGER {
                 tenThousandthsOfInches(3), -- .0001
                 micrometers(4),
                 sheets(8),
                 feet(16),
                 meters(17)
                 }
PrtPrintOrientationTC ::= TEXTUAL-CONVENTION
   -- This value is a type 1 enumeration.
   STATUS
            current
   DESCRIPTION
       "A generic representation for printing orientation on a
       'page'."
   SYNTAX
             INTEGER {
                 other(1),
                 portrait(3),
                 landscape(4)
                 }
PrtSubUnitStatusTC ::= TEXTUAL-CONVENTION
   -- This is a type 1 enumeration. Replaces SubUnitStatus in RFC
   -- 1759. Even though it is formally not allowed to change TC names,
   -- the WG decided this name change was necessary to indicate this TC
   -- is from the Printer MIB.
   STATUS
            current
   DESCRIPTION
       "Status of a printer sub-unit.
       The SubUnitStatus is an integer that is the sum of 5 distinct
       values, Availability, Non-Critical, Critical, On-line, and
Bergman, Lewis and McDonald Expires 8 April 2003
                                                          [Page 65]
```

Transitioning. These values are: Availability Value 0 0000'b 2 0010'b 4 0100'b 6 0110'b 1 0001'b 3 0011'b 5 0101'b Available and Idle0Available and Standby2Available and Active4Available and Busy6 Available and BusyJUnavailable and OnRequest1Unavailable because Broken3 Available and Busy 6 Unknown Non-Critical No Non-Critical Alerts 0 0000'b Non-Critical Alerts 8 1000'b Critical 0 0000 16 1 0000'b No Critical Alerts Critical Alerts On-Line 0 0000'b 32 10 0000'b State is On-Line State is On-Line State is Off-Line Transitioning 0 At intended state 0000'b Transitioning to intended state 64 100 0000'b" SYNTAX INTEGER (0..126) SubUnitStatus ::= TEXTUAL-CONVENTION -- Replaced by prtSubUnitStatusTC. STATUS deprecated DESCRIPTION "Status of a printer sub-unit. The SubUnitStatus is an integer that is the sum of 5 distinct values, Availability, Non-Critical, Critical, On-line, and Transitioning. These values are: Availability Value

Bergman, Lewis and McDonald Expires 8 April 2003 [Page 66]

	Available and Idle Available and Standby Available and Active Available and Busy Unavailable and OnRequest Unavailable because Broken Unknown	0 2 4 6 1 3 5		0000'b 0010'b 0100'b 0110'b 0001'b 0001'b 0101'b	
Non	-Critical No Non-Critical Alerts Non-Critical Alerts	0 8		0000'b 1000'b	
Cri	tical				
	No Critical Alerts Critical Alerts	0 16	1	0000'b 0000'b	
On-	Line				
	State is On-Line State is Off-Line	0 32	10	d'0000 d'0000	
Tra	Transitioning				
	At intended state Transitioning to intended state	0 64	100	0000'b 0000'b"	
SYNTAX	INTEGER (0126)				
<pre>PresentOnOff ::= TEXTUAL-CONVENTION This is a type 1 enumeration. STATUS current DESCRIPTION "Presence and configuration of a device or feature." SYNTAX INTEGER { other(1), on(3), off(4), notPresent(5) } } }</pre>					
	dDescriptionStringTC ::= TEXTUAL- TC did not appear in RFC 1759. current TION	CONVENI	'ION		
Bergman, Le	wis and McDonald Expires 8 Ap	ril 200	3	[Page 67]	

```
"An object MUST use this textual convention when its
        'charset' is controlled by the value of
       prtGeneralCurrentLocalization."
    SYNTAX OCTET STRING (SIZE(0..255))
PrtConsoleDescriptionStringTC ::= TEXTUAL-CONVENTION
    -- This TC did not appear in RFC 1759.
    STATUS
           current
   DESCRIPTION
        "An object MUST use this textual convention when its
        'charset' is controlled by the value of
       prtConsoleLocalization."
    SYNTAX OCTET STRING (SIZE(0..255))
-- Channel Group textual-conventions
PrtChannelStateTC ::= TEXTUAL-CONVENTION
    -- This value is a type 1 enumeration. This TC was extracted from
    -- prtChannelState in RFC 1759.
    STATUS
             current
    DESCRIPTION
        "The state of this print job delivery channel. The value
       determines whether print data is allowed through this channel."
    SYNTAX
              INTEGER {
                  other(1),
                  printDataAccepted(3),
                  noDataAccepted(4)
                  }
-- Input/Output Group Textual Conventions
_ _
PrtOutputStackingOrderTC ::= TEXTUAL-CONVENTION
    -- This is a type 1 enumeration. This TC was extracted from
    -- prtOutputStackingOrder in RFC 1759.
    STATUS
             current
    DESCRIPTION
        "The current state of the stacking order for the associated
       output sub-unit. 'firstToLast' means that as pages are output,
       the front of the next page is placed against the back of the
       previous page. 'lastToFirst' means that as pages are output,
       the back of the next page is placed against the front of the
```

Bergman, Lewis and McDonald Expires 8 April 2003

Printer MIB V2

8 October 2002

[Page 68]

INTERNET DRAFT

```
previous page."
    SYNTAX INTEGER {
                 unknown(2),
                 firstToLast(3),
                  lastToFirst(4)
                  }
PrtOutputPageDeliveryOrientationTC ::= TEXTUAL-CONVENTION
    -- This is a type 1 enumeration. This TC was extracted from
    -- prtOutputPageDeliveryOrientation in RFC 1759.
    STATUS
             current
    DESCRIPTION
        "The reading surface that will be 'up' when pages are delivered
       to the associated output sub-unit. Values are Face-Up and Face
       Down (Note: interpretation of these values is, in general,
       context-dependent based on locale; presentation of these values
       to an end-user should be normalized to the expectations of the
       user."
    SYNTAX
             INTEGER {
                  faceUp(3),
                  faceDown(4)
                  }
___
-- Marker Group Textual Conventions
PrtMarkerCounterUnitTC ::= TEXTUAL-CONVENTION
    -- This value is a type 1 enumeration. This TC was extracted from
    -- prtMarkerCounterUnit in RFC 1759.
    STATUS
           current
    DESCRIPTION
        "The unit that will be used by the printer when reporting
       counter values for this marking sub-unit. The
       time units of measure are provided for a device like a
       strip recorder that does not or cannot track the physical
       dimensions of the media and does not use characters,
       lines or sheets."
    SYNTAX
            INTEGER {
                  tenThousandthsOfInches(3), -- .0001
                  micrometers(4),
                  characters(5),
                  lines(6),
                  impressions(7),
Bergman, Lewis and McDonald Expires 8 April 2003 [Page 69]
```

```
sheets(8),
                 dotRow(9),
                 hours(11),
                 feet(16),
                 meters(17)
                 }
PrtMarkerSuppliesSupplyUnitTC ::= TEXTUAL-CONVENTION
   -- This value is a type 1 enumeration. This TC was extracted from
    -- prtMarkerSuppliesSupplyUnit in RFC 1759.
   STATUS
             current
   DESCRIPTION
        "Unit of this marker supply container/receptacle."
   SYNTAX INTEGER {
                 other(1),
                                             -- New, not in RFC 1759
                 unknown(2),
                                             -- New, not in RFC 1759
                 tenThousandthsOfInches(3), -- .0001
                 micrometers(4),
                 impressions(7),
                                             -- New, not in RFC 1759
                 sheets(8),
                                             -- New, not in RFC 1759
                 hours(11),
                                             -- New, not in RFC 1759
                 thousandthsOfOunces(12),
                 tenthsOfGrams(13),
                 hundrethsOfFluidOunces(14),
                 tenthsOfMilliliters(15),
                 feet(16),
                                             -- New, not in RFC 1759
                 meters(17),
                                            -- New, not in RFC 1759
               -- Values for Finisher MIB
                 items(18), -- e.g. #staples. New, not in RFC 1759
                 percent(19)
                                             -- New, not in RFC 1759
                  }
PrtMarkerSuppliesClassTC ::= TEXTUAL-CONVENTION
   -- This value is a type 1 enumeration. This TC was extracted from
   -- prtMarkerSuppliesClass in RFC 1759.
   STATUS
             current
   DESCRIPTION
        "Indicates whether this supply entity represents a supply
       that is consumed or a receptacle that is filled."
   SYNTAX INTEGER {
                 other(1),
                 supplyThatIsConsumed(3),
                 receptacleThatIsFilled(4)
                 }
```

Bergman, Lewis and McDonald Expires 8 April 2003 [Page 70]

```
Printer MIB V2 8 October 2002
INTERNET DRAFT
PrtMarkerColorantRoleTC ::= TEXTUAL-CONVENTION
    -- This value is a type 1 enumeration. This TC was extracted from
   -- prtMarkerColorantRole in RFC 1759.
   STATUS
            current
   DESCRIPTION
        "The role played by this colorant."
   SYNTAX INTEGER { -- Colorant Role
                 other(1),
                 process(3),
                 spot(4)
                 }
PrtMarkerAddressabilityUnitTC ::= TEXTUAL-CONVENTION
   -- This value is a type 1 enumeration. This TC was extracted from
   -- prtMarkerAddressabilityUnit in RFC 1759.
   STATUS
            current
   DESCRIPTION
       "The unit of measure of distances, as applied to the marker's
       resolution."
   SYNTAX INTEGER {
                 tenThousandthsOfInches(3), -- .0001
                 micrometers(4)
                 }
-- Media Path Textual Conventions
PrtMediaPathMaxSpeedPrintUnitTC ::= TEXTUAL-CONVENTION
   -- This value is a type 1 enumeration. This TC was extracted from
    -- prtMediaPathMaxSpeedPrintUnit in RFC 1759.
   STATUS
           current
   DESCRIPTION
        "The unit of measure used in specifying the speed of all
       media paths in the printer."
   SYNTAX INTEGER {
                 tenThousandthsOfInchesPerHour(3), -- .0001/hour
                 micrometersPerHour(4),
                 charactersPerHour(5),
                 linesPerHour(6),
                 impressionsPerHour(7),
                 sheetsPerHour(8),
                 dotRowPerHour(9),
                 feetPerHour(16),
                 metersPerHour(17)
```

Bergman, Lewis and McDonald Expires 8 April 2003 [Page 71]

```
INTERNET DRAFT
                     Printer MIB V2
                                               8 October 2002
                }
-- Interpreter Group Textual Conventions
PrtInterpreterTwoWayTC ::= TEXTUAL-CONVENTION
   -- This is a type 1 enumeration. This TC was extracted from
    -- prtInterpreterTwoWay in RFC 1759.
   STATUS
             current
    DESCRIPTION
        "Indicates whether or not this interpreter returns information
       back to the host."
    SYNTAX INTEGER {
                 yes(3),
                 no(4)
                 }
-- Alert Group Textual Conventions
_ _
PrtAlertSeverityLevelTC ::= TEXTUAL-CONVENTION
    -- This value is a type 1 enumeration. This TC was extracted from
    -- prtAlertSeverityLevel in RFC 1759.
    STATUS
             current
   DESCRIPTION
        "The level of severity of this alert table entry. The printer
       determines the severity level assigned to each entry in the
       table. A critical alert is binary by nature and definition. A
       warning is defined to be a non-critical alert. The original and
       most common warning is unary. The binary warning was added later
       and given a more distinguished name."
    SYNTAX INTEGER {
                 other(1),
                 critical(3),
                 warning(4),
                 warningBinaryChangeEvent(5) -- New, not in RFC 1759
-- The General Printer Group
_ _
-- The general printer sub-unit is responsible for the overall
-- control and status of the printer. There is exactly one
-- general printer sub-unit in a printer.
Bergman, Lewis and McDonald Expires 8 April 2003 [Page 72]
```

Printer MIB V2 8 October 2002

prtGeneral OBJECT IDENTIFIER ::= { printmib 5 } prtGeneralTable OBJECT-TYPE SYNTAX SEQUENCE OF PrtGeneralEntry MAX-ACCESS not-accessible STATUS current DESCRIPTION "A table of general information per printer. Objects in this table are defined in various places in the MIB, nearby the groups to which they apply. They are all defined here to minimize the number of tables that would otherwise need to exist." ::= { prtGeneral 1 } prtGeneralEntry OBJECT-TYPE SYNTAX PrtGeneralEntry MAX-ACCESS not-accessible STATUS current DESCRIPTION "An entry exists in this table for each device entry in the host resources MIB device table with a device type of 'printer'. NOTE: The above description has been modified from RFC 1759 for clarification." INDEX { hrDeviceIndex } ::= { prtGeneralTable 1 } PrtGeneralEntry ::= SEQUENCE { -- Note that not all of the objects in this sequence are in -- the general printer group. The group to which an -- object belongs is tagged with a label "General", "Input" -- "Output", etc. after each entry in the following sequence. -prtGeneralConfigChanges Counter32, -- General prtGeneralCurrentLocalization Integer32, -- General prtGeneralReset PrtGeneralResetTC, -- General prtGeneralCurrentOperator OCTET STRING, -- Responsible Party prtGeneralServicePerson OCTET STRING, -- Responsible Party prtInputDefaultIndex Integer32, -- Input Bergman, Lewis and McDonald Expires 8 April 2003 [Page 73]

```
prtOutputDefaultIndex
                              Integer32, -- Output
                              Integer32, -- Marker
prtMarkerDefaultIndex
prtMediaPathDefaultIndex
                             Integer32, -- Media Path
                              Integer32, -- Console
prtConsoleLocalization
prtConsoleNumberOfDisplayLines Integer32, -- Console
prtConsoleNumberOfDisplayChars Integer32, -- Console
prtConsoleDisable
                              PrtConsoleDisableTC,
                                         -- Console,
prtAuxiliarySheetStartupPage PresentOnOff,
                                         -- AuxiliarySheet
prtAuxiliarySheetBannerPage PresentOnOff,
                                         -- AuxiliarySheet
prtGeneralPrinterName
                              OCTET STRING,
                                         -- General V2
prtGeneralSerialNumber
                               OCTET STRING,
                                         -- General V2
                              Counter32, -- Alert V2
prtAlertCriticalEvents
                               Counter32 -- Alert V2
prtAlertAllEvents
}
```

```
prtGeneralConfigChanges OBJECT-TYPE
   SYNTAX Counter32
```

MAX-ACCESS read-only STATUS current DESCRIPTION

> "Counts configuration changes within the printer. A configuration change is defined to be an action that results in a change to any MIB object other than those that reflect status or level, or those that act as counters or gauges. In addition, any action that results in a row being added or deleted from any table in the Printer MIB is considered a configuration change. Such changes will often affect the capability of the printer to service certain types of print jobs. Management applications may cache infrequently changed configuration information about sub units within the printer. This object should be incremented whenever the agent wishes to notify management applications that any cached configuration information for this device is to be considered 'stale'. At this point, the management application should flush any configuration information cached about this device and fetch new configuration information.

The following are examples of actions that would cause the prtGeneralConfigChanges object to be incremented:

Bergman, Lewis and McDonald Expires 8 April 2003 [Page 74]

Printer MIB V2 8 October 2002

```
- Adding an output bin
        - Changing the media in a sensing input tray
        - Changing the value of prtInputMediaType
        Note that the prtGeneralConfigChanges counter would not be
        incremented when an input tray is temporarily removed to load
        additional paper or when the level of an input device changes.
        NOTE: The above description has been modified from RFC 1759
        for clarification."
    ::= { prtGeneralEntry 1 }
prtGeneralCurrentLocalization OBJECT-TYPE
    SYNTAX Integer32 (1..65535)
    MAX-ACCESS read-write
    STATUS
           current
    DESCRIPTION
        "The value of the prtLocalizationIndex corresponding to the
        current language, country, and character set to be used for
        localized string values that are identified as being dependent
        on the value of this object. Note that this object does not
        apply to localized strings in the prtConsole group or to any
        object that is not explicitly identified as being localized
        according to prtGeneralCurrentLocalization. When an object's
        'charset' is controlled by the value of
        prtGeneralCurrentLocalization, it MUST specify
        PrtLocalizedDescriptionStringTC as its syntax.
        NOTE: The above description has been modified from RFC 1759
        for clarification."
   ::= { prtGeneralEntry 2 }
prtGeneralReset OBJECT-TYPE
    -- NOTE: In RFC 1759, the enumeration values were implicitly defined
    -- by this object.
    SYNTAX
             PrtGeneralResetTC
    MAX-ACCESS read-write
    STATUS
             current
    DESCRIPTION
        "Setting this value to 'powerCycleReset', 'resetToNVRAM', or
        'resetToFactoryDefaults' will result in the resetting of the
       printer. When read, this object will always have the value
        'notResetting(3)', and a SET of the value 'notResetting' shall
        have no effect on the printer. Some of the defined values are
```

Bergman, Lewis and McDonald Expires 8 April 2003 [Page 75]

```
INTERNET DRAFT
                          Printer MIB V2 8 October 2002
        optional. However, every implementation must support at least
       the values 'notResetting' and 'resetToNVRAM'."
    ::= { prtGeneralEntry 3 }
-- The Responsible Party group
prtGeneralCurrentOperator OBJECT-TYPE
    SYNTAX OCTET STRING (SIZE(0..127))
   MAX-ACCESS read-write
    STATUS
           current
    DESCRIPTION
        "The name of the person who is responsible for operating
        this printer. It is suggested that this string include
       information that would enable other humans to reach the
       operator, such as a phone number. As a convention to
       facilitate automatic notification of the operator by the
       agent or network management station, the phone number,
       fax number or email address should be indicated by the
       URL schemes 'tel:', 'fax:' and 'mailto:', respectively.
       If either the phone, fax, or email information is not
       available, then a line should not be included for this
       information.
       NOTE: For interoperability purposes, it is advisable to
       use email addresses formatted according to [RFC2822]
       requirements.
       NOTE: The above description has been modified from RFC 1759
       for clarification."
    ::= { prtGeneralEntry 4 }
prtGeneralServicePerson OBJECT-TYPE
    SYNTAX OCTET STRING (SIZE(0..127))
   MAX-ACCESS read-write
    STATUS
             current
```

DESCRIPTION "The name of the person responsible for servicing this printer. It is suggested that this string include information that would enable other humans to reach the service person, such as a phone number. As a convention to facilitate automatic notification of the operator by the agent or network management station, the phone number, fax number or email address should be indicated by the URL schemes 'tel:', 'fax:' and 'mailto:', respectively. If either the phone, fax, or email

Bergman, Lewis and McDonald Expires 8 April 2003 [Page 76]

Printer MIB V2 8 October 2002

```
information is not available, then a line should not
       be included for this information.
       NOTE: For interoperability purposes, it is advisable to use
       email addresses formatted per [RFC2822] requirements.
       NOTE: The above description has been modified from RFC 1759
       for clarification."
    ::= { prtGeneralEntry 5 }
-- Default indexes section
-- The following four objects are used to specify the indexes of
-- certain subunits used as defaults during the printing process.
prtInputDefaultIndex OBJECT-TYPE
    SYNTAX Integer32 (1..65535)
   MAX-ACCESS read-write
    STATUS
              current
   DESCRIPTION
        "The value of prtInputIndex corresponding to the default input
        sub-unit: that is, this object selects the default source of
        input media."
::= { prtGeneralEntry 6 }
prtOutputDefaultIndex OBJECT-TYPE
    -- A range has been added to the SYNTAX clause that was not in
    -- RFC 1759. Although this violates SNMP compatibility rules,
    -- it provides a more reasonable guide for SNMP managers.
    SYNTAX
             Integer32 (1..65535)
   MAX-ACCESS read-write
    STATUS
              current
   DESCRIPTION
        "The value of prtOutputIndex corresponding to the default
       output sub-unit; that is, this object selects the default
       output destination."
::= { prtGeneralEntry 7 }
prtMarkerDefaultIndex OBJECT-TYPE
    SYNTAX Integer32 (1..65535)
   MAX-ACCESS read-write
   STATUS
            current
   DESCRIPTION
        "The value of prtMarkerIndex corresponding to the
Bergman, Lewis and McDonald Expires 8 April 2003 [Page 77]
```

```
default marker sub-unit; that is, this object selects the
       default marker."
    ::= { prtGeneralEntry 8 }
prtMediaPathDefaultIndex OBJECT-TYPE
    SYNTAX Integer32 (1..65535)
   MAX-ACCESS read-write
   STATUS current
   DESCRIPTION
        "The value of prtMediaPathIndex corresponding to
        the default media path; that is, the selection of the
       default media path."
    ::= { prtGeneralEntry 9 }
-- Console general section
-- The following four objects describe overall parameters of the
-- printer console subsystem.
prtConsoleLocalization OBJECT-TYPE
    SYNTAX Integer32 (1..65535)
   MAX-ACCESS read-write
   STATUS
            current
   DESCRIPTION
        "The value of the prtLocalizationIndex corresponding to
        the language, country, and character set to be used for the
       console. This localization applies both to the actual display
       on the console as well as the encoding of these console objects
       in management operations. When an object's 'charset' is
       controlled by the value of prtConsoleLocalization, it MUST
       specify PrtConsoleDescriptionStringTC as its syntax.
       NOTE: The above description has been modified from RFC 1759
       for clarification."
    ::= { prtGeneralEntry 10 }
prtConsoleNumberOfDisplayLines OBJECT-TYPE
    SYNTAX Integer32 (0..65535)
   MAX-ACCESS read-only
    STATUS current
   DESCRIPTION
        "The number of lines on the printer's physical
       display. This value is 0 if there are no lines on the
       physical display or if there is no physical display"
    ::= { prtGeneralEntry 11 }
Bergman, Lewis and McDonald Expires 8 April 2003 [Page 78]
```

Printer MIB V2

prtConsoleNumberOfDisplayChars OBJECT-TYPE SYNTAX Integer32 (0..65535) MAX-ACCESS read-only STATUS current DESCRIPTION "The number of characters per line displayed on the physical display. This value is 0 if there are no lines on the physical display or if there is no physical display" ::= { prtGeneralEntry 12 } prtConsoleDisable OBJECT-TYPE -- In RFC 1759, the enumeration values were implicitly defined -- by this object. SYNTAX PrtConsoleDisableTC MAX-ACCESS read-write STATUS current DESCRIPTION "This value indicates how input is (or is not) accepted from the operator console. NOTE: The above description has been modified from RFC 1759 for clarification." ::= { prtGeneralEntry 13 } -- The Auxiliary Sheet Group _ _ -- The auxiliary sheet group allows the administrator to control -- the production of auxiliary sheets by the printer. This group -- contains only the "prtAuxiliarySheetStartupPage" and -- "prtAuxiliarySheetBannerPage" objects. prtAuxiliarySheetStartupPage OBJECT-TYPE SYNTAX PresentOnOff MAX-ACCESS read-write STATUS current DESCRIPTION "Used to enable or disable printing a startup page. If enabled, a startup page will be printed shortly after power-up, when the device is ready. Typical startup pages include test patterns and/or printer configuration information." ::= { prtGeneralEntry 14 } prtAuxiliarySheetBannerPage OBJECT-TYPE SYNTAX PresentOnOff Bergman, Lewis and McDonald Expires 8 April 2003 [Page 79]

```
MAX-ACCESS read-write
   STATUS
             current
   DESCRIPTION
        "Used to enable or disable printing banner pages at the
       beginning of jobs. This is a master switch which applies to all
        jobs, regardless of interpreter."
     ::= { prtGeneralEntry 15 }
-- Administrative section (The General V2 Group)
_ _
-- The following two objects are used to specify administrative
-- information assigned to the printer.
prtGeneralPrinterName OBJECT-TYPE
    SYNTAX OCTET STRING (SIZE (0..127))
   MAX-ACCESS read-write
   STATUS
           current
   DESCRIPTION
        "An administrator-specified name for this printer. Depending
       upon implementation of this printer, the value of this object
       may or may not be same as the value for the MIB-II 'SysName'
       object."
     ::= { prtGeneralEntry 16 }
prtGeneralSerialNumber OBJECT-TYPE
    SYNTAX OCTET STRING (SIZE (0..255))
   MAX-ACCESS read-write
   STATUS current
   DESCRIPTION
        "A recorded serial number for this device that indexes some
        type device catalog or inventory. This value is usually set by
       the device manufacturer but the MIB supports the option of
       writing for this object for site-specific administration of
       device inventory or tracking."
    ::= { prtGeneralEntry 17 }
-- General alert table section (Alert Table V2 Group)
_ _
-- The following two objects are used to specify counters
-- associated with the Alert Table.
prtAlertCriticalEvents OBJECT-TYPE
    SYNTAX Counter32
   MAX-ACCESS read-only
    STATUS
             current
Bergman, Lewis and McDonald Expires 8 April 2003
                                                           [Page 80]
```

Printer MIB V2 8 October 2002

DESCRIPTION "A running counter of the number of critical alert events that have been recorded in the alert table. The value of this object is RESET in the event of a power cycle operation (i.e., the value is not persistent." ::= { prtGeneralEntry 18 } prtAlertAllEvents OBJECT-TYPE SYNTAX Counter32 MAX-ACCESS read-only STATUS current DESCRIPTION "A running counter of the total number of alert event entries (critical and non-critical) that have been recorded in the alert table" ::= { prtGeneralEntry 19 } -- The Cover Table _ _ -- The cover portion of the General print sub-unit describes the -- covers and interlocks of the printer. The Cover Table has an -- entry for each cover and interlock. prtCover OBJECT IDENTIFIER ::= { printmib 6 } prtCoverTable OBJECT-TYPE SYNTAX SEQUENCE OF PrtCoverEntry MAX-ACCESS not-accessible STATUS current DESCRIPTION "A table of the covers and interlocks of the printer." ::= { prtCover 1 } prtCoverEntry OBJECT-TYPE SYNTAX PrtCoverEntry MAX-ACCESS not-accessible STATUS current DESCRIPTION "Information about a cover or interlock. Entries may exist in the table for each device index with a device type of 'printer'. NOTE: The above description has been modified from RFC 1759 for clarification." INDEX { hrDeviceIndex, prtCoverIndex } Bergman, Lewis and McDonald Expires 8 April 2003 [Page 81]

```
INTERNET DRAFT
                 Printer MIB V2
                                            8 October 2002
    ::= { prtCoverTable 1 }
PrtCoverEntry ::= SEQUENCE {
   Integer32,prtCoverDescriptionprtCoverStatusPrtCoverStatusPrtCoverStatus
    }
prtCoverIndex OBJECT-TYPE
   SYNTAX Integer32 (1..65535)
   MAX-ACCESS not-accessible
   STATUS current
   DESCRIPTION
        "A unique value used by the printer to identify this Cover sub
       unit. Although these values may change due to a major
       reconfiguration of the device (e.g. the addition of new cover
       sub-units to the printer), values SHOULD remain stable across
       successive printer power cycles.
       NOTE: The above description has been modified from RFC 1759
       for clarification."
    ::= { prtCoverEntry 1 }
prtCoverDescription OBJECT-TYPE
    -- In RFC 1759, the SYNTAX was OCTET STRING. This has been changed
    -- to a TC to better support localization of the object.
   SYNTAX PrtLocalizedDescriptionStringTC
   MAX-ACCESS read-only
   STATUS current
   DESCRIPTION
        "The manufacturer provided cover sub-mechanism name in the
       localization specified by prtGeneralCurrentLocalization."
    ::= { prtCoverEntry 2 }
prtCoverStatus OBJECT-TYPE
   -- NOTE: In RFC 1759, the enumeration values were implicitly defined
   -- by this object.
   SYNTAX PrtCoverStatusTC
   MAX-ACCESS read-only
   STATUS current
   DESCRIPTION
       "The status of this cover sub-unit."
    ::= { prtCoverEntry 3 }
```

8 October 2002 Printer MIB V2 INTERNET DRAFT -- The Localization Table _ _ -- The localization portion of the General printer sub-unit is -- responsible for identifying the natural language, country, and -- character set in which character strings are expressed. There -- may be one or more localizations supported per printer. The -- available localizations are represented by the Localization -- table. prtLocalization OBJECT IDENTIFIER ::= { printmib 7 } prtLocalizationTable OBJECT-TYPE SYNTAX SEQUENCE OF PrtLocalizationEntry MAX-ACCESS not-accessible STATUS current DESCRIPTION "The available localizations in this printer." ::= { prtLocalization 1 } prtLocalizationEntry OBJECT-TYPE SYNTAX PrtLocalizationEntry MAX-ACCESS not-accessible STATUS current DESCRIPTION "A description of a localization. Entries may exist in the table for each device index with a device type of 'printer'. NOTE: The above description has been modified from RFC 1759 for clarification." INDEX { hrDeviceIndex, prtLocalizationIndex } ::= { prtLocalizationTable 1 } PrtLocalizationEntry ::= SEQUENCE { prtLocalizationIndex Integer32, prtLocalizationLanguage OCTET STRING, prtLocalizationCountry OCTET STRING, prtLocalizationCharacterSet IANACharset prtLocalizationIndex OBJECT-TYPE SYNTAX Integer32 (1..65535) MAX-ACCESS not-accessible STATUS current DESCRIPTION Bergman, Lewis and McDonald Expires 8 April 2003 [Page 83]

```
"A unique value used by the printer to identify this
       localization entry. Although these values may change due to a
       major reconfiguration of the device (e.g., the addition of new
       localization data to the printer), values SHOULD remain
       stable across successive printer power cycles.
       NOTE: The above description has been modified from RFC 1759
       for clarification."
    ::= { prtLocalizationEntry 1 }
prtLocalizationLanguage OBJECT-TYPE
    -- Note: The size is fixed, was incorrectly 0..2 in RFC 1759.
    SYNTAX
            OCTET STRING (SIZE(2))
   MAX-ACCESS read-only
   STATUS current
   DESCRIPTION
        "A two character language code from ISO 639. Examples en,
        es, fr, de. NOTE: These examples were shown as upper case in
       RFC 1759 and are now shown as lower case to agree with ISO 639."
    ::= { prtLocalizationEntry 2 }
prtLocalizationCountry OBJECT-TYPE
    -- Note: The size is fixed, was incorrectly 0..2 in RFC 1759.
    SYNTAX OCTET STRING (SIZE(2))
   MAX-ACCESS read-only
    STATUS current
   DESCRIPTION
        "A two character country code from ISO 3166, a blank string
        (two space characters) shall indicate that the country is not
       defined. Examples: US, GB, FR, DE, ... "
    ::= { prtLocalizationEntry 3 }
prtLocalizationCharacterSet OBJECT-TYPE
    SYNTAX IANACharset
   MAX-ACCESS read-only
   STATUS current
   DESCRIPTION
      "The coded character set used for this localization."
    ::= { prtLocalizationEntry 4 }
-- The System Resources Tables
_ _
-- The Printer MIB makes use of the Host Resources MIB to
-- define system resources by referencing the storage
-- and device groups of the print group.
Bergman, Lewis and McDonald Expires 8 April 2003 [Page 84]
```

Printer MIB V2

[Page 85]

prtStorageRefTable OBJECT-TYPE SYNTAX SEQUENCE OF PrtStorageRefEntry MAX-ACCESS not-accessible STATUS current DESCRIPTION "This table defines which printer, amongst multiple printers serviced by one agent, owns which storage units. NOTE: The above description has been modified from RFC 1759 for clarification." ::= { prtGeneral 2 } prtStorageRefEntry OBJECT-TYPE SYNTAX PrtStorageRefEntry MAX-ACCESS not-accessible STATUS current DESCRIPTION "This table will have an entry for each entry in the Host Resources MIB storage table that represents storage associated with a printer managed by this agent. NOTE: The above description has been modified from RFC 1759 for clarification." INDEX { hrStorageIndex, prtStorageRefSeqNumber } ::= { prtStorageRefTable 1 } PrtStorageRefEntry ::= SEQUENCE { prtStorageRefSeqNumber Integer32, prtStorageRefIndex Integer32 } prtStorageRefSegNumber OBJECT-TYPE -- NOTE: The range has been changed from RFC 1759, which allowed a -- minumum value of zero. This was incorrect, since zero is not a -- valid index. SYNTAX Integer32 (1..65535) MAX-ACCESS not-accessible STATUS current DESCRIPTION "This value will be unique amongst all entries with a common value of hrStorageIndex. This object allows a storage entry to point to the multiple printer devices with which it is associated." ::= { prtStorageRefEntry 1 } Bergman, Lewis and McDonald Expires 8 April 2003

Printer MIB V2

prtStorageRefIndex OBJECT-TYPE -- NOTE: The range has been changed from RFC 1759 to be compatible -- with the defined range of hrDeviceIndex. SYNTAX Integer32 (0..2147483647) MAX-ACCESS read-only STATUS current DESCRIPTION "The value of the hrDeviceIndex of the printer device that this storageEntry is associated with." ::= { prtStorageRefEntry 2 } prtDeviceRefTable OBJECT-TYPE SYNTAX SEQUENCE OF PrtDeviceRefEntry MAX-ACCESS not-accessible STATUS current DESCRIPTION "This table defines which printer, amongst multiple printers serviced by one agent, is associated with which devices. NOTE: The above description has been modified from RFC 1759 for clarification." ::= { prtGeneral 3 } prtDeviceRefEntry OBJECT-TYPE SYNTAX PrtDeviceRefEntry MAX-ACCESS not-accessible STATUS current DESCRIPTION "This table will have an entry for each entry in the Host Resources MIB device table that represents a device associated with a printer managed by this agent. NOTE: The above description has been modified from RFC 1759 for clarification." INDEX { hrDeviceIndex, prtDeviceRefSeqNumber } ::= { prtDeviceRefTable 1 } PrtDeviceRefEntry ::= SEQUENCE { prtDeviceRefSeqNumber Integer32, prtDeviceRefIndex Integer32 } prtDeviceRefSeqNumber OBJECT-TYPE -- NOTE: The range has been changed from RFC 1759, which allowed a Bergman, Lewis and McDonald Expires 8 April 2003 [Page 86]

Printer MIB V2 8 October 2002

```
-- minumum value of zero. This was incorrect, since zero is not a
    -- valid index.
   SYNTAX
             Integer32 (1..65535)
   MAX-ACCESS not-accessible
    STATUS
              current
   DESCRIPTION
        "This value will be unique amongst all entries with a common
       value of hrDeviceIndex. This object allows a device entry to
       point to the multiple printer devices with which it is
       associated."
    ::= { prtDeviceRefEntry 1 }
prtDeviceRefIndex OBJECT-TYPE
    -- NOTE: The range has been changed from RFC 1759 to be compatible
    -- with the defined range of hrDeviceIndex.
             Integer32 (0..2147483647)
    SYNTAX
   MAX-ACCESS read-only
    STATUS
              current
   DESCRIPTION
        "The value of the hrDeviceIndex of the printer device that this
       deviceEntry is associated with."
    ::= { prtDeviceRefEntry 2 }
-- The Input Group
_ _
-- Input sub-units are managed as a tabular, indexed collection
-- of possible devices capable of providing media for input to
-- the printing process. Input sub-units typically have a
-- location, a type, an identifier, a set of constraints on
-- possible media sizes and potentially other media
-- characteristics, and may be capable of indicating current
-- status or capacity.
prtInput OBJECT IDENTIFIER ::= { printmib 8 }
prtInputTable OBJECT-TYPE
    SYNTAX
             SEQUENCE OF PrtInputEntry
   MAX-ACCESS not-accessible
    STATUS
            current
   DESCRIPTION
        "A table of the devices capable of providing media for input to
       the printing process."
    ::= { prtInput 2 }
prtInputEntry OBJECT-TYPE
Bergman, Lewis and McDonald Expires 8 April 2003 [Page 87]
```

Printer MIB V2

```
SYNTAX PrtInputEntry
    MAX-ACCESS not-accessible
    STATUS current
    DESCRIPTION
        "Attributes of a device capable of providing media for input to
        the printing process. Entries may exist in the table for each
        device index with a device type of 'printer'.
        NOTE: The above description has been modified from RFC 1759
        for clarification."
    INDEX { hrDeviceIndex, prtInputIndex }
    ::= { prtInputTable 1 }
PrtInputEntry ::= SEQUENCE {
   prtInputIndex
                                        Integer32,
   prtInputType
                                       PrtInputTypeTC,
                                       PrtMediaUnitTC,
   prtInputDimUnit
    prtInputMediaDimFeedDirDeclared Integer32,
    prtInputMediaDimXFeedDirDeclared Integer32,
   prtInputMediaDimFeedDirChosen Integer32,
   prtInputMediaDimreedDirChosenInteger32,prtInputCapacityUnitPrtCapacityUnitTC,
   prtInputMaxCapacity
                                       Integer32,
   prtInputCurrentLevel
                                       Integer32,
                                       PrtSubUnitStatusTC,
   prtInputStatus
   prtInputMediaName
                                       OCTET STRING,
   prtInputName
                                       OCTET STRING,
   prtInputVendorName
                                       OCTET STRING,
                                      OCTET STRING,
   prtInputModel
   prtInputVersion
                                      OCTET STRING,
   prtInputSerialNumber
                                      OCTET STRING,
                                   OCTET STRING,

PrtLocalizedDescriptionStringTC,

PresentOnOff,

Integer32,

OCTET STRING,

OCTET STRING,

Integer32,

Integer32,

Integer32,

Integer32,
   prtInputDescription
   prtInputSecurity
   prtInputMediaWeight
   prtInputMediaType
   prtInputMediaColor
   prtInputMediaFormParts
   prtInputMediaLoadTimeout
                                       Integer32
    prtInputNextIndex
    }
prtInputIndex OBJECT-TYPE
    SYNTAX Integer32 (1..65535)
    MAX-ACCESS not-accessible
    STATUS current
Bergman, Lewis and McDonald Expires 8 April 2003 [Page 88]
```

```
DESCRIPTION
        "A unique value used by the printer to identify this input
       sub-unit. Although these values may change due to a major
       reconfiguration of the device (e.g. the addition of new input
        sub-units to the printer), values SHOULD remain stable across
       successive printer power cycles.
       NOTE: The above description has been modified from RFC 1759
       for clarification."
    ::= { prtInputEntry 1 }
prtInputType OBJECT-TYPE
    -- NOTE: In RFC 1759, the enumeration values were implicitly
    -- defined by this object.
    SYNTAX
             PrtInputTypeTC
   MAX-ACCESS read-only
    STATUS
             current
   DESCRIPTION
        "The type of technology (discriminated primarily according to
        feeder mechanism type) employed by the input sub-unit. Note,
       the Input Class provides for a descriptor field to further
        qualify the other choice."
    ::= { prtInputEntry 2 }
prtInputDimUnit OBJECT-TYPE
    SYNTAX PrtMediaUnitTC
   MAX-ACCESS read-only
    STATUS current
   DESCRIPTION
        "The unit of measurement for use calculating and relaying
        dimensional values for this input sub-unit."
    ::= { prtInputEntry 3 }
prtInputMediaDimFeedDirDeclared OBJECT-TYPE
    -- NOTE: In RFC 1759, the range was not defined.
    SYNTAX Integer32 (-2..2147483647)
   MAX-ACCESS read-write
   STATUS
           current
    DESCRIPTION
        "This object provides the value of the declared dimension, in
        the feed direction, of the media that is (or, if empty, was or
       will be) in this input sub-unit. The feed direction is the
       direction in which the media is fed on this sub-unit. This
       dimension is measured in input sub-unit dimensional units
        (controlled by prtInputDimUnit, which uses PrtMediaUnitTC). If
```

Bergman, Lewis and McDonald Expires 8 April 2003 [Page 89]

this input sub-unit can reliably sense this value, the value is sensed by the printer and may not be changed by management requests. Otherwise, the value may be changed. The value (-1) means other and specifically means that this sub-unit places no restriction on this parameter. The value (-2) indicates unknown." ::= { prtInputEntry 4 } prtInputMediaDimXFeedDirDeclared OBJECT-TYPE -- NOTE: In RFC 1759, the range was not defined. Integer32 (-2..2147483647) SYNTAX MAX-ACCESS read-write STATUS current DESCRIPTION "This object provides the value of the declared dimension, in the cross feed direction, of the media that is (or, if empty, was or will be) in this input sub-unit. The cross feed direction is ninety degrees relative to the feed direction associated with this sub-unit. This dimension is measured in input sub-unit dimensional units (controlled by prtInputDimUnit, which uses PrtMediaUnitTC). If this input subunit can reliably sense this value, the value is sensed by the printer and may not be changed by management requests. Otherwise, the value may be changed. The value (-1) means other and specifically means that this sub-unit places no restriction on this parameter. The value (-2) indicates unknown." ::= { prtInputEntry 5 } prtInputMediaDimFeedDirChosen OBJECT-TYPE -- NOTE: In RFC 1759, the range was not defined. Integer32 (-2..2147483647) SYNTAX MAX-ACCESS read-only STATUS current DESCRIPTION "The printer will act as if media of the chosen dimension (in the feed direction) is present in this input source. Note that this value will be used even if the input tray is empty. Feed dimension measurements are taken relative to the feed direction associated with that sub-unit and are in input sub-unit dimensional units (controlled by prtInputDimUnit, which uses PrtMediaUnitTC). If the printer supports the declared dimension, the granted dimension is the same as the declared dimension. If not, the granted dimension is set to the closest dimension that the printer supports when the declared dimension is set. The value (-1) means other and specifically indicates

Bergman, Lewis and McDonald Expires 8 April 2003 [Page 90]

```
that this sub-unit places no restriction on this parameter. The
       value (-2)indicates unknown."
    ::= { prtInputEntry 6 }
prtInputMediaDimXFeedDirChosen OBJECT-TYPE
    -- NOTE: In RFC 1759, the range was not defined.
   SYNTAX Integer32 (-2..2147483647)
   MAX-ACCESS read-only
   STATUS
             current
   DESCRIPTION
        "The printer will act as if media of the chosen dimension (in
       the cross feed direction) is present in this input source. Note
       that this value will be used even if the input tray is empty.
       The cross feed direction is ninety degrees relative to the feed
       direction associated with this sub-unit. This dimension is
       measured in input sub-unit dimensional units (controlled by
       prtInputDimUnit, which uses PrtMediaUnitTC). If the printer
       supports the declare dimension, the granted dimension is the
       same as the declared dimension. If not, the granted dimension
       is set to the closest dimension that the printer supports when
       the declared dimension is set. The value (-1) means other and
       specifically indicates that this sub-unit places no restriction
       on this parameter. The value (-2) indicates unknown."
    ::= { prtInputEntry 7 }
prtInputCapacityUnit OBJECT-TYPE
    -- NOTE: In RFC 1759, the enumeration values were implicitly
    -- defined by this object.
   SYNTAX PrtCapacityUnitTC
   MAX-ACCESS read-only
   STATUS
           current
   DESCRIPTION
        "The unit of measurement for use in calculating and relaying
       capacity values for this input sub-unit."
    ::= { prtInputEntry 8 }
prtInputMaxCapacity OBJECT-TYPE
    -- NOTE: In RFC 1759, the range was not defined.
            Integer32 (-2..2147483647)
   SYNTAX
   MAX-ACCESS read-write
   STATUS
           current
   DESCRIPTION
        "The maximum capacity of the input sub-unit in input sub-unit
       capacity units (PrtCapacityUnitTC). There is no convention
       associated with the media itself so this value reflects claimed
Bergman, Lewis and McDonald Expires 8 April 2003
                                                           [Page 91]
```

```
capacity. If this input sub-unit can reliably sense this value,
       the value is sensed by the printer and may not be changed by
       management requests; otherwise, the value may be written (by a
       Remote Control Panel or a Management Application). The value
        (-1) means other and specifically indicates that the sub-unit
       places no restrictions on this parameter. The value (-2) means
       unknown."
    ::= { prtInputEntry 9 }
prtInputCurrentLevel OBJECT-TYPE
    -- NOTE: In RFC 1759, the range was not defined.
    SYNTAX
             Integer32 (-3..2147483647) -- in capacity units
                                            -- (PrtCapacityUnitTC).
   MAX-ACCESS read-write
   STATUS current
   DESCRIPTION
        "The current capacity of the input sub-unit in input sub-unit
       capacity units (PrtCapacityUnitTC). If this input sub-unit can
       reliably sense this value, the value is sensed by the printer
       and may not be changed by management requests; otherwise, the
       value may be written (by a Remote Control Panel or a Management
       Application). The value (-1) means other and specifically
       indicates that the sub-unit places no restrictions on this
       parameter. The value (-2) means unknown. The value (-3) means
       that the printer knows that at least one unit remains."
    ::= { prtInputEntry 10 }
prtInputStatus OBJECT-TYPE
   SYNTAX PrtSubUnitStatusTC
   MAX-ACCESS read-only
    STATUS
           current
   DESCRIPTION
        "The current status of this input sub-unit."
    ::= { prtInputEntry 11 }
prtInputMediaName OBJECT-TYPE
    SYNTAX OCTET STRING (SIZE(0..63))
   MAX-ACCESS read-write
   STATUS
           current
   DESCRIPTION
        "A description of the media contained in this input sub-unit;
       This description is to be used by a client to format and
       Localize a string for display to a human operator. This
       description is not processed by the printer. It is used to
       provide information not expressible in terms of the other
```

Bergman, Lewis and McDonald Expires 8 April 2003 [Page 92]

```
media attributes (e.g. prtInputMediaDimFeedDirChosen,
       prtInputMediaDimXFeedDirChosen, prtInputMediaWeight,
       prtInputMediaType)."
    -- The following reference was not included in RFC 1759.
    REFERENCE
         "The PWG Standardized Media Names specification [PWGMEDIA]
         contains the recommended values for this object. See also
         RFC XXXX Appendix C, 'Media Names', which lists the values
         Of standardized media names defined in ISO/IEC 10175.
RFC Editor: Replace XXXX with the number assigned to this document."
    ::= { prtInputEntry 12 }
               INPUT MEASUREMENT
_ _
_ _
_ _
        ^
_ _
_ _
_ _
                                                 direction
_ _
                                                 v
-- MaxCapacity |
                    Sheets
_ _
                    left
                               | CurrentLevel
_ _
                     in
                                     _ _
                     tray
                                      v
        v
___
-- The Extended Input Group
prtInputName OBJECT-TYPE
    SYNTAX OCTET STRING (SIZE(0..63))
    MAX-ACCESS read-write
    STATUS
             current
    DESCRIPTION
        "The name assigned to this input sub-unit."
    ::= { prtInputEntry 13 }
prtInputVendorName OBJECT-TYPE
             OCTET STRING (SIZE(0..63))
    SYNTAX
    MAX-ACCESS read-only
    STATUS
             current
    DESCRIPTION
        "The vendor name of this input sub-unit."
    ::= { prtInputEntry 14 }
prtInputModel OBJECT-TYPE
    SYNTAX OCTET STRING (SIZE(0..63))
Bergman, Lewis and McDonald Expires 8 April 2003 [Page 93]
```

```
8 October 2002
```

```
MAX-ACCESS read-only
    STATUS
           current
   DESCRIPTION
       "The model name of this input sub-unit."
    ::= { prtInputEntry 15 }
prtInputVersion OBJECT-TYPE
    SYNTAX OCTET STRING (SIZE(0..63))
   MAX-ACCESS read-only
   STATUS current
   DESCRIPTION
        "The version of this input sub-unit."
    ::= { prtInputEntry 16 }
prtInputSerialNumber OBJECT-TYPE
    SYNTAX OCTET STRING (SIZE(0..32))
   MAX-ACCESS read-only
    STATUS
            current
    DESCRIPTION
       "The serial number assigned to this input sub-unit."
    ::= { prtInputEntry 17 }
prtInputDescription OBJECT-TYPE
    -- In RFC 1759, the SYNTAX was OCTET STRING. This has been changed
    -- to a TC to better support localization of the object.
    SYNTAX PrtLocalizedDescriptionStringTC
   MAX-ACCESS read-only
   STATUS
           current
   DESCRIPTION
        "A free-form text description of this input sub-unit in the
       localization specified by prtGeneralCurrentLocalization."
    ::= { prtInputEntry 18 }
prtInputSecurity OBJECT-TYPE
    SYNTAX PresentOnOff
   MAX-ACCESS read-write
   STATUS
             current
   DESCRIPTION
        "Indicates if this input sub-unit has some security associated
       with it."
    ::= { prtInputEntry 19 }
-- The Input Media Group
_ _
-- The Input Media Group supports identification of media
Bergman, Lewis and McDonald Expires 8 April 2003 [Page 94]
```

-- installed or available for use on a printing device. -- Medium resources are identified by name, and include a -- collection of characteristic attributes that may further be -- used for selection and management of them. -- The Input Media group consists of a set of optional -- "columns" in the Input Table. In this manner, a minimally -- conforming implementation may choose to not support reporting -- of media resources if it cannot do so. prtInputMediaWeight OBJECT-TYPE -- NOTE: In RFC 1759, the range was not defined. SYNTAX Integer32 (-2..2147483647) MAX-ACCESS read-write STATUS current DESCRIPTION "The weight of the medium associated with this input sub-unit in grams / per meter squared. The value (-2) means unknown." ::= { prtInputEntry 20 } prtInputMediaType OBJECT-TYPE SYNTAX OCTET STRING (SIZE(0..63)) MAX-ACCESS read-write STATUS current DESCRIPTION "The name of the type of medium associated with this input sub unit. This name need not be processed by the printer; it might simply be displayed to an operator. NOTE: The above description has been modified from RFC 1759." -- The following reference was not included in RFC 1759. REFERENCE "The PWG Standardized Media Names specification [PWGMEDIA], section 3 Media Type Names, contains the recommended values for this object. Implementers may add additional string values. The naming conventions in ISO 9070 are recommended in order to avoid potential name clashes." ::= { prtInputEntry 21 } prtInputMediaColor OBJECT-TYPE SYNTAX OCTET STRING (SIZE(0..63)) MAX-ACCESS read-write STATUS current DESCRIPTION "The name of the color of the medium associated with this input sub-unit using standardized string values. Bergman, Lewis and McDonald Expires 8 April 2003 [Page 95]

```
NOTE: The above description has been modified from RFC 1759."
    -- The following reference was not included in RFC 1759.
   REFERENCE
        "The PWG Standardized Media Names specification [PWGMEDIA],
       section 4 Media Color Names, contains the recommended values
       for this object. Implementers may add additional string values.
       The naming conventions in ISO 9070 are recommended in order to
       avoid potential name clashes."
    ::= { prtInputEntry 22 }
prtInputMediaFormParts OBJECT-TYPE
    -- NOTE: In RFC 1759, the range was not defined.
   SYNTAX Integer32 (-2..2147483647)
   MAX-ACCESS read-write
   STATUS
            current
   DESCRIPTION
        "The number of parts associated with the medium
       associated with this input sub-unit if the medium is a
       multi-part form. The value (-1) means other and
       specifically indicates that the device places no
       restrictions on this parameter. The value (-2) means
       unknown."
    ::= { prtInputEntry 23 }
-- The Input Switching Group
_ _
-- The input switching group allows the administrator to set the
-- input subunit time-out for the printer and to control the
-- automatic input subunit switching by the printer when an input
-- subunit becomes empty.
prtInputMediaLoadTimeout OBJECT-TYPE
  SYNTAX Integer32 (-2..2147483647)
  MAX-ACCESS read-write
  STATUS current
  DESCRIPTION
        "When the printer is not able to print due to a subunit being
        empty or the requested media must be manually loaded, the
       printer will wait for the duration (in seconds) specified by
       this object. Upon expiration of the time-out, the printer will
       take the action specified by prtInputNextIndex.
       The event which causes the printer to enter the waiting state
        is product specific. If the printer is not waiting for manually
Bergman, Lewis and McDonald Expires 8 April 2003
                                                           [Page 96]
```

Printer MIB V2 8 October 2002

fed media, it may switch from an empty subunit to a different subunit without waiting for the time-out to expire. A value of (-1) implies 'other' or 'infinite' which translates to 'wait forever'. The action which causes printing to continue is product specific. A value of (-2) implies 'unknown'." ::= { prtInputEntry 24 } prtInputNextIndex OBJECT-TYPE SYNTAX Integer32 (-3..2147483647) MAX-ACCESS read-write STATUS current DESCRIPTION "The value of prtInputIndex corresponding to the input subunit which will be used when this input subunit is emptied and the time-out specified by prtInputMediaLoadTimeout expires. A value of zero(0) indicates that auto input switching will not occur when this input subunit is emptied. If the time-out specified by prtInputLoadMediaTimeout expires and this value is zero(0), the job will be aborted. A value of (-1) means other. The value (-2)means 'unknown' and specifically indicates that an implementation specific method will determine the next input subunit to use at the time this subunit is emptied and the time out expires. The value(-3) means input switching is not supported for this subunit." ::= { prtInputEntry 25 } -- The Output Group _ _ -- Output sub-units are managed as a tabular, indexed collection -- of possible devices capable of receiving media delivered from -- the printing process. Output sub-units typically have a -- location, a type, an identifier, a set of constraints on -- possible media sizes and potentially other characteristics, -- and may be capable of indicating current status or capacity. prtOutput OBJECT IDENTIFIER ::= { printmib 9 } prtOutputTable OBJECT-TYPE SYNTAX SEQUENCE OF PrtOutputEntry MAX-ACCESS not-accessible STATUS current DESCRIPTION "A table of the devices capable of receiving media delivered from the printing process." Bergman, Lewis and McDonald Expires 8 April 2003 [Page 97]

INTERNET DRAFT 8 October 2002 Printer MIB V2 ::= { prtOutput 2 } prtOutputEntry OBJECT-TYPE SYNTAX PrtOutputEntry MAX-ACCESS not-accessible STATUS current DESCRIPTION "Attributes of a device capable of receiving media delivered from the printing process. Entries may exist in the table for each device index with a device type of 'printer'. NOTE: The above description has been modified from RFC 1759 for clarification." INDEX { hrDeviceIndex, prtOutputIndex } ::= { prtOutputTable 1 } PrtOutputEntry ::= SEQUENCE { prtOutputIndex Integer32, PrtOutputTypeTC, prtOutputType PrtCapacityUnitTC, Integer32, prtOutputCapacityUnit prtOutputMaxCapacity Integer32, PrtSubUnitStatusTC, prtOutputRemainingCapacity prtOutputStatus OCTET STRING, prtOutputName OCTET STRING, prtOutputVendorName prtOutputModel OCTET STRING, OCTET STRING, prtOutputVersion OCTET STRING, PrtLocalizedDescriptionStringTC, PresentOnOff, prtOutputSerialNumber prtOutputDescription prtOutputSecurity PrtMediaUnitTC, prtOutputDimUnit Integer32, Integer32, Integer32, Integer32 prtOutputMaxDimFeedDir prtOutputMaxDimXFeedDir prtOutputMinDimFeedDir prtOutputMinDimXFeedDir Integer32, prtOutputStackingOrder PrtOutputStackingOrderTC, prtOutputPageDeliveryOrientation PrtOutputPageDeliveryOrientationTC, prtOutputBursting PresentOnOff, prtOutputDecollating PresentOnOff, prtOutputDecollating prtOutputPageCollated prtOutputOffsetStacking PresentOnOff, PresentOnOff } prtOutputIndex OBJECT-TYPE

Bergman, Lewis and McDonald Expires 8 April 2003 [Page 98]

Printer MIB V2

```
-- NOTE: In RFC 1759, the range was not defined.
    SYNTAX
             Integer32 (1..65535)
   MAX-ACCESS not-accessible
    STATUS current
    DESCRIPTION
        "A unique value used by this printer to identify this output
       sub-unit. Although these values may change due to a major
       reconfiguration of the sub-unit (e.g. the addition of new
       output devices to the printer), values SHOULD remain stable
       across successive printer power cycles.
       NOTE: The above description has been modified from RFC 1759
       for clarification."
    ::= { prtOutputEntry 1 }
prtOutputType OBJECT-TYPE
    -- NOTE: In RFC 1759, the enumeration values were implicitly defined
    -- by this object.
    SYNTAX PrtOutputTypeTC
   MAX-ACCESS read-only
   STATUS current
   DESCRIPTION
        "The type of technology supported by this output sub-unit."
    ::= { prtOutputEntry 2 }
prtOutputCapacityUnit OBJECT-TYPE
    SYNTAX PrtCapacityUnitTC
   MAX-ACCESS read-only
   STATUS current
   DESCRIPTION
        "The unit of measurement for use in calculating and relaying
       capacity values for this output sub-unit."
    ::= { prtOutputEntry 3 }
prtOutputMaxCapacity OBJECT-TYPE
    -- NOTE: In RFC 1759, the range was not defined.
            Integer32 (-2..2147483647)
    SYNTAX
   MAX-ACCESS read-write
    STATUS
            current
   DESCRIPTION
        "The maximum capacity of this output sub-unit in output sub-
       unit capacity units (PrtCapacityUnitTC). There is no convention
       associated with the media itself so this value essentially
       reflects claimed capacity. If this output sub-unit can reliably
        sense this value, the value is sensed by the printer and may
```

Bergman, Lewis and McDonald Expires 8 April 2003 [Page 99]

not be changed by management requests; otherwise, the value may be written (by a Remote Control Panel or a Management Application). The value (-1) means other and specifically indicates that the sub-unit places no restrictions on this parameter. The value (-2) means unknown." ::= { prtOutputEntry 4 } prtOutputRemainingCapacity OBJECT-TYPE -- NOTE: In RFC 1759, the range was not defined. SYNTAX Integer32 (-3..2147483647) MAX-ACCESS read-write STATUS current DESCRIPTION "The remaining capacity of the possible output sub-unit capacity in output sub-unit capacity units (PrtCapacityUnitTC) of this output sub-unit. If this output subunit can reliably sense this value, the value is sensed by the printer and may not be modified by management requests; otherwise, the value may be written (by a Remote Control Panel or a Management Application). The value (-1) means other and specifically indicates that the sub-unit places no restrictions on this parameter. The value (-2) means unknown. The value (-3) means that the printer knows that there remains capacity for at least one unit." ::= { prtOutputEntry 5 } prtOutputStatus OBJECT-TYPE SYNTAX PrtSubUnitStatusTC MAX-ACCESS read-only STATUS current DESCRIPTION "The current status of this output sub-unit." ::= { prtOutputEntry 6 } OUTPUT MEASUREMENT _ _ _ _ _ _ _ _ _ _ _ _ RemainingCapacity -- MaxCapacity _ _ v _ |direction _ _ _ _ Sheets _ _ in

Bergman, Lewis and McDonald Expires 8 April 2003 [Page 100]

-- v | Output _ _ _ +__ -- The Extended Output Group prtOutputName OBJECT-TYPE SYNTAX OCTET STRING (SIZE(0..63)) MAX-ACCESS read-write STATUS current DESCRIPTION "The name assigned to this output sub-unit." ::= { prtOutputEntry 7 } prtOutputVendorName OBJECT-TYPE SYNTAX OCTET STRING (SIZE(0..63)) MAX-ACCESS read-only STATUS current DESCRIPTION "The vendor name of this output sub-unit." ::= { prtOutputEntry 8 } prtOutputModel OBJECT-TYPE SYNTAX OCTET STRING (SIZE(0..63)) MAX-ACCESS read-only STATUS current DESCRIPTION "The model name assigned to this output sub-unit. NOTE: The above description has been modified from RFC 1759 for clarification." ::= { prtOutputEntry 9 } prtOutputVersion OBJECT-TYPE SYNTAX OCTET STRING (SIZE(0..63)) MAX-ACCESS read-only STATUS current DESCRIPTION "The version of this output sub-unit." ::= { prtOutputEntry 10 } prtOutputSerialNumber OBJECT-TYPE SYNTAX OCTET STRING (SIZE(0..63)) MAX-ACCESS read-only STATUS current DESCRIPTION Bergman, Lewis and McDonald Expires 8 April 2003 [Page 101] INTERNET DRAFT Printer MIB V2 8 October 2002 "The serial number assigned to this output sub-unit." ::= { prtOutputEntry 11 } prtOutputDescription OBJECT-TYPE -- In RFC 1759, the SYNTAX was OCTET STRING. This has been changed -- to a TC to better support localization of the object. SYNTAX PrtLocalizedDescriptionStringTC MAX-ACCESS read-only STATUS current DESCRIPTION "A free-form text description of this output sub-unit in the localization specified by prtGeneralCurrentLocalization." ::= { prtOutputEntry 12 } prtOutputSecurity OBJECT-TYPE SYNTAX PresentOnOff MAX-ACCESS read-write STATUS current DESCRIPTION "Indicates if this output sub-unit has some security associated with it and if that security is enabled or not." ::= { prtOutputEntry 13 } -- The Output Dimensions Group prtOutputDimUnit OBJECT-TYPE SYNTAX PrtMediaUnitTC MAX-ACCESS read-only STATUS current DESCRIPTION "The unit of measurement for use in calculating and relaying dimensional values for this output sub-unit." ::= { prtOutputEntry 14 } prtOutputMaxDimFeedDir OBJECT-TYPE -- NOTE: In RFC 1759, the range was not defined. SYNTAX Integer32 (-2..2147483647) MAX-ACCESS read-write STATUS current DESCRIPTION "The maximum dimensions supported by this output sub-unit for measurements taken parallel relative to the feed direction associated with that sub-unit in output sub-unit dimensional units (controlled by prtOutputDimUnit, which uses PrtMediaUnitTC). If this output sub-unit can

Bergman, Lewis and McDonald Expires 8 April 2003 [Page 102]

reliably sense this value, the value is sensed by the printer

and may not be changed with management protocol operations. The value (-1) means other and specifically indicates that the sub-unit places no restrictions on this parameter. The value (-2) means unknown. NOTE: The above description has been modified from RFC 1759 for clarification and to explain the purpose of (-1) and (-2)." ::= { prtOutputEntry 15 } prtOutputMaxDimXFeedDir OBJECT-TYPE -- NOTE: In RFC 1759, the range was not defined. SYNTAX Integer32 (-2..2147483647) MAX-ACCESS read-write STATUS current DESCRIPTION "The maximum dimensions supported by this output sub-unit for measurements taken ninety degrees relative to the feed direction associated with that sub-unit in output sub-unit dimensional units (controlled by prtOutputDimUnit, which uses PrtMediaUnitTC). If this output sub-unit can reliably sense this value, the value is sensed by the printer and may not be changed with management protocol operations. The value (-1) means other and specifically indicates that the sub-unit places no restrictions on this parameter. The value (-2) means unknown. NOTE: The above description has been modified from RFC 1759 for clarification and to explain the purpose of (-1) and (-2)." ::= { prtOutputEntry 16 } prtOutputMinDimFeedDir OBJECT-TYPE -- NOTE: In RFC 1759, the range was not defined. Integer32 (-2..2147483647) SYNTAX MAX-ACCESS read-write STATUS current DESCRIPTION "The minimum dimensions supported by this output sub-unit for measurements taken parallel relative to the feed direction associated with that sub-unit in output sub-unit dimensional units (controlled by prtOutputDimUnit, which uses PrtMediaUnitTC). If this output sub-unit can reliably sense this value, the value is sensed by the printer and may not be changed with management protocol operations. The value (-1) means other and specifically indicates that the

Bergman, Lewis and McDonald Expires 8 April 2003 [Page 103]

sub-unit places no restrictions on this parameter. The value (-2) means unknown. NOTE: The above description has been modified from RFC 1759 for clarification and to explain the purpose of (-1) and (-2)." ::= { prtOutputEntry 17 } prtOutputMinDimXFeedDir OBJECT-TYPE -- NOTE: In RFC 1759, the range was not defined. SYNTAX Integer32 (-2..2147483647) MAX-ACCESS read-write STATUS current DESCRIPTION "The minimum dimensions supported by this output sub-unit for measurements taken ninety degrees relative to the feed direction associated with that sub-unit in output sub-unit dimensional units (controlled by prtOutputDimUnit, which uses PrtMediaUnitTC). If this output sub-unit can reliably sense this value, the value is sensed by the printer and may not be changed with management protocol operations. The value (-1) means other and specifically indicates that the sub-unit places no restrictions on this parameter. The value (-2) means unknown. NOTE: The above description has been modified from RFC 1759 for clarification and to explain the purpose of (-1) and (-2)." ::= { prtOutputEntry 18 } -- The Output Features Group prtOutputStackingOrder OBJECT-TYPE -- NOTE: In RFC 1759, the enumeration values were implicitly -- defined by this object. PrtOutputStackingOrderTC SYNTAX MAX-ACCESS read-write STATUS current DESCRIPTION "The current state of the stacking order for the associated output sub-unit. 'FirstToLast' means that as pages are output the front of the next page is placed against the back of the previous page. 'LasttoFirst' means that as pages are output the back of the next page is placed against the front of the previous page." ::= { prtOutputEntry 19 }

Bergman, Lewis and McDonald Expires 8 April 2003 [Page 104]

Printer MIB V2

prtOutputPageDeliveryOrientation OBJECT-TYPE -- NOTE: In RFC 1759, the enumeration values were implicitly -- defined by this object. SYNTAX PrtOutputPageDeliveryOrientationTC MAX-ACCESS read-write STATUS current DESCRIPTION "The reading surface that will be 'up' when pages are delivered to the associated output sub-unit. Values are faceUp and faceDown. (Note: interpretation of these values is in general context-dependent based on locale; presentation of these values to an end-user should be normalized to the expectations of the user)." ::= { prtOutputEntry 20 } prtOutputBursting OBJECT-TYPE SYNTAX PresentOnOff MAX-ACCESS read-write STATUS current DESCRIPTION "This object indicates that the outputting sub-unit supports bursting, and if so, whether the feature is enabled. Bursting is the process by which continuous media is separated into individual sheets, typically by bursting along pre-formed perforations." ::= { prtOutputEntry 21 } prtOutputDecollating OBJECT-TYPE SYNTAX PresentOnOff MAX-ACCESS read-write STATUS current DESCRIPTION "This object indicates that the output supports decollating, and if so, whether the feature is enabled. Decollating is the process by which the individual parts within a multi-part form are separated and sorted into separate stacks for each part." ::= { prtOutputEntry 22 } prtOutputPageCollated OBJECT-TYPE SYNTAX PresentOnOff MAX-ACCESS read-write STATUS current DESCRIPTION "This object indicates that the output sub-unit supports page

Bergman, Lewis and McDonald Expires 8 April 2003 [Page 105]

collation, and if so, whether the feature is enabled. See RFC XXXX Appendix A, Glossary Of Terms, for definition of how this RFC Editor: change XXXX to the number assigned to this document. document defines collation. NOTE: The above description has been modified from RFC 1759 for clarification." ::= { prtOutputEntry 23 } prtOutputOffsetStacking OBJECT-TYPE SYNTAX PresentOnOff MAX-ACCESS read-write STATUS current DESCRIPTION "This object indicates that the output supports offset stacking, and if so, whether the feature is enabled. See RFC XXXX Appendix A, Glossary Of Terms, for how Offset Stacking is RFC Editor: change XXXX to the number assigned to this document. defined by this document. NOTE: The above description has been modified from RFC 1759 for clarification." ::= { prtOutputEntry 24 } -- The Marker Group -- A marker is the mechanism that produces marks on the print -- media. The marker sub-units and their associated supplies are -- represented by the Marker Group in the model. A printer can -- contain one or more marking mechanisms. Some examples of -- multiple marker sub-units are: a printer -- with separate markers for normal and magnetic ink or an -- imagesetter that can output to both a proofing device and -- final film. Each marking device can have its own set of -- characteristics associated with it, such as marking technology -- and resolution. prtMarker OBJECT IDENTIFIER ::= { printmib 10 } -- The printable area margins as listed below define an area of -- the print media which is guaranteed to be printable for all -- combinations of input, media paths, and interpreters for this -- marker. prtMarkerTable OBJECT-TYPE

Bergman, Lewis and McDonald Expires 8 April 2003 [Page 106]

SYNTAX SEQUENCE OF PrtMarkerEntry

INTERNET DRAFT Printer MIB V2 8 October 2002

```
MAX-ACCESS not-accessible
    STATUS current
    DESCRIPTION
        "The marker table provides a description of each marker
        sub-unit contained within the printer.
        NOTE: The above description has been modified from RFC 1759
        for clarification."
    ::= { prtMarker 2 }
prtMarkerEntry OBJECT-TYPE
    SYNTAX PrtMarkerEntry
    MAX-ACCESS not-accessible
    STATUS current
    DESCRIPTION
        "Entries in this table define the characteristics and status
        of each marker sub-unit in the printer.
        NOTE: The above description has been modified from RFC 1759
        for clarification."
    INDEX { hrDeviceIndex, prtMarkerIndex }
    ::= { prtMarkerTable 1 }
PrtMarkerEntry ::= SEQUENCE {
    prtMarkerIndex
                                      Integer32,
   prtMarkerMarkTech
                                      PrtMarkerMarkTechTC,
   prtMarkerCounterUnit
                                  PrtMarkerCounterUnitTC,
   prtMarkerLifeCountCounter32,prtMarkerPowerOnCountCounter32,prtMarkerProcessColorantsInteger32,prtMarkerSpotColorantsInteger32,prtMarkerAddressabilityUnitPrtMarkerAddressabilityUnitTC,
    prtMarkerLifeCount
                                      Counter32,
   prtMarkerAddressabilityFeedDir Integer32,
   prtMarkerAddressa.
prtMarkerNorthMargin
prtMarkerSouthMargin
*MarkerWestMargin
    prtMarkerAddressabilityXFeedDir Integer32,
   prtMarkerNorthMargin Integer32,
                                     Integer32,
                                     Integer32,
                                     Integer32,
    prtMarkerStatus
                                      PrtSubUnitStatusTC
    }
prtMarkerIndex OBJECT-TYPE
    SYNTAX Integer32 (1..65535)
    MAX-ACCESS not-accessible
Bergman, Lewis and McDonald Expires 8 April 2003 [Page 107]
```

```
STATUS current
   DESCRIPTION
        "A unique value used by the printer to identify this marking
       SubUnit. Although these values may change due to a major
       reconfiguration of the device (e.g. the addition of new marking
       sub-units to the printer), values SHOULD remain stable across
       successive printer power cycles.
       NOTE: The above description has been modified from RFC 1759
       for clarification."
    ::= { prtMarkerEntry 1 }
prtMarkerMarkTech OBJECT-TYPE
   -- NOTE: In RFC 1759, the enumeration values were implicitly
    -- defined by this object.
   SYNTAX PrtMarkerMarkTechTC
   MAX-ACCESS read-only
   STATUS current
   DESCRIPTION
       "The type of marking technology used for this marking
       sub-unit."
    ::= { prtMarkerEntry 2 }
prtMarkerCounterUnit OBJECT-TYPE
    -- NOTE: In RFC 1759, the enumeration values were implicitly
    -- defined by this object.
   SYNTAX
             PrtMarkerCounterUnitTC
   MAX-ACCESS read-only
   STATUS current
   DESCRIPTION
        "The unit that will be used by the printer when reporting
       counter values for this marking sub-unit. The time units of
       measure are provided for a device like a strip recorder that
       does not or cannot track the physical dimensions of the media
       and does not use characters, lines or sheets."
    ::= { prtMarkerEntry 3 }
prtMarkerLifeCount OBJECT-TYPE
   SYNTAX Counter32
   MAX-ACCESS read-only
   STATUS current
   DESCRIPTION
        "The count of the number of units of measure counted during the
       life of printer using units of measure as specified by
       prtMarkerCounterUnit.
```

Bergman, Lewis and McDonald Expires 8 April 2003 [Page 108]

Note: This object should be implemented as a persistent object with a reliable value throughout the lifetime of the printer." ::= { prtMarkerEntry 4 } prtMarkerPowerOnCount OBJECT-TYPE SYNTAX Counter32 MAX-ACCESS read-only STATUS current DESCRIPTION "The count of the number of units of measure counted since the equipment was most recently powered on using units of measure as specified by prtMarkerCounterUnit." ::= { prtMarkerEntry 5 } prtMarkerProcessColorants OBJECT-TYPE SYNTAX Integer32 (0..65535) MAX-ACCESS read-only STATUS current DESCRIPTION "The number of process colors supported by this marker. A process color of 1 implies monochrome. The value of this object and prtMarkerSpotColorants cannot both be 0. The value of prtMarkerProcessColorants must be 0 or greater. NOTE: The above description has been modified from RFC 1759 for clarification." ::= { prtMarkerEntry 6 } prtMarkerSpotColorants OBJECT-TYPE SYNTAX Integer32 (0..65535) MAX-ACCESS read-only STATUS current DESCRIPTION "The number of spot colors supported by this marker. The value of this object and prtMarkerProcessColorants cannot both be 0. Must be 0 or greater. NOTE: The above description has been modified from RFC 1759 for clarification." ::= { prtMarkerEntry 7 } prtMarkerAddressabilityUnit OBJECT-TYPE -- NOTE: In RFC 1759, the enumeration values were implicitly -- defined by this object. Bergman, Lewis and McDonald Expires 8 April 2003 [Page 109]

```
SYNTAX PrtMarkerAddressabilityUnitTC
   MAX-ACCESS read-only
   STATUS current
   DESCRIPTION
        "The unit of measure of distances, as applied to the marker's
       resolution.
       NOTE: The above description has been modified from RFC 1759
       for clarification."
    ::= { prtMarkerEntry 8 }
prtMarkerAddressabilityFeedDir OBJECT-TYPE
    -- NOTE: In RFC 1759, the range was not defined.
   SYNTAX Integer32 (-2..2147483647)
   MAX-ACCESS read-only
   STATUS
             current
   DESCRIPTION
        "The maximum number of addressable marking positions in the
       feed direction per 10000 units of measure specified by
       prtMarkerAddressabilityUnit. A value of (-1) implies 'other'
       or 'infinite' while a value of (-2) implies 'unknown'.
       NOTE: The above description has been modified from RFC 1759
       for clarification."
    ::= { prtMarkerEntry 9 }
prtMarkerAddressabilityXFeedDir OBJECT-TYPE
   -- NOTE: In RFC 1759, the range was not defined.
   SYNTAX
            Integer32 (-2..2147483647)
   MAX-ACCESS read-only
   STATUS
              current
   DESCRIPTION
        "The maximum number of addressable marking positions in the
       cross feed direction in 10000 units of measure specified by
       prtMarkerAddressabilityUnit. A value of (-1) implies 'other'
       or 'infinite' while a value of (-2) implies 'unknown'.
       NOTE: The above description has been modified from RFC 1759
       for clarification."
    ::= { prtMarkerEntry 10 }
prtMarkerNorthMargin OBJECT-TYPE
    -- NOTE: In RFC 1759, the range was not defined.
             Integer32 (-2..2147483647)
   SYNTAX
   MAX-ACCESS read-only
Bergman, Lewis and McDonald Expires 8 April 2003 [Page 110]
```

```
STATUS current
   DESCRIPTION
        "The margin, in units identified by prtMarkerAddressabilityUnit,
        from the leading edge of the medium as the medium flows through
       the marking engine with the side to be imaged facing the
       observer. The leading edge is the North edge and the other
       edges are defined by the normal compass layout of directions
       with the compass facing the observer. Printing within the area
       bounded by all four margins is guaranteed for all interpreters.
       The value (-2) means unknown."
    ::= { prtMarkerEntry 11 }
prtMarkerSouthMargin OBJECT-TYPE
   -- NOTE: In RFC 1759, the range was not defined.
   SYNTAX
             Integer32 (-2..2147483647)
   MAX-ACCESS read-only
   STATUS current
   DESCRIPTION
        "The margin from the South edge (see prtMarkerNorthMargin) of
       the medium in units identified by prtMarkerAddressabilityUnit.
       Printing within the area bounded by all four margins is
       guaranteed for all interpreters. The value (-2) means unknown."
    ::= { prtMarkerEntry 12 }
prtMarkerWestMargin OBJECT-TYPE
    -- NOTE: In RFC 1759, the range was not defined.
   SYNTAX Integer32 (-2..2147483647)
   MAX-ACCESS read-only
   STATUS current
   DESCRIPTION
        "The margin from the West edge (see prtMarkerNorthMargin) of
       the medium in units identified by prtMarkerAddressabilityUnit.
       Printing within the area bounded by all four margins is
       guaranteed for all interpreters. The value (-2) means unknown."
    ::= { prtMarkerEntry 13 }
prtMarkerEastMargin OBJECT-TYPE
   -- NOTE: In RFC 1759, the range was not defined.
            Integer32 (-2..2147483647)
   SYNTAX
   MAX-ACCESS read-only
   STATUS
           current
   DESCRIPTION
        "The margin from the East edge (see prtMarkerNorthMargin) of
       the medium in units identified by prtMarkerAddressabilityUnit.
       Printing within the area bounded by all four margins is
Bergman, Lewis and McDonald Expires 8 April 2003 [Page 111]
```

```
quaranteed for all interpreters. The value (-2) means unknown."
    ::= { prtMarkerEntry 14 }
prtMarkerStatus OBJECT-TYPE
    SYNTAX PrtSubUnitStatusTC
    MAX-ACCESS read-only
    STATUS current
    DESCRIPTION
        "The current status of this marker sub-unit."
    ::= { prtMarkerEntry 15 }
-- The Marker Supplies Group
prtMarkerSupplies OBJECT IDENTIFIER ::= { printmib 11 }
prtMarkerSuppliesTable OBJECT-TYPE
              SEQUENCE OF PrtMarkerSuppliesEntry
    SYNTAX
    MAX-ACCESS not-accessible
    STATUS current
    DESCRIPTION
        "A table of the marker supplies available on this printer."
    ::= { prtMarkerSupplies 1 }
prtMarkerSuppliesEntry OBJECT-TYPE
    SYNTAX PrtMarkerSuppliesEntry
    MAX-ACCESS not-accessible
    STATUS
            current
    DESCRIPTION
        "Attributes of a marker supply. Entries may exist in the table
        for each device index with a device type of 'printer'.
        NOTE: The above description has been modified from RFC 1759
        for clarification."
    INDEX { hrDeviceIndex, prtMarkerSuppliesIndex }
    ::= { prtMarkerSuppliesTable 1 }
PrtMarkerSuppliesEntry ::= SEQUENCE {
    prtMarkerSuppliesIndex Integer32,
    prtMarkerSuppliesMarkerIndex Integer32,
    prtMarkerSuppliesColorantIndex Integer32,
   prtMarkerSuppliesClass PrtMarkerSuppliesClassTC,
prtMarkerSuppliesType PrtMarkerSuppliesTypeTC
    prtMarkerSuppliesType
                                    PrtMarkerSuppliesTypeTC,
   prtMarkerSuppliesDescriptionPrtLocalizedDescriptionStringTC,prtMarkerSuppliesSupplyUnitPrtMarkerSuppliesSupplyUnitTC,
    prtMarkerSuppliesMaxCapacity Integer32,
```

INTERNET DRAFT

Bergman, Lewis and McDonald Expires 8 April 2003 [Page 112]

prtMarkerSuppliesLevel Integer32 prtMarkerSuppliesIndex OBJECT-TYPE SYNTAX Integer32 (1..65535) MAX-ACCESS not-accessible STATUS current DESCRIPTION "A unique value used by the printer to identify this marker supply. Although these values may change due to a major reconfiguration of the device (e.g. the addition of new marker supplies to the printer), values SHOULD remain stable across successive printer power cycles. NOTE: The above description has been modified from RFC 1759 for clarification." ::= { prtMarkerSuppliesEntry 1 } prtMarkerSuppliesMarkerIndex OBJECT-TYPE Integer32 (0..65535) SYNTAX MAX-ACCESS read-only current STATUS DESCRIPTION "The value of prtMarkerIndex corresponding to the marking sub unit with which this marker supply sub-unit is associated." ::= { prtMarkerSuppliesEntry 2 } prtMarkerSuppliesColorantIndex OBJECT-TYPE SYNTAX Integer32 (0..65535) MAX-ACCESS read-only STATUS current DESCRIPTION "The value of prtMarkerColorantIndex corresponding to the colorant with which this marker supply sub-unit is associated. This value shall be 0 if there is no colorant table or if this supply does not depend on a single specified colorant. NOTE: The above description has been modified from RFC 1759 for clarification." ::= { prtMarkerSuppliesEntry 3 } prtMarkerSuppliesClass OBJECT-TYPE -- NOTE: In RFC 1759, the enumeration values were implicitly -- defined by this object. SYNTAX PrtMarkerSuppliesClassTC Bergman, Lewis and McDonald Expires 8 April 2003 [Page 113]

```
MAX-ACCESS read-only
   STATUS
           current
   DESCRIPTION
        "Indicates whether this supply entity represents a supply that
       is consumed or a receptacle that is filled.
       NOTE: The above description has been modified from RFC 1759
       for clarification."
    ::= { prtMarkerSuppliesEntry 4 }
prtMarkerSuppliesType OBJECT-TYPE
    -- NOTE: In RFC 1759, the enumeration values were implicitly
    -- defined by this object.
   SYNTAX PrtMarkerSuppliesTypeTC
   MAX-ACCESS read-only
   STATUS
           current
   DESCRIPTION
       "The type of this supply."
    ::= { prtMarkerSuppliesEntry 5 }
prtMarkerSuppliesDescription OBJECT-TYPE
   -- In RFC 1759, the SYNTAX was OCTET STRING. This has been changed
    -- to a TC to better support localization of the object.
   SYNTAX PrtLocalizedDescriptionStringTC
   MAX-ACCESS read-only
   STATUS current
   DESCRIPTION
        "The description of this supply container/receptacle in the
       localization specified by prtGeneralCurrentLocalization."
    ::= { prtMarkerSuppliesEntry 6 }
prtMarkerSuppliesSupplyUnit OBJECT-TYPE
    -- NOTE: In RFC 1759, the enumeration values were implicitly
    -- defined by this object.
   SYNTAX
            PrtMarkerSuppliesSupplyUnitTC
   MAX-ACCESS read-only
   STATUS
             current
   DESCRIPTION
        "Unit of measure of this marker supply container/receptacle.
       NOTE: The above description has been modified from RFC 1759
       for clarification."
    ::= { prtMarkerSuppliesEntry 7 }
prtMarkerSuppliesMaxCapacity OBJECT-TYPE
Bergman, Lewis and McDonald Expires 8 April 2003 [Page 114]
```

```
-- NOTE: In RFC 1759, the range was not defined.
    SYNTAX
             Integer32 (-2..2147483647)
    MAX-ACCESS read-write
    STATUS
           current
    DESCRIPTION
        "The maximum capacity of this supply container/receptacle
        expressed in prtMarkerSuppliesSupplyUnit. If this supply
        container/receptacle can reliably sense this value, the value
        is reported by the printer and is read-only; otherwise, the
        value may be written (by a Remote Control Panel or a Management
        Application). The value (-1) means other and specifically
        indicates that the sub-unit places no restrictions on this
        parameter. The value (-2) means unknown."
    ::= { prtMarkerSuppliesEntry 8 }
prtMarkerSuppliesLevel OBJECT-TYPE
    -- NOTE: In RFC 1759, the range was not defined.
             Integer32 (-3..2147483647)
    SYNTAX
    MAX-ACCESS read-write
    STATUS
              current
    DESCRIPTION
        "The current level if this supply is a container; the remaining
        space if this supply is a receptacle. If this supply
        container/receptacle can reliably sense this value, the value
        is reported by the printer and is read-only; otherwise, the
        value may be written (by a Remote Control Panel or a Management
        Application). The value (-1) means other and specifically
        indicates that the sub-unit places no restrictions on this
        parameter. The value (-2) means unknown. A value of (-3) means
        that the printer knows that there is some supply/remaining
        space, respectively."
    ::= { prtMarkerSuppliesEntry 9 }
-- The Marker Colorant Group
prtMarkerColorant OBJECT IDENTIFIER ::= { printmib 12 }
prtMarkerColorantTable OBJECT-TYPE
    SYNTAX SEQUENCE OF PrtMarkerColorantEntry
    MAX-ACCESS not-accessible
    STATUS current
    DESCRIPTION
        "A table of all of the colorants available on the printer."
    ::= { prtMarkerColorant 1 }
```

Bergman, Lewis and McDonald Expires 8 April 2003 [Page 115]

```
Printer MIB V2
```

```
prtMarkerColorantEntry OBJECT-TYPE
    SYNTAX
             PrtMarkerColorantEntry
   MAX-ACCESS not-accessible
    STATUS current
    DESCRIPTION
        "Attributes of a colorant available on the printer. Entries may
        exist in the table for each device index with a device type of
        'printer'.
        NOTE: The above description has been modified from RFC 1759
        for clarification."
    INDEX { hrDeviceIndex, prtMarkerColorantIndex }
    ::= { prtMarkerColorantTable 1 }
PrtMarkerColorantEntry ::= SEQUENCE {
   prtMarkerColorantIndex
                             Integer32,
   prtMarkerColorantMarkerIndex Integer32,
prtMarkerColorantRole PrtMarkerColorantRoleTC,
    prtMarkerColorantValue
                                   OCTET STRING,
    prtMarkerColorantTonality Integer32
    }
prtMarkerColorantIndex OBJECT-TYPE
    SYNTAX
             Integer32 (1..65535)
    MAX-ACCESS not-accessible
    STATUS current
    DESCRIPTION
        "A unique value used by the printer to identify this colorant.
        Although these values may change due to a major reconfiguration
        of the device (e.g. the addition of new colorants to the
        printer) , values SHOULD remain stable across successive
        printer power cycles.
       NOTE: The above description has been modified from RFC 1759
       for clarification."
    ::= { prtMarkerColorantEntry 1 }
prtMarkerColorantMarkerIndex OBJECT-TYPE
    SYNTAX Integer32 (0..65535)
    MAX-ACCESS read-only
    STATUS
           current
    DESCRIPTION
        "The value of prtMarkerIndex corresponding to the marker sub
       unit with which this colorant entry is associated."
    ::= { prtMarkerColorantEntry 2 }
Bergman, Lewis and McDonald Expires 8 April 2003 [Page 116]
```

Printer MIB V2

```
prtMarkerColorantRole OBJECT-TYPE
    -- NOTE: In RFC 1759, the enumeration values were implicitly
    -- defined by this object.
    SYNTAX
           PrtMarkerColorantRoleTC
   MAX-ACCESS read-only
    STATUS
           current
   DESCRIPTION
       "The role played by this colorant."
    ::= { prtMarkerColorantEntry 3 }
prtMarkerColorantValue OBJECT-TYPE
    -- NOTE: The string length range has been increased from RFC 1759.
    SYNTAX OCTET STRING (SIZE(0..255))
   MAX-ACCESS read-only
   STATUS
             current
   DESCRIPTION
        "The name of the color of this colorant using standardized
        string names from ISO 10175 (DPA) and ISO 10180 (SPDL) such as:
           other
           unknown
           white
           red
           green
           blue
           cyan
           magenta
           yellow
           black
        Implementers may add additional string values. The naming
        conventions in ISO 9070 are recommended in order to avoid
       potential name clashes"
    ::= { prtMarkerColorantEntry 4 }
prtMarkerColorantTonality OBJECT-TYPE
    -- NOTE: In RFC 1759, the range was not defined.
            Integer32 (2..2147483647)
    SYNTAX
   MAX-ACCESS read-only
    STATUS
             current
   DESCRIPTION
        "The distinct levels of tonality realizable by a marking sub
       unit when using this colorant. This value does not include the
       number of levels of tonal difference that an interpreter can
       obtain by techniques such as half toning. This value must be at
       least 2."
```

Bergman, Lewis and McDonald Expires 8 April 2003 [Page 117]

Printer MIB V2 8 October 2002 ::= { prtMarkerColorantEntry 5 } -- The Media Path Group _ _ -- The media paths encompass the mechanisms in the printer that -- move the media through the printer and connect all other media -- related sub-units: inputs, outputs, markers and finishers. A -- printer contains one or more media paths. These are -- represented by the Media Path Group in the model. prtMediaPath OBJECT IDENTIFIER ::= { printmib 13 } prtMediaPathTable OBJECT-TYPE SYNTAX SEQUENCE OF PrtMediaPathEntry MAX-ACCESS not-accessible STATUS current DESCRIPTION "The media path table includes both physical and logical paths within the printer. NOTE: The above description has been modified from RFC 1759 for clarification." ::= { prtMediaPath 4 } prtMediaPathEntry OBJECT-TYPE SYNTAX PrtMediaPathEntry MAX-ACCESS not-accessible STATUS current DESCRIPTION "Entries may exist in the table for each device index with a device type of 'printer' Each entry defines the physical characteristics of and the status of the media path. The data provided indicates the maximum throughput and the media size limitations of these subunits. NOTE: The above description has been modified from RFC 1759 for clarification." INDEX { hrDeviceIndex, prtMediaPathIndex } ::= { prtMediaPathTable 1 } PrtMediaPathEntry ::= SEQUENCE { prtMediaPathIndex Integer32, prtMediaPathMaxSpeedPrintUnit PrtMediaPathMaxSpeedPrintUnitTC, prtMediaPathMediaSizeUnit PrtMediaUnitTC, prtMediaPathMaxSpeed Integer32, Bergman, Lewis and McDonald Expires 8 April 2003 [Page 118]

INTERNET DRAFT

```
prtMediaPathMaxMediaFeedDir
                                    Integer32,
    prtMediaPathMaxMediaXFeedDir
                                    Integer32,
   prtMediaPathMinMediaFeedDir
                                    Integer32,
   prtMediaPathMinMediaXFeedDir Integer32,
prtMediaPathType PrtMediaPathTypeTC,
   prtMediaPathTypePrtMediaPathTypeTC,prtMediaPathDescriptionPrtLocalizedDescriptionStringTC,prtMediaPathStatusPrtSubUnitStatus
    }
prtMediaPathIndex OBJECT-TYPE
    SYNTAX Integer32 (1..65535)
    MAX-ACCESS not-accessible
    STATUS
            current
    DESCRIPTION
        "A unique value used by the printer to identify this media
        path.Although these values may change due to a major
        reconfiguration of the device (e.g. the addition of new media
        paths to the printer), values SHOULD remain stable across
        successive printer power cycles.
        NOTE: The above description has been modified from RFC 1759
        for clarification."
    ::= { prtMediaPathEntry 1 }
prtMediaPathMaxSpeedPrintUnit OBJECT-TYPE
    -- NOTE: In RFC 1759, the enumeration values were implicitly
    -- defined by this object.
    SYNTAX PrtMediaPathMaxSpeedPrintUnitTC
    MAX-ACCESS read-only
    STATUS
              current
    DESCRIPTION
        "The unit of measure used in specifying the speed of all media
        paths in the printer."
    ::= { prtMediaPathEntry 2 }
prtMediaPathMediaSizeUnit OBJECT-TYPE
    SYNTAX PrtMediaUnitTC
    MAX-ACCESS read-only
    STATUS current
    DESCRIPTION
        "The units of measure of media size for use in calculating and
        relaying dimensional values for all media paths in the
        printer."
    ::= { prtMediaPathEntry 3 }
```

Printer MIB V2 8 October 2002

Bergman, Lewis and McDonald Expires 8 April 2003 [Page 119]

```
INTERNET DRAFT
                         Printer MIB V2 8 October 2002
prtMediaPathMaxSpeed OBJECT-TYPE
    -- NOTE: In RFC 1759, the range was not defined.
    SYNTAX
            Integer32 (-2..2147483647)
   MAX-ACCESS read-only
    STATUS
              current
   DESCRIPTION
       "The maximum printing speed of this media path expressed in
       prtMediaPathMaxSpeedUnit's. A value of (-1) implies 'other'."
    ::= { prtMediaPathEntry 4 }
prtMediaPathMaxMediaFeedDir OBJECT-TYPE
    -- NOTE: In RFC 1759, the range was not defined.
    SYNTAX
             Integer32 (-2..2147483647)
   MAX-ACCESS read-only
   STATUS current
   DESCRIPTION
        "The maximum physical media size in the feed direction of this
       media path expressed in units of measure specified by
       PrtMediaPathMediaSizeUnit. A value of (-1) implies 'unlimited'
       a value of (-2) implies 'unknown'.
       NOTE: The above description has been modified from RFC 1759
       for clarification."
    ::= { prtMediaPathEntry 5 }
prtMediaPathMaxMediaXFeedDir OBJECT-TYPE
    -- NOTE: In RFC 1759, the range was not defined.
    SYNTAX
            Integer32 (-2..2147483647)
   MAX-ACCESS read-only
   STATUS
             current
   DESCRIPTION
        "The maximum physical media size across the feed direction of
       this media path expressed in units of measure specified by
       prtMediaPathMediaSizeUnit. A value of (-2) implies 'unknown'.
       NOTE: The above description has been modified from RFC 1759
       for clarification."
    ::= { prtMediaPathEntry 6 }
prtMediaPathMinMediaFeedDir OBJECT-TYPE
    -- NOTE: In RFC 1759, the range was not defined.
    SYNTAX Integer32 (-2..2147483647)
   MAX-ACCESS read-only
   STATUS current
   DESCRIPTION
Bergman, Lewis and McDonald Expires 8 April 2003 [Page 120]
```

```
"The minimum physical media size in the feed direction of this
       media path expressed in units of measure specified by
       prtMediaPathMediaSizeUnit. A value of (-2) implies 'unknown'.
       NOTE: The above description has been modified from RFC 1759
       for clarification."
    ::= { prtMediaPathEntry 7 }
prtMediaPathMinMediaXFeedDir OBJECT-TYPE
    -- NOTE: In RFC 1759, the range was not defined.
            Integer32 (-2..2147483647)
    SYNTAX
   MAX-ACCESS read-only
    STATUS current
   DESCRIPTION
        "The minimum physical media size across the feed direction of
       this media path expressed in units of measure specified by
       prtMediaPathMediaSizeUnit. A value of (-2) implies 'unknown'.
       NOTE: The above description has been modified from RFC 1759
       for clarification."
    ::= { prtMediaPathEntry 8 }
prtMediaPathType OBJECT-TYPE
    -- NOTE: In RFC 1759, the enumeration values were implicitly
    -- defined by this object.
    SYNTAX PrtMediaPathTypeTC
   MAX-ACCESS read-only
    STATUS current
   DESCRIPTION
        "The type of the media path for this media path."
    ::= { prtMediaPathEntry 9 }
prtMediaPathDescription OBJECT-TYPE
   -- In RFC 1759, the SYNTAX was OCTET STRING. This has been changed
    -- to a TC to better support localization of the object.
    SYNTAX PrtLocalizedDescriptionStringTC
   MAX-ACCESS read-only
   STATUS current
   DESCRIPTION
        "The manufacturer-provided description of this media path in
        the localization specified by prtGeneralCurrentLocalization."
    ::= { prtMediaPathEntry 10 }
prtMediaPathStatus OBJECT-TYPE
    SYNTAX PrtSubUnitStatusTC
Bergman, Lewis and McDonald Expires 8 April 2003 [Page 121]
```

MAX-ACCESS read-only STATUS current DESCRIPTION "The current status of this media path." ::= { prtMediaPathEntry 11 } -- The Print Job Delivery Channel Group _ _ -- Print Job Delivery Channels are independent sources of print -- data. Here, print data is the term used for the information -- that is used to construct printed pages and may have both data -- and control aspects. The output of a channel is in a form -- suitable for input to one of the interpreters as a -- stream. A channel may be independently enabled (allowing -- print data to flow) or disabled (stopping the flow of -- print data). A printer may have one or more channels. ___ -- The Print Job Delivery Channel table describes the -- capabilities of the printer and not what is currently being -- performed by the printer _ _ -- Basically, the print job delivery channel abstraction -- describes the final processing step of getting the print data -- to an interpreter. It might include some level of -- decompression or decoding of print stream data. -- channel. All of these aspects are hidden in the channel -- abstraction. -- There are many kinds of print job delivery channels; some of -- which are based on networks and others which are not. For -- example, a channel can be a serial (or parallel) connection; -- it can be a service, such as the UNIX Line Printer Daemon -- (LPD), offering services over a network connection; or -- it could be a disk drive into which a floppy disk with -- the print data is inserted. Each print job delivery channel is -- identified by the electronic path and/or service protocol -- used to deliver print data to a print data interpreter. ___ -- Channel example Implementation _ _ -- serial port channel bi-directional data channel -- parallel port channel often uni-directional channel -- IEEE 1284 port channel bi-directional channel bi-directional -- SCSI port channel -- Apple PAP channel may be based on LocalTalk,

Bergman, Lewis and McDonald Expires 8 April 2003 [Page 122]

Ethernet or Tokentalk _ _ -- LPD Server channel TCP/IP based, port 515 -- LPD Server Channel -- Netware Remote Printer SPX/IPX based channel -- Netware Print Server SPX/IPX based channel _ _ -- It is easy to note that this is a mixed bag. There are -- some physical connections over which no (or very meager) -- protocols are run (e.g. the serial or old parallel ports) -- and there are services which often have elaborate -- protocols that run over a number of protocol stacks. In -- the end, what is important is the delivery of print data -- through the channel. -- The print job delivery channel sub-units are represented by -- the Print Job Delivery Channel Group in the Model. It has a -- current print job control language, which can be used to -- specify which interpreter is to be used for the print data and -- to query and change environment variables used by the -- interpreters (and Management Applications). There is also a -- default interpreter that is to be used if an interpreter is -- not explicitly specified using the Control Language. -- The first seven items in the Print Job Delivery Channel Table -- define the "channel" itself. A channel typically depends on -- other protocols and interfaces to provide the data that flows -- through the channel. -- Control of a print job delivery channel is largely limited to -- enabling or disabling the entire channel itself. It is likely -- that more control of the process of accessing print data -- will be needed over time. Thus, the ChannelType will -- allow type-specific data to be associated with each -- channel (using ChannelType specific groups in a fashion -- analogous to the media specific MIBs that are associated -- with the IANAIfType in the Interfaces Table). As a first -- step in this direction, each channel will identify the -- underlying Interface on which it is based. This is the -- eighth object in each row of the table. -- The Print Job Delivery Channel Table prtChannel OBJECT IDENTIFIER ::= { printmib 14 } prtChannelTable OBJECT-TYPE SYNTAX SEQUENCE OF PrtChannelEntry

Bergman, Lewis and McDonald Expires 8 April 2003 [Page 123]

Printer MIB V2

```
MAX-ACCESS not-accessible
    STATUS
             current
   DESCRIPTION
        "The channel table represents the set of input data sources
        which can provide print data to one or more of the
        interpreters available on a printer.
        NOTE: The above description has been modified from RFC 1759
        for clarification."
    ::= { prtChannel 1 }
prtChannelEntry OBJECT-TYPE
    SYNTAX PrtChannelEntry
   MAX-ACCESS not-accessible
   STATUS current
   DESCRIPTION
        "Entries may exist in the table for each device index with a
        device type of 'printer'. Each channel table entry is
        characterized by a unique protocol stack and/or addressing.
        The channel may also have printer dependent features that are
        associated with a printing language.
        NOTE: The above description has been modified from RFC 1759
        for clarification."
    INDEX { hrDeviceIndex, prtChannelIndex }
    ::= { prtChannelTable 1 }
PrtChannelEntry ::= SEQUENCE {
   prtChannelIndex
                                        Integer32,
   prtChannelType
                                       PrtChannelTypeTC,
                                        OCTET STRING,
   prtChannelProtocolVersion
   prtChannelCurrentJobCntlLangIndex Integer32,
prtChannelDefaultPageDescLangIndex Integer32,
                                        PrtChannelStateTC,
   prtChannelState
   prtChannelIfIndex
                                        InterfaceIndexOrZero,
   prtChannelStatus
                                       PrtSubUnitStatusTC,
                                       OCTET STRING
   prtChannelInformation
    }
prtChannelIndex OBJECT-TYPE
    -- NOTE: In RFC 1759, the range was not defined.
   SYNTAX Integer32 (1..65535)
   MAX-ACCESS not-accessible
   STATUS current
   DESCRIPTION
Bergman, Lewis and McDonald Expires 8 April 2003 [Page 124]
```

"A unique value used by the printer to identify this data channel. Although these values may change due to a major reconfiguration of the device (e.g. the addition of new data channels to the printer), values SHOULD remain stable across successive printer power cycles. NOTE: The above description has been modified from RFC 1759 for clarification." ::= { prtChannelEntry 1 } prtChannelType OBJECT-TYPE -- NOTE: In RFC 1759, the enumeration values were implicitly -- defined by this object. SYNTAX PrtChannelTypeTC MAX-ACCESS read-only STATUS current DESCRIPTION "The type of this print data channel. This object provides the linkage to ChannelType-specific groups that may (conceptually) extend the prtChannelTable with additional details about that channel." ::= { prtChannelEntry 2 } prtChannelProtocolVersion OBJECT-TYPE SYNTAX OCTET STRING (SIZE(0..63)) MAX-ACCESS read-only STATUS current DESCRIPTION "The version of the protocol used on this channel. The format used for version numbering depends on prtChannelType." ::= { prtChannelEntry 3 } prtChannelCurrentJobCntlLangIndex OBJECT-TYPE -- NOTE: In RFC 1759, the range was not defined. SYNTAX Integer32 (0..65535) MAX-ACCESS read-write STATUS current DESCRIPTION "The value of prtInterpreterIndex corresponding to the Control Language Interpreter for this channel. This interpreter defines the syntax used for control functions, such as querying or changing environment variables and identifying job boundaries (e.g. PJL, PostScript, NPAP). A value of zero indicates that there is no current Job Control Language Interpreter for this channel.

Bergman, Lewis and McDonald Expires 8 April 2003 [Page 125]

NOTE: The above description has been modified from RFC 1759 for clarification." ::= { prtChannelEntry 4 } prtChannelDefaultPageDescLangIndex OBJECT-TYPE -- NOTE: In RFC 1759, the range was not defined. SYNTAX Integer32 (0..65535) MAX-ACCESS read-write STATUS current DESCRIPTION "The value of prtInterpreterIndex corresponding to the Page Description Language Interpreter for this channel. This interpreter defines the default Page Description Language interpreter to be used for the print data unless the Control Language is used to select a specific interpreter (e.g., PCL, PostScript Language, auto-sense). A value of zero indicates that there is no default page description language interpreter for this channel. NOTE: The above description has been modified from RFC 1759 for clarification." ::= { prtChannelEntry 5 } prtChannelState OBJECT-TYPE -- NOTE: In RFC 1759, the enumeration values were implicitly -- defined by this object. SYNTAX PrtChannelStateTC MAX-ACCESS read-write STATUS current DESCRIPTION "The state of this print data channel. The value determines whether control information and print data is allowed through this channel or not." ::= { prtChannelEntry 6 } prtChannelIfIndex OBJECT-TYPE SYNTAX InterfaceIndexOrZero -- Was Integer32 in RFC 1759. MAX-ACCESS read-write STATUS current DESCRIPTION "The value of ifIndex in the ifTable; see the Interfaces Group MIB [RFC2863] which corresponds to this channel. When more than one row of the ifTable is relevant, this is the index of the row representing the topmost layer in the Bergman, Lewis and McDonald Expires 8 April 2003 [Page 126]

```
interface hierarchy. A value of zero indicates that no
       interface is associated with this channel.
       NOTE: The above description has been modified from RFC 1759
       for clarification."
    ::= { prtChannelEntry 7 }
prtChannelStatus OBJECT-TYPE
    SYNTAX
             PrtSubUnitStatusTC
   MAX-ACCESS read-only
   STATUS current
   DESCRIPTION
        "The current status of the channel."
    ::= { prtChannelEntry 8 }
prtChannelInformation OBJECT-TYPE
    SYNTAX OCTET STRING (SIZE (0..255))
   MAX-ACCESS read-only
   STATUS current
   DESCRIPTION
        "Auxiliary information to allow a printing application to use
       the channel for data submission to the printer. An application
       capable of using a specific PrtChannelType should be able to
       use the combined information from the prtChannelInformation and
       other channel and interface group objects to 'bootstrap' its
       use of the channel. prtChannelInformation is not intended to
       provide a general channel description, nor to provide
       information that is available once the channel is in use.
       The encoding and interpretation of the prtChannelInformation
       object is specific to channel type. The description of each
       PrtChannelType enum value for which prtChannelInformation is
       defined specifies the appropriate encoding and interpretation,
       including interaction with other objects. For channel types
       that do not specify a prtChannelInformation value, its value
       shall be null (0 length).
       When a new PrtChannelType enumeration value is registered, its
       accompanying description must specify the encoding and
        interpretation of the prtChannelInformation value for the
       channel type. prtChannelInformation semantics for an existing
       PrtChannelType may be added or amended in the same manner as
       described in section 2.4.1 for type 2 enumeration values.
       The prtChannelInformation specifies values for a collection of
Bergman, Lewis and McDonald Expires 8 April 2003 [Page 127]
```

channel attributes, represented as text according to the following rules:

1. The prtChannelInformation is not affected by localization.

2. The prtChannelInformation is a list of entries representing the attribute values. Each entry consists of the following items, in order:

a. A keyword, composed of alphabetic characters (A-Z, a-z) represented by their NVT ASCII [RFC854] codes, that identifies a channel attribute,

b. The NVT ASCII code for an Equals Sign (=) (code 61) to delimit the keyword,

c. A data value encoded using rules specific to the PrtChannelType to with the prtChannelInformation applies which must in no case allow an octet with value 10 (the NVT ASCII Line Feed code),

d. the NVT ASCII code for a Line Feed character (code 10) to delimit the data value.

No other octets shall be present.

Keywords are case-sensitive. Conventionally, keywords are capitalized (including each word of a multi-word keyword) and since they occupy space in the prtChannelInformation, they are kept short.

3. If a channel attribute has multiple values, it is represented by multiple entries with the same keyword, each specifying one value. Otherwise, there shall be at most one entry for each attribute.

4. By default, entries may appear in any order. If there are ordering constraints for particular entries, these must be specified in their definitions.

5. The prtChannelInformation value by default consists of text represented by NVT ASCII graphics character codes. However, other representations may be specified:

a. In cases where the prtChannelInformation value contains

Bergman, Lewis and McDonald Expires 8 April 2003 [Page 128]

information not normally coded in textual form, whatever symbolic representation is conventionally used for the information should be used for encoding the prtChannelInformation value. (For instance, a binary port value might be represented as a decimal number using NVT ASCII codes.) Such encoding must be specified in the definition of the value.

b. The value may contain textual information in a character set other than NVT ASCII graphics characters. (For instance, an identifier might consist of ISO 10646 text encoded using the UTF-8 encoding scheme.) Such a character set and its encoding must be specified in the definition of the value.

6. For each PrtChannelType for which prtChannelInformation entries are defined, the descriptive text associated with the PrtChannelType enumeration value shall specify the following information for each entry:

- Title: Brief description phrase, e.g.: 'Port name', 'Service Name', etc.
- Keyword: The keyword value, e.g.: 'Port' or 'Service'
- The encoding of the entry value if it cannot be Syntax: directly represented by NVT ASCII.
- 'Mandatory', 'Optional', or 'Conditionally Status: Mandatory'
- Multiplicity: 'Single' or 'Multiple' to indicate whether the entry may be present multiple times.
- Description: Description of the use of the entry, other information required to complete the definition (e.q.: ordering constraints, interactions between entries).

Applications that interpret prtChannelInformation should ignore unrecognized entries, so they are not affected if new entry types are added."

::= { prtChannelEntry 9 }

Bergman, Lewis and McDonald Expires 8 April 2003 [Page 129]

Printer MIB V2

```
-- The Interpreter Group
_ _
-- The interpreter sub-units are responsible for the conversion
-- of a description of intended print instances into images that
-- are to be marked on the media. A printer may have one or more
-- interpreters. The interpreter sub-units are represented by the
-- Interpreter Group in the Model. Each interpreter is generally
-- implemented with software running on the System Controller
-- sub-unit. The Interpreter Table has one entry per interpreter
-- where the interpreters include both Page Description Language
-- (PDL) Interpreters and Control Language Interpreters.
prtInterpreter OBJECT IDENTIFIER ::= { printmib 15 }
        Interpreter Table
prtInterpreterTable OBJECT-TYPE
    SYNTAX SEQUENCE OF PrtInterpreterEntry
    MAX-ACCESS not-accessible
    STATUS
           current
    DESCRIPTION
        "The interpreter table is a table representing the
        interpreters in the printer. An entry shall be placed in the
        interpreter table for each interpreter on the printer.
        NOTE: The above description has been modified from RFC 1759
        for clarification."
    ::= { prtInterpreter 1 }
prtInterpreterEntry OBJECT-TYPE
    SYNTAX PrtInterpreterEntry
    MAX-ACCESS not-accessible
    STATUS
             current
    DESCRIPTION
        "Entries may exist in the table for each device index with a
        device type of 'printer'. Each table entry provides a complete
        description of the interpreter, including version information,
        rendering resolutions, default character sets, output
        orientation, and communication capabilities.
       NOTE: The above description has been modified from RFC 1759
        for clarification."
    INDEX { hrDeviceIndex, prtInterpreterIndex }
    ::= { prtInterpreterTable 1 }
```

Bergman, Lewis and McDonald Expires 8 April 2003 [Page 130]

```
PrtInterpreterEntry ::= SEQUENCE {
    prtInterpreterIndex
                                       Integer32,
   prtInterpreterLangFamily
                                       PrtInterpreterLangFamilyTC,
    prtInterpreterLangLevel
                                       OCTET STRING,
    prtInterpreterLangVersion
                                       OCTET STRING,
                                      PrtLocalizedDescriptionStringTC,
    prtInterpreterDescription
   prtInterpreterVersion
                                       OCTET STRING,
    prtInterpreterDefaultOrientation PrtPrintOrientationTC,
   prtInterpreterFeedAddressability Integer32,
   prtInterpreterXFeedAddressability Integer32,
   prtInterpreterDefaultCharSetInIANACharset,prtInterpreterDefaultCharSetOutIANACharset,
    prtInterpreterTwoWay
                                       PrtInterpreterTwoWayTC
    }
prtInterpreterIndex OBJECT-TYPE
    -- NOTE: In RFC 1759, the range was not defined.
             Integer32 (1..65535)
    SYNTAX
    MAX-ACCESS not-accessible
             current
    STATUS
    DESCRIPTION
        "A unique value for each PDL or control language for which
        there exists an interpreter or emulator in the printer. The
        value is used to identify this interpreter. Although these
        values may change due to a major reconfiguration of the device
        (e.g. the addition of new interpreters to the printer), values
        SHOULD remain stable across successive printer power cycles.
        NOTE: The above description has been modified from RFC 1759
       for clarification."
    ::= { prtInterpreterEntry 1 }
prtInterpreterLangFamily OBJECT-TYPE
    -- NOTE: In RFC 1759, the enumeration values were implicitly
    -- defined by this object.
    SYNTAX PrtInterpreterLangFamilyTC
    MAX-ACCESS read-only
    STATUS current
    DESCRIPTION
        "The family name of a Page Description Language (PDL) or
        control language which this interpreter in the printer can
        interpret or emulate.
        NOTE: The above description has been modified from RFC 1759
        for clarification."
Bergman, Lewis and McDonald Expires 8 April 2003 [Page 131]
```

```
Printer MIB V2
                                               8 October 2002
INTERNET DRAFT
    ::= { prtInterpreterEntry 2 }
prtInterpreterLangLevel OBJECT-TYPE
             OCTET STRING (SIZE(0..31))
    SYNTAX
    MAX-ACCESS read-only
    STATUS current
   DESCRIPTION
       "The level of the language which this interpreter is
       interpreting or emulating. This might contain a value like
        '5e'for an interpreter which is emulating level 5e of the PCL
        language. It might contain '2' for an interpreter which is
       emulating level 2 of the PostScript language. Similarly it
       might contain '2' for an interpreter which is emulating level 2
       of the HPGL language."
    ::= { prtInterpreterEntry 3 }
prtInterpreterLangVersion OBJECT-TYPE
    SYNTAX OCTET STRING (SIZE(0..31))
    MAX-ACCESS read-only
             current
    STATUS
   DESCRIPTION
       "The date code or version of the language which this
       interpreter is interpreting or emulating."
    ::= { prtInterpreterEntry 4 }
prtInterpreterDescription OBJECT-TYPE
    -- In RFC 1759, the SYNTAX was OCTET STRING. This has been changed
    -- to a TC to better support localization of the object.
    SYNTAX
             PrtLocalizedDescriptionStringTC
   MAX-ACCESS read-only
    STATUS
              current
    DESCRIPTION
        "A string to identify this interpreter in the localization
       specified by prtGeneralCurrentLocalization as opposed to the
       language which is being interpreted. It is anticipated that
       this string will allow manufacturers to unambiguously identify
       their interpreters."
    ::= { prtInterpreterEntry 5 }
prtInterpreterVersion OBJECT-TYPE
    SYNTAX OCTET STRING (SIZE(0..31))
   MAX-ACCESS read-only
   STATUS current
   DESCRIPTION
        "The date code, version number, or other product specific
Bergman, Lewis and McDonald Expires 8 April 2003 [Page 132]
```

```
8 October 2002
```

```
information tied to this interpreter. This value is associated
       with the interpreter, rather than with the version of the
       language which is being interpreted or emulated."
    ::= { prtInterpreterEntry 6 }
prtInterpreterDefaultOrientation OBJECT-TYPE
    -- NOTE: In RFC 1759, the enumeration values were implicitly
    -- defined by this object.
    SYNTAX
             PrtPrintOrientationTC
   MAX-ACCESS read-write
    STATUS current
   DESCRIPTION
        "The current orientation default for this interpreter. This
       value may be overridden for a particular job (e.g., by a
       command in the input data stream)."
    ::= { prtInterpreterEntry 7 }
prtInterpreterFeedAddressability OBJECT-TYPE
    -- NOTE: In RFC 1759, the range was not defined.
             Integer32 (-2..2147483647)
    SYNTAX
   MAX-ACCESS read-only
    STATUS
             current
   DESCRIPTION
        "The maximum interpreter addressability in the feed
       direction in 10000 prtMarkerAddressabilityUnits (as specified
       by prtMarkerDefaultIndex) for this interpreter. The
       value (-1) means other and specifically indicates that the
       sub-unit places no restrictions on this parameter. The value
        (-2) means unknown.
       NOTE: The above description has been modified from RFC 1759
       for clarification."
    ::= { prtInterpreterEntry 8 }
prtInterpreterXFeedAddressability OBJECT-TYPE
    -- NOTE: In RFC 1759, the range was not defined.
            Integer32 (-2..2147483647)
    SYNTAX
   MAX-ACCESS read-only
    STATUS
             current
   DESCRIPTION
        "The maximum interpreter addressability in the cross feed
       direction in 10000 prtMarkerAddressabilityUnits (as specified
       by prtMarkerDefaultIndex) for this interpreter. The
       value (-1) means other and specifically indicates that the
        sub-unit places no restrictions on this parameter. The value
```

Bergman, Lewis and McDonald Expires 8 April 2003 [Page 133]

Printer MIB V2

```
(-2) means unknown.
       NOTE: The above description has been modified from RFC 1759
       for clarification."
    ::= { prtInterpreterEntry 9 }
prtInterpreterDefaultCharSetIn OBJECT-TYPE
    SYNTAX IANACharset
   MAX-ACCESS read-write
   STATUS current
    DESCRIPTION
        "The default coded character set for input octets encountered
       outside a context in which the Page Description Language
       established the interpretation of the octets. (Input octets are
       presented to the interpreter through a path defined in the
       channel group.)"
     ::= { prtInterpreterEntry 10 }
prtInterpreterDefaultCharSetOut OBJECT-TYPE
             IANACharset
    SYNTAX
   MAX-ACCESS read-write
    STATUS
             current
   DESCRIPTION
        "The default character set for data coming from this
        interpreter through the printer's output channel (i.e. the
        'backchannel')."
    ::= { prtInterpreterEntry 11 }
prtInterpreterTwoWay OBJECT-TYPE
    -- NOTE: In RFC 1759, the enumeration values were implicitly
    -- defined by this object.
    SYNTAX PrtInterpreterTwoWayTC
   MAX-ACCESS read-only
   STATUS
           current
   DESCRIPTION
        "Indicates whether or not this interpreter returns information
       back to the host."
    ::= { prtInterpreterEntry 12 }
-- The Console Group
_ _
-- Many printers have a console on the printer, the operator
-- console, that is used to display and modify the state of the
-- printer. The console can be as simple as a few indicators and
-- switches or as complicated as full screen displays and
Bergman, Lewis and McDonald Expires 8 April 2003 [Page 134]
```

Printer MIB V2 8 October 2002

```
-- keyboards. There can be at most one such console.
-- The Display Buffer Table
prtConsoleDisplayBuffer OBJECT IDENTIFIER ::= { printmib 16 }
prtConsoleDisplayBufferTable OBJECT-TYPE
    SYNTAX
            SEQUENCE OF PrtConsoleDisplayBufferEntry
   MAX-ACCESS not-accessible
   STATUS current
   DESCRIPTION
        "Physical display buffer for printer console display or
       operator panel
       NOTE: The above description has been modified from RFC 1759
       for clarification."
    ::= { prtConsoleDisplayBuffer 5 }
prtConsoleDisplayBufferEntry OBJECT-TYPE
             PrtConsoleDisplayBufferEntry
    SYNTAX
   MAX-ACCESS not-accessible
    STATUS
             current
   DESCRIPTION
        "This table contains one entry for each physical line on
        the display. Lines cannot be added or deleted. Entries may
        exist in the table for each device index with a device type of
        'printer'.
       NOTE: The above description has been modified from RFC 1759
       for clarification."
    INDEX { hrDeviceIndex, prtConsoleDisplayBufferIndex }
    ::= { prtConsoleDisplayBufferTable 1 }
PrtConsoleDisplayBufferEntry ::= SEQUENCE {
   prtConsoleDisplayBufferIndex Integer32,
   prtConsoleDisplayBufferText PrtConsoleDescriptionStringTC
prtConsoleDisplayBufferIndex OBJECT-TYPE
    SYNTAX Integer32 (1..65535)
   MAX-ACCESS not-accessible
   STATUS current
    DESCRIPTION
        "A unique value for each console line in the printer. The value
        is used to identify this console line. Although these values
Bergman, Lewis and McDonald Expires 8 April 2003 [Page 135]
```

may change due to a major reconfiguration of the device (e.g. the addition of new console lines to the printer). Values SHOULD remain stable across successive printer power cycles. NOTE: The above description has been modified from RFC 1759 for clarification." ::= { prtConsoleDisplayBufferEntry 1 } prtConsoleDisplayBufferText OBJECT-TYPE -- In RFC 1759, the SYNTAX was OCTET STRING. This has been changed -- to a TC to better support localization of the object. SYNTAX PrtConsoleDescriptionStringTC MAX-ACCESS read-write STATUS current DESCRIPTION "The content of a line in the logical display buffer of the operator's console of the printer. When a write operation occurs, normally a critical message, to one of the LineText strings, the agent should make that line displayable if a physical display is present. Writing a zero length string clears the line. It is an implementationspecific matter as to whether the agent allows a line to be overwritten before it has been cleared. Printer generated strings shall be in the localization specified by prtConsoleLocalization.Management Application generated strings should be localized by the Management Application." ::= { prtConsoleDisplayBufferEntry 2 } -- The Console Light Table prtConsoleLights OBJECT IDENTIFIER ::= { printmib 17 } prtConsoleLightTable OBJECT-TYPE SYNTAX SEQUENCE OF PrtConsoleLightEntry MAX-ACCESS not-accessible STATUS current DESCRIPTION "The console light table provides a description and state information for each light present on the printer console. NOTE: The above description has been modified from RFC 1759 for clarification." ::= { prtConsoleLights 6 } prtConsoleLightEntry OBJECT-TYPE Bergman, Lewis and McDonald Expires 8 April 2003 [Page 136]

8 October 2002

```
SYNTAX PrtConsoleLightEntry
   MAX-ACCESS not-accessible
   STATUS current
   DESCRIPTION
       "Entries may exist in the table for each device index with a
       device type of 'printer'.
       NOTE: The above description has been modified from RFC 1759
       for clarification."
    INDEX { hrDeviceIndex, prtConsoleLightIndex }
    ::= { prtConsoleLightTable 1 }
PrtConsoleLightEntry ::= SEQUENCE {
   prtConsoleLightIndex
                                  Integer32,
   prtConsoleOnTime
                                  Integer32,
   prtConsoleOffTime
                                  Integer32,
   prtConsoleColor
                                 PrtConsoleColorTC,
   prtConsoleDescription
                                 PrtConsoleDescriptionStringTC
    ł
prtConsoleLightIndex OBJECT-TYPE
   SYNTAX Integer32 (1..65535) -- Lower limit invalid in RFC 1759
   MAX-ACCESS not-accessible
   STATUS current
   DESCRIPTION
       "A unique value used by the printer to identify this light.
       Although these values may change due to a major
       reconfiguration of the device (e.g. the addition of new lights
       to the printer). Values SHOULD remain stable across successive
       printer power cycles.
       NOTE: The above description has been modified from RFC 1759
       for clarification."
    ::= { prtConsoleLightEntry 1 }
prtConsoleOnTime OBJECT-TYPE
    -- NOTE: In RFC 1759, the range was not defined.
   SYNTAX Integer32 (0..2147483647)
   MAX-ACCESS read-write
   STATUS current
   DESCRIPTION
       "This object, in conjunction with prtConsoleOffTime, defines
       the current status of the light. If both prtConsoleOnTime and
       prtConsoleOffTime are non-zero, the lamp is blinking and the
       values presented define the on time and off time, respectively,
Bergman, Lewis and McDonald Expires 8 April 2003 [Page 137]
```

in milliseconds. If prtConsoleOnTime is zero and prtConsoleOffTime is non-zero, the lamp is off. If prtConsoleOffTime is zero and prtConsoleOnTime is non-zero, the lamp is on. If both values are zero the lamp is off. NOTE: The above description has been modified from RFC 1759 for clarification." ::= { prtConsoleLightEntry 2 } prtConsoleOffTime OBJECT-TYPE -- NOTE: In RFC 1759, the range was not defined. SYNTAX Integer32 (0..2147483647) MAX-ACCESS read-write STATUS current DESCRIPTION "This object, in conjunction with prtConsoleOnTime, defines the current status of the light. If both prtConsoleOnTime and prtConsoleOffTime are non-zero, the lamp is blinking and the values presented define the on time and off time, respectively, in milliseconds. If prtConsoleOnTime is zero and prtConsoleOffTime is non-zero, the lamp is off. If prtConsoleOffTime is zero and prtConsoleOnTime is non-zero, the lamp is on. If both values are zero the lamp is off. NOTE: The above description has been modified from RFC 1759 for clarification." ::= { prtConsoleLightEntry 3 } prtConsoleColor OBJECT-TYPE -- NOTE: In RFC 1759, the enumeration values were implicitly -- defined by this object. SYNTAX PrtConsoleColorTC MAX-ACCESS read-only STATUS current DESCRIPTION "The color of this light." ::= { prtConsoleLightEntry 4 } prtConsoleDescription OBJECT-TYPE -- In RFC 1759, the SYNTAX was OCTET STRING. This has been changed -- to a TC to better support localization of the object. SYNTAX PrtConsoleDescriptionStringTC MAX-ACCESS read-only STATUS current DESCRIPTION Bergman, Lewis and McDonald Expires 8 April 2003 [Page 138]

```
"The vendor description or label of this light in the
        localization specified by prtConsoleLocalization."
    ::= { prtConsoleLightEntry 5 }
-- The Alerts Group
-- The table contains information on the severity, component,
-- detail location within the component, alert code and
-- description of each critical alert that is currently active
-- within the printer. See 2.2.13 for a more complete
-- description of the alerts table and its management.
-- Each parameter in the Trap PDU is a full OID which itself is
-- indexed by the host resources MIB "hrDeviceIndex" object. In
-- order for a management station to obtain the correct
-- "hrDeviceIndex" associated with a particular Trap PDU, the
-- "hrDeviceIndex" value can be extracted from the returned OID
-- value in the Trap PDU when the PDU is received by the
-- Management station.
prtAlert OBJECT IDENTIFIER ::= { printmib 18 }
prtAlertTable OBJECT-TYPE
    SYNTAX SEQUENCE OF PrtAlertEntry
    MAX-ACCESS not-accessible
    STATUS current
    DESCRIPTION
        "The prtAlertTable lists all the critical and non-critical
        alerts currently active in the printer. A critical alert is
        one that stops the printer from printing immediately and
        printing can not continue until the critical alert condition
        is eliminated. Non-critical alerts are those items that do
        not stop printing but may at some future time.
       NOTE: The above description has been modified from RFC 1759
       for clarification."
    ::= { prtAlert 1 }
prtAlertEntry OBJECT-TYPE
    SYNTAX PrtAlertEntry
    MAX-ACCESS not-accessible
    STATUS current
    DESCRIPTION
        "Entries may exist in the table for each device
        index with a device type of 'printer'.
```

Bergman, Lewis and McDonald Expires 8 April 2003 [Page 139]

Printer MIB V2 8 October 2002

```
NOTE: The above description has been modified from RFC 1759
        for clarification."
    INDEX { hrDeviceIndex, prtAlertIndex }
    ::= { prtAlertTable 1 }
PrtAlertEntry ::= SEQUENCE {
   prtAlertIndex
                               Integer32,
   prtAlertSeverityLevelPrtAlertSeverityLevelTC,prtAlertTrainingLevelPrtAlertTrainingLevelTC,prtAlertCroupPrtAlertTrainingLevelTC,
                               PrtAlertGroupTC,
    prtAlertGroup
   prtAlertGroupIndex
                               Integer32,
   prtAlertLocation
                               Integer32,
                               PrtAlertCodeTC,
   prtAlertCode
   prtAlertDescription PrtLocalizedDescriptionStringTC,
    prtAlertTime
                               TimeTicks
    }
prtAlertIndex OBJECT-TYPE
    -- NOTE: In RFC 1759, the range was not defined.
    SYNTAX Integer32 (1..2147483647)
    MAX-ACCESS not-accessible
    STATUS
             current
    DESCRIPTION
        "The index value used to determine which alerts have been added
        or removed from the alert table. This is an incrementing
        integer initialized to 1 when the printer is reset. (i.e. The
        first event placed in the alert table after a reset of the
        printer shall have an index value of 1.) When the printer adds
        an alert to the table, that alert is assigned the next higher
        integer value from the last item entered into the table. If
        the index value reaches its maximum value, the next index value
        used must be 1.
        NOTE: The management application will read the alert table when
        a trap or event notification occurs or at a periodic rate and
        then parse the table to determine if any new entries were added
        by comparing the last known index value with the current
        highest index value. The management application will then
        update its copy of the alert table. When the printer discovers
        that an alert is no longer active, the printer shall remove the
        row for that alert from the table and shall reduce the number
        of rows in the table. The printer may add or delete any number
        of rows from the table at any time. The management station can
        detect when binary change alerts have been deleted by
```

Bergman, Lewis and McDonald Expires 8 April 2003 [Page 140]

```
requesting an attribute of each alert, and noting alerts as
       deleted when that retrieval is not possible. The objects
        'prtAlertCriticalEvents' and 'prtAlertAllEvents' in the
        'prtGeneralTable' reduce the need for management applications
       to scan the 'prtAlertTable'.
       NOTE: The above description has been modified from RFC 1759
       for clarification."
    ::= { prtAlertEntry 1 }
prtAlertSeverityLevel OBJECT-TYPE
    -- NOTE: In RFC 1759, the enumeration values were implicitly
    -- defined by this object.
   SYNTAX PrtAlertSeverityLevelTC
   MAX-ACCESS read-only
   STATUS
           current
   DESCRIPTION
        "The level of severity of this alert table entry. The printer
       determines the severity level assigned to each entry into the
       table."
    ::= { prtAlertEntry 2 }
prtAlertTrainingLevel OBJECT-TYPE
    -- NOTE: In RFC 1759, the enumeration values were implicitly
    -- defined by this object.
   SYNTAX PrtAlertTrainingLevelTC
   MAX-ACCESS read-only
   STATUS current
   DESCRIPTION
        "See textual convention PrtAlertTrainingLevelTC.
       NOTE: The above description has been modified from RFC 1759
       for clarification."
    ::= { prtAlertEntry 3 }
prtAlertGroup OBJECT-TYPE
    -- NOTE: In RFC 1759, the enumeration values were implicitly
    -- defined by this object.
   SYNTAX
             PrtAlertGroupTC
   MAX-ACCESS read-only
   STATUS
           current
   DESCRIPTION
        "The type of sub-unit within the printer model that this alert
       is related. Input, output, and markers are examples of printer
       model groups, i.e., examples of types of sub-units. Wherever
```

Bergman, Lewis and McDonald Expires 8 April 2003 [Page 141]

```
possible, these enumerations match the sub-identifier that
       identifies the relevant table in the printmib."
    ::= { prtAlertEntry 4 }
prtAlertGroupIndex OBJECT-TYPE
    -- NOTE: In RFC 1759, the range was not defined.
   SYNTAX Integer32 (-1..2147483647)
   MAX-ACCESS read-only
   STATUS
             current
   DESCRIPTION
        "The low-order index of the row within the table identified
       by prtAlertGroup that represents the sub-unit of the printer
       that caused this alert, or -1 if not applicable. The
       combination of the prtAlertGroup and the prtAlertGroupIndex
       defines exactly which printer sub-unit caused the alert; for
       example, Input #3, Output#2, and Marker #1. Every object in
       this MIB is indexed with hrDeviceIndex and optionally, another
       index variable. If this other index variable is present in the
       table that generated the alert, it will be used as the value
       for this object. Otherwise, this value shall be -1.
       NOTE: The above description has been modified from RFC 1759
       for clarification."
    ::= { prtAlertEntry 5 }
prtAlertLocation OBJECT-TYPE
    -- NOTE: In RFC 1759, the range was not defined.
   SYNTAX
             Integer32 (-2..2147483647)
   MAX-ACCESS read-only
   STATUS
             current
   DESCRIPTION
        "The sub-unit location that is defined by the printer
       manufacturer to further refine the location of this alert
       within the designated sub-unit. The location is used in
       conjunction with the Group and GroupIndex values; for example,
       there is an alert in Input #2 at location number 7. The value
       (-2) indicates unknown.
       NOTE: The above description has been modified from RFC 1759
       for clarification."
    ::= { prtAlertEntry 6 }
prtAlertCode OBJECT-TYPE
    -- NOTE: In RFC 1759, the enumeration values were implicitly
    -- defined by this object.
Bergman, Lewis and McDonald Expires 8 April 2003 [Page 142]
```

SYNTAX PrtAlertCodeTC

INTERNET DRAFT Printer MIB V2

```
MAX-ACCESS read-only
   STATUS current
   DESCRIPTION
        "See associated textual convention PrtAlertCodeTC.
       NOTE: The above description has been modified from RFC 1759
       for clarification."
    ::= { prtAlertEntry 7 }
prtAlertDescription OBJECT-TYPE
    -- In RFC 1759, the SYNTAX was OCTET STRING. This has been changed
    -- to a TC to better support localization of the object.
    SYNTAX PrtLocalizedDescriptionStringTC
   MAX-ACCESS read-only
   STATUS
             current
   DESCRIPTION
        "A description of this alert entry in the localization
       specified by prtGeneralCurrentLocalization. The description is
       provided by the printer to further elaborate on the enumerated
       alert or provide information in the case where the code is
       classified as 'other' or 'unknown'. The printer is required to
       return a description string but the string may be a null
       string."
    ::= { prtAlertEntry 8 }
prtAlertTime OBJECT-TYPE
    SYNTAX TimeTicks
   MAX-ACCESS read-only
   STATUS current
   DESCRIPTION
        "The value of sysUpTime at the time that this alert was
       generated."
    ::= { prtAlertEntry 9 }
printerV1Alert OBJECT-IDENTITY
    STATUS current
   DESCRIPTION
        "The value of the enterprise-specific OID in an SNMPv1 trap
        sent signaling a critical event in the prtAlertTable."
    ::= { prtAlert 2 }
printerV2AlertPrefix OBJECT IDENTIFIER ::= { printerV1Alert 0 }
printerV2Alert NOTIFICATION-TYPE
Bergman, Lewis and McDonald Expires 8 April 2003 [Page 143]
```

Printer MIB V2

```
OBJECTS { prtAlertIndex, prtAlertSeverityLevel, prtAlertGroup,
        prtAlertGroupIndex, prtAlertLocation, prtAlertCode }
    STATUS current
    DESCRIPTION
        "This trap is sent whenever a critical event is added to the
        prtAlertTable.
        NOTE: The prtAlertIndex object was redundantly included in the
        bindings of the 'printerV2Alert' notification in RFC 1759, even
        though the value exists in the instance qualifier of all the
        other bindings. This object has been retained to provide
        compatiblity with existing RFC 1759 implementaions."
    ::= { printerV2AlertPrefix 1 }
-- Note that the SNMPv2 to SNMPv1 translation rules dictate that
-- the preceding structure will result in SNMPv1 traps of the
-- following form:
_ _
-- printerAlert TRAP-TYPE
      ENTERPRISE printerV1Alert
___
_ _
       VARIABLES { prtAlertIndex, prtAlertSeverityLevel,
_ _
                  prtAlertGroup, prtAlertGroupIndex,
_ _
                   prtAlertLocation, prtAlertCode }
--
      DESCRIPTION
_ _
          "This trap is sent whenever a critical event is added
          to the prtAlertTable."
_ _
       ::= 1
-- Conformance Information
prtMIBConformance OBJECT IDENTIFIER ::= { printmib 2 }
-- compliance statements
prtMIBCompliance MODULE-COMPLIANCE
    STATUS current
    DESCRIPTION
        "The compliance statement for agents that implement the
        printer MIB."
    MODULE -- this module
    MANDATORY-GROUPS { prtGeneralGroup, prtInputGroup,
                       prtOutputGroup,
                       prtMarkerGroup, prtMediaPathGroup,
                       prtChannelGroup, prtInterpreterGroup,
                       prtConsoleGroup, prtAlertTableGroup }
Bergman, Lewis and McDonald Expires 8 April 2003 [Page 144]
```

```
INTERNET DRAFT Printer MIB V2
                                           8 October 2002
   OBJECT prtGeneralReset
   SYNTAX
            INTEGER {
                notResetting(3),
                 resetToNVRAM(5)
                 }
   DESCRIPTION
       "It is conformant to implement just these two states in this
       object. Any additional states are optional."
   OBJECT prtGeneralCurrentLocalization
   MIN-ACCESS read-only
   DESCRIPTION
       "It is conformant to implement this object as read-only"
   OBJECT
            prtGeneralCurrentOperator
   MIN-ACCESS read-only
   DESCRIPTION
       "It is conformant to implement this object as read-only"
   OBJECT prtGeneralServicePerson
   MIN-ACCESS read-only
   DESCRIPTION
       "It is conformant to implement this object as read-only"
   OBJECT prtGeneralPrinterName
   MIN-ACCESS read-only
   DESCRIPTION
       "It is conformant to implement this object as read-only"
            prtGeneralSerialNumber
   OBJECT
   MIN-ACCESS read-only
   DESCRIPTION
       "It is conformant to implement this object as read-only"
   OBJECT
            prtInputDefaultIndex
   MIN-ACCESS read-only
   DESCRIPTION
       "It is conformant to implement this object as read-only"
   OBJECT prtInputMediaDimFeedDirDeclared
   MIN-ACCESS read-only
   DESCRIPTION
       "It is conformant to implement this object as read-only"
   OBJECT prtInputMaxCapacity
```

Bergman, Lewis and McDonald Expires 8 April 2003 [Page 145]

INTERNET DRAFT

MIN-ACCESS read-only DESCRIPTION "It is conformant to implement this object as read-only" OBJECT prtInputCurrentLevel MIN-ACCESS read-only DESCRIPTION "It is conformant to implement this object as read-only" OBJECT prtInputMediaName MIN-ACCESS read-only DESCRIPTION "It is conformant to implement this object as read-only" OBJECT prtInputName MIN-ACCESS read-only DESCRIPTION "It is conformant to implement this object as read-only" OBJECT prtInputSecurity MIN-ACCESS read-only DESCRIPTION "It is conformant to implement this object as read-only" OBJECT prtInputMediaWeight MIN-ACCESS read-only DESCRIPTION "It is conformant to implement this object as read-only" OBJECT prtInputMediaType MIN-ACCESS read-only DESCRIPTION "It is conformant to implement this object as read-only" OBJECT prtInputMediaColor MIN-ACCESS read-only DESCRIPTION "It is conformant to implement this object as read-only" OBJECT prtInputMediaFormParts MIN-ACCESS read-only DESCRIPTION "It is conformant to implement this object as read-only" OBJECT prtOutputDefaultIndex

Bergman, Lewis and McDonald Expires 8 April 2003 [Page 146]

Printer MIB V2

INTERNET DRAFT

MIN-ACCESS read-only DESCRIPTION "It is conformant to implement this object as read-only" OBJECT prtOutputMaxCapacity MIN-ACCESS read-only DESCRIPTION "It is conformant to implement this object as read-only" OBJECT prtOutputRemainingCapacity MIN-ACCESS read-only DESCRIPTION "It is conformant to implement this object as read-only" OBJECT prtOutputName MIN-ACCESS read-only DESCRIPTION "It is conformant to implement this object as read-only" OBJECT prtOutputSecurity MIN-ACCESS read-only DESCRIPTION "It is conformant to implement this object as read-only" OBJECT prtOutputMaxDimFeedDir MIN-ACCESS read-only DESCRIPTION "It is conformant to implement this object as read-only" prtOutputMaxDimXFeedDir OBJECT MIN-ACCESS read-only DESCRIPTION "It is conformant to implement this object as read-only" OBJECT prtOutputMinDimFeedDir MIN-ACCESS read-only DESCRIPTION "It is conformant to implement this object as read-only" OBJECT prtOutputMinDimXFeedDir MIN-ACCESS read-only DESCRIPTION "It is conformant to implement this object as read-only" OBJECT prtOutputStackingOrder

Bergman, Lewis and McDonald Expires 8 April 2003 [Page 147]

INTERNET DRAFT Printer MIB V2 8 October 2002

MIN-ACCESS read-only DESCRIPTION "It is conformant to implement this object as read-only" OBJECT prtOutputPageDeliveryOrientation MIN-ACCESS read-only DESCRIPTION "It is conformant to implement this object as read-only" OBJECT prtOutputBursting MIN-ACCESS read-only DESCRIPTION "It is conformant to implement this object as read-only" OBJECT prtOutputDecollating MIN-ACCESS read-only DESCRIPTION "It is conformant to implement this object as read-only" OBJECT prtOutputPageCollated MIN-ACCESS read-only DESCRIPTION "It is conformant to implement this object as read-only" OBJECT prtOutputOffsetStacking MIN-ACCESS read-only DESCRIPTION "It is conformant to implement this object as read-only" prtMarkerDefaultIndex OBJECT MIN-ACCESS read-only DESCRIPTION "It is conformant to implement this object as read-only" OBJECT prtMarkerSuppliesMaxCapacity MIN-ACCESS read-only DESCRIPTION "It is conformant to implement this object as read-only" OBJECT prtMarkerSuppliesLevel MIN-ACCESS read-only DESCRIPTION "It is conformant to implement this object as read-only" OBJECT prtMediaPathDefaultIndex

Bergman, Lewis and McDonald Expires 8 April 2003 [Page 148]

```
INTERNET DRAFT Printer MIB V2 8 October 2002
```

MIN-ACCESS read-only DESCRIPTION "It is conformant to implement this object as read-only" OBJECT prtChannelCurrentJobCntlLangIndex MIN-ACCESS read-only DESCRIPTION "It is conformant to implement this object as read-only" OBJECT prtChannelDefaultPageDescLangIndex MIN-ACCESS read-only DESCRIPTION "It is conformant to implement this object as read-only" OBJECT prtChannelState MIN-ACCESS read-only DESCRIPTION "It is conformant to implement this object as read-only" OBJECT prtChannelIfIndex MIN-ACCESS read-only DESCRIPTION "It is conformant to implement this object as read-only" OBJECT prtInterpreterDefaultOrientation MIN-ACCESS read-only DESCRIPTION "It is conformant to implement this object as read-only" prtInterpreterDefaultCharSetIn OBJECT MIN-ACCESS read-only DESCRIPTION "It is conformant to implement this object as read-only" OBJECT prtInterpreterDefaultCharSetOut MIN-ACCESS read-only DESCRIPTION "It is conformant to implement this object as read-only" OBJECT prtConsoleLocalization MIN-ACCESS read-only DESCRIPTION "It is conformant to implement this object as read-only" OBJECT prtConsoleDisable

Bergman, Lewis and McDonald Expires 8 April 2003 [Page 149]

INTERNET DRAFT Printer MIB V2 8 October 2002

MIN-ACCESS read-only DESCRIPTION "It is conformant to implement this object as read-only" OBJECT prtConsoleDisplayBufferText MIN-ACCESS read-only DESCRIPTION "It is conformant to implement this object as read-only" OBJECT prtConsoleOnTime MIN-ACCESS read-only DESCRIPTION "It is conformant to implement this object as read-only" OBJECT prtConsoleOffTime MIN-ACCESS read-only DESCRIPTION "It is conformant to implement this object as read-only" GROUP prtResponsiblePartyGroup DESCRIPTION "This group is unconditionally optional." GROUP prtExtendedInputGroup DESCRIPTION "This group is unconditionally optional." prtInputMediaGroup GROUP DESCRIPTION "This group is unconditionally optional." GROUP prtExtendedOutputGroup DESCRIPTION "This group is unconditionally optional." GROUP prtOutputDimensionsGroup DESCRIPTION "This group is unconditionally optional." GROUP prtOutputFeaturesGroup DESCRIPTION "This group is unconditionally optional." GROUP prtMarkerSuppliesGroup DESCRIPTION

Bergman, Lewis and McDonald Expires 8 April 2003 [Page 150]

```
"This group is unconditionally optional."
   GROUP
           prtMarkerColorantGroup
   DESCRIPTION
        "This group is unconditionally optional."
   GROUP
           prtAlertTimeGroup
   DESCRIPTION
       "This group is unconditionally optional."
    -- the prtResponsiblePartyGroup, prtExtendedInputGroup,
    -- prtInputMediaGroup, prtExtendedOutputGroup,
   -- prtOutputDimensionsGroup, prtOutputFeaturesGroup,
   -- prtMarkerSuppliesGroup, prtMarkerColorantGroup, and the
    -- prtAlertTimeGroup are completely optional. However, it is
   -- strongly RECOMMENDED that the prtAlertTimeGroup be implemented.
    -- New to version 2 of this printer MIB:
   OBJECT prtAuxiliarySheetStartupPage
   MIN-ACCESS read-only
   DESCRIPTION
       "It is conformant to implement this object as read-only"
   OBJECT
             prtAuxiliarySheetBannerPage
   MIN-ACCESS read-only
   DESCRIPTION
        "It is conformant to implement this object as read-only"
   OBJECT prtInputMediaLoadTimeout
   MIN-ACCESS read-only
   DESCRIPTION
        "It is conformant to implement this object as read-only"
   OBJECT
           prtInputNextIndex
   MIN-ACCESS read-only
   DESCRIPTION
        "It is conformant to implement this object as read-only"
   GROUP
            prtAuxiliarySheetGroup
   DESCRIPTION
        "This group is unconditionally optional."
           prtInputSwitchingGroup
   GROUP
   DESCRIPTION
        "This group is unconditionally optional."
Bergman, Lewis and McDonald Expires 8 April 2003 [Page 151]
```

Printer MIB V2

```
GROUP
          prtGeneralV2Group
    DESCRIPTION
        "This group is unconditionally optional."
    GROUP
           prtAlertTableV2Group
    DESCRIPTION
        "This group is unconditionally optional."
    GROUP
            prtChannelV2Group
    DESCRIPTION
        "This group is unconditionally optional."
    GROUP
            prtAlertTrapGroup
    DESCRIPTION
        "This group is unconditionally optional."
    ::= { prtMIBConformance 1 }
               OBJECT IDENTIFIER ::= { prtMIBConformance 2 }
prtMIBGroups
prtGeneralGroup OBJECT-GROUP
    OBJECTS { prtGeneralConfigChanges,
             prtGeneralCurrentLocalization,
             prtGeneralReset, prtCoverDescription,
             prtCoverStatus,
              prtLocalizationLanguage, prtLocalizationCountry,
              prtLocalizationCharacterSet, prtStorageRefIndex,
             prtDeviceRefIndex }
    STATUS current
    DESCRIPTION
        "The general printer group."
    ::= { prtMIBGroups 1 }
prtResponsiblePartyGroup OBJECT-GROUP
    OBJECTS { prtGeneralCurrentOperator, prtGeneralServicePerson }
    STATUS current
    DESCRIPTION
        "The responsible party group contains contact information for
        humans responsible for the printer."
    ::= { prtMIBGroups 2 }
prtInputGroup OBJECT-GROUP
    OBJECTS { prtInputDefaultIndex, prtInputType, prtInputDimUnit,
             prtInputMediaDimFeedDirDeclared,
              prtInputMediaDimXFeedDirDeclared,
Bergman, Lewis and McDonald Expires 8 April 2003 [Page 152]
```

```
8 October 2002
              prtInputMediaDimFeedDirChosen,
              prtInputMediaDimXFeedDirChosen, prtInputCapacityUnit,
              prtInputMaxCapacity, prtInputCurrentLevel, prtInputStatus,
              prtInputMediaName }
    STATUS current
    DESCRIPTION
       "The input group."
    ::= { prtMIBGroups 3 }
prtExtendedInputGroup OBJECT-GROUP
    OBJECTS { prtInputName, prtInputVendorName, prtInputModel,
              prtInputVersion, prtInputSerialNumber,
              prtInputDescription, prtInputSecurity }
    STATUS current
    DESCRIPTION
        "The extended input group."
    ::= { prtMIBGroups 4 }
prtInputMediaGroup OBJECT-GROUP
    OBJECTS { prtInputMediaWeight, prtInputMediaType,
              prtInputMediaColor, prtInputMediaFormParts }
    STATUS current
    DESCRIPTION
        "The input media group."
    ::= { prtMIBGroups 5 }
prtOutputGroup OBJECT-GROUP
    OBJECTS { prtOutputDefaultIndex, prtOutputType,
              prtOutputCapacityUnit, prtOutputMaxCapacity,
             prtOutputRemainingCapacity, prtOutputStatus }
    STATUS current
    DESCRIPTION
        "The output group."
    ::= { prtMIBGroups 6 }
prtExtendedOutputGroup OBJECT-GROUP
    OBJECTS { prtOutputName, prtOutputVendorName, prtOutputModel,
              prtOutputVersion, prtOutputSerialNumber,
              prtOutputDescription, prtOutputSecurity }
    STATUS current
    DESCRIPTION
        "The extended output group."
    ::= { prtMIBGroups 7 }
prtOutputDimensionsGroup OBJECT-GROUP
Bergman, Lewis and McDonald Expires 8 April 2003 [Page 153]
```

Printer MIB V2

INTERNET DRAFT

```
INTERNET DRAFT
                          Printer MIB V2
                                                8 October 2002
    OBJECTS { prtOutputDimUnit, prtOutputMaxDimFeedDir,
              prtOutputMaxDimXFeedDir, prtOutputMinDimFeedDir,
              prtOutputMinDimXFeedDir }
    STATUS current
    DESCRIPTION
        "The output dimensions group"
    ::= { prtMIBGroups 8 }
prtOutputFeaturesGroup OBJECT-GROUP
    OBJECTS { prtOutputStackingOrder,
              prtOutputPageDeliveryOrientation, prtOutputBursting,
              prtOutputDecollating, prtOutputPageCollated,
              prtOutputOffsetStacking }
    STATUS current
    DESCRIPTION
        "The output features group."
    ::= { prtMIBGroups 9 }
prtMarkerGroup OBJECT-GROUP
    OBJECTS { prtMarkerDefaultIndex, prtMarkerMarkTech,
              prtMarkerCounterUnit, prtMarkerLifeCount,
              prtMarkerPowerOnCount, prtMarkerProcessColorants,
              prtMarkerSpotColorants, prtMarkerAddressabilityUnit,
              prtMarkerAddressabilityFeedDir,
              prtMarkerAddressabilityXFeedDir, prtMarkerNorthMargin,
              prtMarkerSouthMargin, prtMarkerWestMargin,
              prtMarkerEastMargin, prtMarkerStatus }
    STATUS current
    DESCRIPTION
        "The marker group."
    ::= { prtMIBGroups 10 }
prtMarkerSuppliesGroup OBJECT-GROUP
    OBJECTS { prtMarkerSuppliesMarkerIndex,
              prtMarkerSuppliesColorantIndex, prtMarkerSuppliesClass,
              prtMarkerSuppliesType, prtMarkerSuppliesDescription,
              prtMarkerSuppliesSupplyUnit,
              prtMarkerSuppliesMaxCapacity, prtMarkerSuppliesLevel }
    STATUS current
    DESCRIPTION
        "The marker supplies group."
    ::= { prtMIBGroups 11 }
prtMarkerColorantGroup OBJECT-GROUP
    OBJECTS { prtMarkerColorantMarkerIndex, prtMarkerColorantRole,
Bergman, Lewis and McDonald Expires 8 April 2003
                                                          [Page 154]
```

INTERNET DRAFT

Printer MIB V2

```
prtMarkerColorantValue, prtMarkerColorantTonality }
    STATUS current
    DESCRIPTION
        "The marker colorant group."
    ::= { prtMIBGroups 12 }
prtMediaPathGroup OBJECT-GROUP
    OBJECTS { prtMediaPathDefaultIndex, prtMediaPathMaxSpeedPrintUnit,
              prtMediaPathMediaSizeUnit, prtMediaPathMaxSpeed,
              prtMediaPathMaxMediaFeedDir,
              prtMediaPathMaxMediaXFeedDir,
              prtMediaPathMinMediaFeedDir,
              prtMediaPathMinMediaXFeedDir, prtMediaPathType,
              prtMediaPathDescription, prtMediaPathStatus}
    STATUS current
    DESCRIPTION
        "The media path group."
    ::= { prtMIBGroups 13 }
prtChannelGroup OBJECT-GROUP
    OBJECTS { prtChannelType, prtChannelProtocolVersion,
              prtChannelCurrentJobCntlLangIndex,
              prtChannelDefaultPageDescLangIndex, prtChannelState,
              prtChannelIfIndex, prtChannelStatus
              }
    STATUS current
    DESCRIPTION
        "The channel group."
    ::= { prtMIBGroups 14 }
prtInterpreterGroup OBJECT-GROUP
    OBJECTS { prtInterpreterLangFamily, prtInterpreterLangLevel,
              prtInterpreterLangVersion, prtInterpreterDescription,
              prtInterpreterVersion, prtInterpreterDefaultOrientation,
              prtInterpreterFeedAddressability,
              prtInterpreterXFeedAddressability,
              prtInterpreterDefaultCharSetIn,
              prtInterpreterDefaultCharSetOut, prtInterpreterTwoWay }
    STATUS current
    DESCRIPTION
        "The interpreter group."
    ::= { prtMIBGroups 15 }
prtConsoleGroup OBJECT-GROUP
    OBJECTS { prtConsoleLocalization, prtConsoleNumberOfDisplayLines,
Bergman, Lewis and McDonald Expires 8 April 2003
                                                          [Page 155]
```

```
INTERNET DRAFT
                                             8 October 2002
                          Printer MIB V2
              prtConsoleNumberOfDisplayChars, prtConsoleDisable,
              prtConsoleDisplayBufferText, prtConsoleOnTime,
              prtConsoleOffTime, prtConsoleColor,
             prtConsoleDescription }
    STATUS current
    DESCRIPTION
       "The console group."
    ::= { prtMIBGroups 16 }
prtAlertTableGroup OBJECT-GROUP
    OBJECTS { prtAlertSeverityLevel, prtAlertTrainingLevel,
              prtAlertGroup, prtAlertGroupIndex, prtAlertLocation,
              prtAlertCode, prtAlertDescription }
    STATUS current
    DESCRIPTION
        "The alert table group."
    ::= { prtMIBGroups 17 }
prtAlertTimeGroup OBJECT-GROUP
    OBJECTS { prtAlertTime }
    STATUS current
    DESCRIPTION
        "The alert time group. Implementation of prtAlertTime is
        strongly RECOMMENDED."
    ::= { prtMIBGroups 18 }
prtAuxiliarySheetGroup OBJECT-GROUP
    OBJECTS { prtAuxiliarySheetStartupPage,
             prtAuxiliarySheetBannerPage }
    STATUS current
    DESCRIPTION
        "The auxiliary sheet group."
    ::= { prtMIBGroups 19 }
prtInputSwitchingGroup OBJECT-GROUP
    OBJECTS { prtInputMediaLoadTimeout, prtInputNextIndex }
    STATUS current
    DESCRIPTION
        "The input switching group."
    ::= { prtMIBGroups 20 }
prtGeneralV2Group OBJECT-GROUP
    OBJECTS { prtGeneralPrinterName, prtGeneralSerialNumber }
    STATUS current
    DESCRIPTION
```

Bergman, Lewis and McDonald Expires 8 April 2003 [Page 156]

```
Printer MIB V2 8 October 2002
```

```
"The general printer group with new v2 objects."
    ::= { prtMIBGroups 21 }
prtAlertTableV2Group OBJECT-GROUP
    OBJECTS { prtAlertCriticalEvents, prtAlertAllEvents }
    STATUS current
   DESCRIPTION
        "The alert table group with new v2 objects."
    ::= { prtMIBGroups 22 }
prtChannelV2Group OBJECT-GROUP
    OBJECTS { prtChannelInformation }
    STATUS current
   DESCRIPTION
        "The channel group with a new v2 object."
    ::= { prtMIBGroups 23 }
prtAlertTrapGroup NOTIFICATION-GROUP
   NOTIFICATIONS { printerV2Alert }
    STATUS current
   DESCRIPTION
       "The alert trap group."
    ::= { prtMIBGroups 24 }
```

END

7. IANA Considerations

INTERNET DRAFT

The initial version the IANA Printer MIB defined in section 5 of this document is to be archived by IANA and subsequently maintained according to the Process specified in section 2.4.1 of this document.

8. Internationalization Considerations

See section 2.2.1.1, 'International Considerations'.

9. Security Considerations

The Printer MIB specifies a database and not necessarily a protocol for accessing the database. With regards to the security of the information within the database, it is anticipated that the primary vehicle for accessing this data will be through the use of the Simple Network Protocol (SNMP). There are a number of management objects defined in this MIB that have a MAX-ACCESS clause of read-write. Such objects may be considered sensitive or vulnerable in some

Bergman, Lewis and McDonald Expires 8 April 2003 [Page 157]

network environments. The support for SET operations in a non-secure environment without proper protection can have a negative effect on network operations.

SNMPv1 by itself is not a secure environment. Even if the network is secure (for example by using IPSec), there is no control as to who on the secure network is allowed to access and GET/SET (read/change) the objects in this MIB.

It is recommended that implementers consider the security features provided by the SNMPv3 framework. Specifically, the use of the Userbased Security Model [RFC2574]) and the View-based Access Control Model [RFC2575] is recommended.

It is then a customer/user responsibility to ensure that the SNMP entity giving access to an instance of this MIB, is properly configured to give access to the objects only to those principals (users) that have legitimate rights to indeed GET or SET them.

Where the operational capability of the printing device are especially vulnerable or difficult to administer, certain objects within this MIB have been tagged as READ-ONLY, preventing modification. Further, for all READ-WRITE objects within the MIB, the working group has included specific conformance guidelines stating that vendors are free to implement these objects as READ-ONLY. This conformance allowance should cover cases where specific vendor vulnerabilities may differ from product to product. (See conformance section with regards to MIN-ACCESS clauses).

10. Copyright Section

"Copyright (C) The Internet Society 1995, 1997, 2002. All Rights Reserved.

This document and translations of it may be copied and furnished to others, and derivative works that comment on or otherwise explain or assist in its implementation may be prepared, copied, published and distributed, in whole or in part, without restriction of any kind, provided that the above copyright notice and this paragraph are included on all such copies and derivative works. However, this document itself may not be modified in any way, such as by removing the copyright notice or references to the Internet Society or other Internet organizations, except as needed for the purpose of developing Internet standards in which case the procedures for copyrights defined in the Internet Standards process must be

Bergman, Lewis and McDonald Expires 8 April 2003 [Page 158]

followed, or as required to translate it into languages other than English.

The limited permissions granted above are perpetual and will not be revoked by the Internet Society or its successors or assigns.

This document and the information contained herein is provided on an "AS IS" basis and THE INTERNET SOCIETY AND THE INTERNET ENGINEERING TASK FORCE DISCLAIMS ALL WARRANTIES, EXPRESS OR IMPLIED, INCLUDING BUT NOT LIMITED TO ANY WARRANTY THAT THE USE OF THE INFORMATION HEREIN WILL NOT INFRINGE ANY RIGHTS OR ANY IMPLIED WARRANTIES OF MERCHANTABILITY OR FITNESS FOR A PARTICULAR PURPOSE.

11. Normative References

Find IETF (Internet Engineering Task Force) RFCs at www.ietf.org. Find IANA (Internet Assigned Numbers Authority) at www.iana.org. Find ISO (International Organization for Standardization) at www.iso.ch. Find PWG (IEEE/ISTO Printer Working Group) at www.pwg.org.

- [ASCII] ANSI, "Coded Character Set 7-bit American Standard Code for Information Interchange", ANSI X3.4-1986.
- [CHARSET] IANA Character Set Registry: http://www.iana.org/assignments/character-sets
- [CHARMIB] IANA Character Set MIB: http://www.iana.org/assignments/ianacharset-mib
- [ISO10175] ISO, "Document Printing Application (DPA)", ISO 10175, 1996.
- [ISO10646] ISO, "Universal Multiple-Octet Coded Character Set (UCS) - Part 1: Architecture and Basic Multilingual Plane", ISO 10646-1, September 2000. ISO, "Universal Multiple-Octet Coded Character Set (UCS) -Part 2: Supplemental Planes", ISO 10646-2, January 2001.
- [PWGMEDIA] IEEE-ISTO "The Printer Working Group Standard for Media Standardized Names", IEEE-ISTO 5101.1-2002.
- [RFC1213] McCloghrie & Rose, "Management Information Base for Network Management of TCP/IP-based internets: MIB-II", RFC 1213, 1991.

Bergman, Lewis and McDonald Expires 8 April 2003 [Page 159]

INTERNET DRAFT Printer MIB V2 8 October 2002

- [RFC2026] Bradner, "The Internet Standards Process Revision 3", RFC 2026, 1996.
- [RFC2119] Bradner, "Key words for use in RFCs to Indicate Requirement Levels", BCP 14, RFC 2119, March 1997.
- [RFC2277] Alvestrand, "IETF Policy on Character Sets and Languages", BCP 18, RFC 2277, 1998.
- [RFC2279] Yergeau, "UTF-8, a transformation format of ISO 10646", RFC 2279, 1998.
- [RFC2790] Waldbusser & Grillo, "Host Resources MIB", RFC 2790, 2000.
- [RFC2863] McCloghrie & Kastenholz, "The Interfaces Group MIB", RFC 2863, June 2000.
- Note to RFC Editor: Insert RFC number 'nnnn' when assigned. [RFCnnnn] Bergman & Lewis, "Printer Finishing MIB", RFC nnnn, 2002.
- 12. Informative References
 - Find IETF (Internet Engineering Task Force) RFCs at www.ietf.org.
 - [APPLEMAC] Apple staff, "Inside MacIntosh: Networking", 1994.
 - [RFC854] Postel & Reynolds, "Telnet Protocol Specification", RFC 854, 1983.
 - [RFC959] Postel & Reynolds, "File Transfer Protocol", RFC 959, 1985.
 - [RFC1155] Rose & McCloghrie, "Structure and Identification of Management Information for TCP/IP-based internets",
 - [RFC1157] Case et al, "Simple Network Management Protocol", STD 15, RFC 1157, May 1990.
 - [RFC1179] McLaughlin, "Line printer daemon protocol", RFC 1179, 1990.
 - [RFC1212] Rose & McCloghrie, "Concise MIB Definitions", STD 16, RFC 1212, March 1991.
 - [RFC1215] Rose, "A Convention for Defining Traps for use with the

Bergman, Lewis and McDonald Expires 8 April 2003 [Page 160]

Printer MIB V2

SNMP", RFC 1215, March 1991.

[RFC1350] Sollins, "The TFTP Protocol (Revision 2)", RFC 1350, 1991.

- [RFC1901] Case et al, "Introduction to Community-based SNMPv2", RFC 1901, January 1996.
- [RFC1905] Case et al, "Protocol Operations for Version 2 of the Simple Network Management Protocol (SNMPv2)", RFC 1905, January 1996.
- [RFC1906] Case et al, "Transport Mappings for Version 2 of the Simple Network Management Protocol (SNMPv2)", RFC 1906, January 1996.
- [RFC1945] Berners-Lee et al, "Hypertext Transfer Protocol -HTTP/1.0", RFC 1945, 1996.
- [RFC2246] Dierks & Allen, "The TLS Protocol Version 1.0", RFC 2246, 1999.
- [RFC2396] Berners-Lee et al, "Uniform Resource Identifiers (URI): Generic Syntax", RFC 2396, 1998.
- [RFC2570] Case et al, "Introduction to Version 3 of the Internet-standard Network Management Framework", RFC 2570, April 1999.
- [RFC2571] Harrington et al, "An Architecture for Describing SNMP Management Frameworks", RFC 2571, April 1999.
- [RFC2572] Case et al, "Message Processing and Dispatching for the Simple Network Management Protocol (SNMP)", RFC 2572, April 1999.
- [RFC2573] Levi et al, "SNMPv3 Applications", RFC 2573, April 1999.
- [RFC2574] Blumenthal & Wijnen, "User-based Security Model (USM) for version 3 of the Simple Network Management Protocol (SNMPv3)", RFC 2574, April 1999.
- [RFC2575] Wijnen et al, "View-based Access Control Model (VACM) for the Simple Network Management Protocol (SNMP)", RFC 2575, April 1999.

Bergman, Lewis and McDonald Expires 8 April 2003 [Page 161]

INTERNET DRAFT Printer MIB V2 8 October 2002

- [RFC2578] McCloghrie et al, "Structure of Management Information Version 2 (SMIv2)", STD 58, RFC 2578, April 1999.
- [RFC2579] McCloghrie et al, "Textual Conventions for SMIv2", STD 58, RFC 2579, April 1999.
- [RFC2580] McCloghrie et al, "Conformance Statements for SMIv2", STD 58, RFC 2580, April 1999.
- [RFC2616] Fielding et al, "Hypertext Transfer Protocol HTTP/1.1", RFC 2616, 1999.
- [RFC2821] Klensin, "Simple Mail Transfer Protocol", RFC 2821, 2001.
- [RFC2822] Resnick, "Internet Message Format", RFC 2822, April 2001.
- [RFC2910] Herriot et al, "Internet Printing Protocol/1.1: Encoding and Transport", RFC 2910, 2000.
- [RFC2911] Hastings et al, "Internet Printing Protocol/1.1: Model and Semantics", RFC 2911, 2000.
- [RFC2978] Freed & Postel, "IANA Charset Registration Procedures", BCP 19, RFC 2978, 2000.
- [RFC3232] Reynolds, "Assigned Numbers: RFC 1700 is Replaced by an On-line Database", RFC 3232, January 2002.
- [RFC3285] Gahrns & Hain, "Using Microsoft Word to create Internet Drafts and RFCs", RFC 3285, May 2002.

Appendix A - Glossary of Terms

Addressability - On the marker, the number of distinct marking units (pels) per unit of addressability unit that can be set; for example, 300 dots per inch is expressed as 300 per 1000 Thousandths Of Inches and 4 dots per millimeter is 4 per 1000 Micrometers. Addressability is not resolution because marks that are one addressability position apart may not be independently resolvable by the eye due to factors such as gain in the area of marks so they overlap or nearly touch.

Alert - A reportable event for which there is an entry in the alert table.

Bergman, Lewis and McDonald Expires 8 April 2003 [Page 162]

Bin - An output sub-unit which may or may not be removable.

Binary Change Event - An event which comes in pairs; the leading edge event and the trailing edge event. The leading edge event enters a state from which there is only one exit. A binary change event may be critical or non-critical. See unary change event.

Bursting - The process by which continuous media is separated into individual sheets, typically by bursting along pre-formed perforations.

Channel - A term used to describe a single source of data which is presented to a printer. The model that we use in describing a printer allows for an arbitrary number of channels. Multiple channels can exist on the same physical port. This is commonly done over Ethernet ports where EtherTalk, TCP/IP, and SPX/IPX protocols can be supplying different data streams simultaneously to a single printer on the same physical port.

Collation - In multiple copy output, placing the pages from separate copies into separate ordered sets, ready for binding.

Control Language - A data syntax or language for controlling the printer through the print data channel.

Critical Alert - An alert triggered by an event which leads to a state in which printing is no longer possible; the printer is stopped.

Decollating - The process by which the individual parts within a multi-part form are separated and sorted into separate stacks for each part.

Description - Information about the configuration and capabilities of the printer and its various sub-units.

DPA - ISO 10175 Document Printing Application standard. A standard for a client server protocol for a print system, including (1) submitting print jobs to and (2) managing print jobs in a spooler.

Event - A state change in the printer.

Group - A collection of objects that represent a type of sub-unit of the printer.

Bergman, Lewis and McDonald Expires 8 April 2003 [Page 163]

Printer MIB V2

Host Resources MIB - See [RFC2790].

IANA - Internet Assigned Numbers Authority. See [RFC3232].

Idempotent - Idempotence is the property of an operation that results in the same state no matter how many times it is executed (at least once). This is a property that is shared by true databases in which operations on data items only change the state of the data item and do not have other side effects. Because the SNMP data model is that of operations on a database, SNMP MIB objects should be assumed to be idempotent. If a MIB object is defined in a non-idempotent way, the this data model can break in subtle ways when faced with packet loss, multiple managers, and other common conditions.

In order to fulfill the common need for actions to result from SNMP Set operations, SNMP MIB objects can be modeled such that the change in state from one state to another has the side effect of causing an action. It is important to note that with this model, an SNMP operation that sets a value equal to its current value will cause no action. This retains the idempotence of a single command, while allowing actions to be initiated by SNMP SET requests.

Input - A tray or bin from which instances of the media are obtained and fed into the Media Path.

Interpreter - The embodiment of an algorithm that processes a data stream consisting of a Page Description Language (PDL) and/or a Control Language.

Localization - The specification of human language, country, and character set needed to present information to people in their native languages.

Management Application (a.k.a. Manager) - A program which queries and controls one or more managed nodes.

Management Station - A physical computer on which one or more management applications can run.

Media Path - The mechanisms that transport instances of the media from an input, through the marker, possibly through media buffers and duplex pathways, out to the output with optional finishing applied. The inputs and outputs are not part of the Media Path.

Bergman, Lewis and McDonald Expires 8 April 2003 [Page 164]

Non-critical Alert - An alert triggered by a reportable event which does not lead to a state in which printing is no longer possible; such an alert may lead to a state from which printing may no longer be possible in the future, such as the low toner state or the alert may be pure informational, such as a configuration change at the printer.

Output - A bin or stacker which accepts instances of media that have been processed by a printer.

Page Description Language (PDL) - A data syntax or language for the electronic representation of a document as a sequence of page images.

Printer - A physical device that takes media from an input source, produces marks on that media according to some page description or page control language and puts the result in some output destination, possibly with finishing applied.

Printing - The entire process of producing a printed document from generation of the file to be printed, choosing printing properties, selection of a printer, routing, queuing, resource management, scheduling, and finally printing including notifying the user.

Reportable event - An event that is deemed of interest to a management station watching the printer.

Status - Information regarding the current operating state of the printer and its various sub-units. This is an abstraction of the exact physical condition of the printer.

Sub-mechanism - A distinguishable part of a sub-unit.

Sub-unit - A part of the printer which may be a physical part, such as one of the input sources or a logical part such as an interpreter.

Tray - An input sub-unit which is typically removable.

Unary Change Event - An event that indicates a change of state of the printer, but to a state which is (often) just as valid as the state that was left, and from which no return is necessary. See binary change event.

Visible state - The portion of the state of the printer that can be examined by a management application.

Bergman, Lewis and McDonald Expires 8 April 2003 [Page 165]

Warning - A non-critical alert. See non-critical alert.

Bergman, Lewis and McDonald Expires 8 April 2003 [Page 166]

INTERNET DRAFT

Printer MIB V2 8 October 2002

Appendix B - Media Size Names

The PWG Standardized Media Names specification [PWGMEDIA], section 5 Self Describing Names, contains the currently recommended media size names. This appendix lists the standardized media size names from ISO/IEC 10175 Document Printing Application (DPA), [ISO10175] as presented in RFC 1759. Management applications are encouraged to use the names from the PWG standard. However, many legacy systems exist that use the DPA names and they are presented here for the convenience of developers.

A printer implementing the Printer MIB has no knowledge of these names, however; all media sizes in the MIB are given in terms of media dimensions as the values of prtInputMediaDimFeedDirChosen and prtInputMediaDimXFeedDirChosen.

String name

Description

other

unknown								
na-letter or letter	North American letter size: 8.5 by 11 inches							
na-legal or legal	North American legal size: 8.5 by 14 inches							
na-10x13-envelope	North American 10x13 envelope							
	size: 10 by 13 inches							
na-9x12-envelope	North American 9x12 envelope							
	size: 9 by 12 inches							
na-number-10-envelope	North American number 10 business envelope							
	size: 4.125 by 9.5 inches							
na-7x9-envelope	North American 7x9 size: 7 by 9 inches							
na-9x11-envelope	North American 9x11 size: 9 by 11 inches							
na-10x14-envelope	North American 10x14 envelope							
	size: 10 by 14 inches							
na-number-9-envelope	North American number 9 business envelope							
	size: 3.875 by 8.875 inches							
na-6x9-envelope	North American 6x9 envelope							
	size: 6 by 9 inches							
na-10x15-envelope	North American 10x15 envelope							
	size: 10 by 15 inches							
a	engineering A size 8.5 inches by 11 inches							
b	engineering B size 11 inches by 17 inches							
C	engineering C size 17 inches by 22 inches							
d	engineering D size 22 inches by 34 inches							
e	engineering E size 34 inches by 44 inches							

Bergman, Lewis and McDonald Expires 8 April 2003 [Page 167]

iso-a0		ISO	A0	size:	841	mm	by	1189	mm
iso-al		ISO	A1	size:	594	mm	by	841	mm
iso-a2		ISO	A2	size:		mm	-	594	mm
iso-a3		ISO	A3	size:	297	mm	by	420	mm
iso-a4		ISO	A4	size:	210	mm	by	297	mm
iso-a5		ISO	A5	size:	148	mm	by	210	mm
iso-a6		ISO	Аб	size:	105	mm	by	148	mm
iso-a7		ISO	Α7	size:	74	mm	by	105	mm
iso-a8		ISO	A8	size:	52	mm	by	74	mm
iso-a9		ISO	A9	size:	37	mm	by	52	mm
iso-al0		ISO	A10	size:	26	mm	by	37	mm
iso-b0		ISO	в0	size:	1000	mm	by	1414	mm
iso-bl		ISO	В1	size:	707	mm	by	1000	mm
iso-b2		ISO	в2	size:	500	mm	by	707	mm
iso-b3		ISO	В3	size:	353	mm	by	500	mm
iso-b4		ISO	В4	size:	250	mm	by	353	mm
iso-b5		ISO	В5	size:	176	mm	by	250	mm
iso-b6		ISO	вб	size:	125	mm	by	176	mm
iso-b7		ISO	в7	size:	88	mm	by	125	mm
iso-b8		ISO	В8	size:	62	mm	by	88	mm
iso-b9		ISO	в9	size:	44	mm	by	62	mm
iso-b10		ISO	в10	size:	31	mm	by	44	mm
iso-c0		ISO	C0	size:	917	mm	by	1297	mm
iso-cl		ISO	C1	size:	648	mm	by	917	mm
iso-c2		ISO	C2	size:	458	mm	by	648	mm
iso-c3		ISO	C3	size:	324	mm	by	458	mm
iso-c4		ISO	C4	size:	229	mm	by	324	mm
iso-c5		ISO	C5	size:	162	mm	by	229	mm
iso-c6		ISO	C6	size:	114	mm	by	162	mm
iso-c7		ISO	C7	size:	81	mm	by	114	mm
iso-c8		ISO	C8	size:	57	mm	by	81	mm
iso-designa	ated	ISO	Des	ignated	l Long	3			
				size:	110	mm	by	220	mm
jis-b0		JIS	в0	size	1030	mm	by	1456	mm
jis-bl		JIS	В1	size	728	mm	by	1030	mm
jis-b2		JIS	в2	size	515	mm	by	728	mm
jis-b3		JIS	В3	size	364	mm	by	515	mm
jis-b4		JIS	В4	size	257	mm	by	364	mm
jis-b5		JIS	В5	size	182	mm	by	257	mm
jis-b6		JIS	вб	size	128	mm	by	182	mm
jis-b7		JIS	в7	size		mm		128	mm
jis-b8		JIS	В8	size	64	mm	by	91	mm
jis-b9		JIS	в9	size	45	mm	by	64	mm
jis-b10		JIS	в10	size	32	mm	by	45	mm

Bergman, Lewis and McDonald Expires 8 April 2003 [Page 168]

Appendix C - Media Names

For the convenience of management application developers, this appendix lists the standardized media names from ISO/IEC 10175 Document Printing Application (DPA), [ISO10175]. Management applications that present a dialogue for choosing media may wish to use these names as an alternative to separately specifying, size, color, and/or type. New names may also be created using this format and the names defined in the PWG Standardized Media Names specification [PWGMEDIA].

Using standard media names will mean that a single management application dealing with printers from different vendors and under different system mangers will tend to use the same names for the same media. If selection of media by name is used, the attributes (size, type or color) implied by the name must be explicitly mapped to the appropriate object (prtInputMediaDimFeedDirDeclared, prtInputMediaDimXFeedDirDeclared, prtInputMediaType and prtInputMediaColor) in the MIB. The object prtInputMediaName is intended for display to an operator and is purely descriptive. The value in prtInputMediaName is not interpreted by the printer so using a standard name for this value will not change any of the other media attributes nor will it cause an alert if the media in the input subunit does not match the name.

Simple Name

Descriptor Text

other unknown		
iso-a4-white	-	A4 white medium with 297 mm as defined in ISO 216
iso-a4-coloured	-	A4 colored medium with 297 mm as defined in ISO 216
iso-a4-transparent	Specifies the ISO	A4 transparent medium with 297 mm as defined in ISO 216
iso-a3-white	Specifies the ISO	A3 white medium with
iso-a3-coloured	Specifies the ISO	420 mm as defined in ISO 216 A3 colored medium with
iso-a5-white		420 mm as defined in ISO 216 A5 white medium with
iso-a5-coloured	-	210 mm as defined in ISO 216 A5 colored medium with
iso-b4-white	-	210 mm as defined in ISO 216 B4 white medium with
120 21	-	353 mm as defined in ISO 216

Bergman, Lewis and McDonald Expires 8 April 2003 [Page 169]

iso-b4-coloured Specifies the ISO B4 colored medium with size: 250 mm by 353 mm as defined in ISO 216 iso-b5-white Specifies the ISO B5 white medium with size: 176 mm by 250 mm as defined in ISO 216 iso-b5-coloured Specifies the ISO B5 colored medium with size: 176 mm by 250 mm as defined in ISO 216 jis-b4-white Specifies the JIS B4 white medium with size: 257 mm by 364 mm as defined in JIS P0138 jis-b4-coloured Specifies the JIS B4 colored medium with size: 257 mm by 364 mm as defined in JIS P0138 Specifies the JIS B5 white medium with jis-b5-white size: 182 mm by 257 mm as defined in JIS P0138 jis-b5-coloured Specifies the JIS B5 colored medium with size: 182 mm by 257 mm as defined in JIS P0138 The following standard values are defined for North American media: na-letter-white Specifies the North American letter white medium with size: 8.5 inches by 11 inches na-letter-coloured Specifies the North American letter colored medium with size: 8.5 inches by 11 inches na-letter-transparent Specifies the North American letter transparent medium with size: 8.5 inches by 11 inches na-legal-white Specifies the North American legal white medium with size: 8.5 inches by 14 inches Specifies the North American legal colored na-legal-coloured medium with size: 8.5 inches by 14 inches The following standard values are defined for envelopes: Specifies the ISO B5 envelope medium iso-b5-envelope with size: 176 mm by 250 mm as defined in ISO 216 and ISO 269 iso-b4-envelope Specifies the ISO B4 envelope medium with size: 250 mm by 353 mm as defined in ISO 216 Specifies the ISO C4 envelope medium iso-c4-envelope with size: 229 mm by 324 mm as defined in ISO 216 and ISO 269 iso-c5-envelope Specifies the ISO C5 envelope medium with size: 162 mm by 229 mm as defined in ISO 269 iso-designated-long-envelope

Bergman, Lewis and McDonald Expires 8 April 2003 [Page 170]

Specifies the ISO Designated Long envelope medium with size: 110 mm by 220 mm as defined in ISO 269 na-10x13-envelope Specifies the North American 10x13 envelope medium with size: 10 inches by 13 inches na-9x12-envelope Specifies the North American 9x12 envelope medium with size: 9 inches by 12 inches na-number-10-envelope Specifies the North American number 10 business envelope medium with size: 4.125 inches by 9.5 inches na-7x9-envelope Specifies the North American 7x9 inch envelope na-9x11-envelope Specifies the North American 9x11 inch envelope na-10x14-envelope Specifies the North American 10x14 inch envelope na-number-9-envelope Specifies the North American number 9 business envelope 3.875 by 8.875 inches na-6x9-envelope Specifies the North American 6x9 inch envelope na-10x15-envelope Specifies the North American 10x15 inch envelope The following standard values are defined for the less commonly used media (white-only): iso-a0-white Specifies the ISO A0 white medium with size: 841 mm by 1189 mm as defined in ISO 216 iso-al-white Specifies the ISO Al white medium with size: 594 mm by 841 mm as defined in ISO 216 iso-a2-white Specifies the ISO A2 white medium with size: 420 mm by 594 mm as defined in ISO 216 iso-a6-white Specifies the ISO A6 white medium with size: 105 mm by 148 mm as defined in ISO 216 iso-a7-white Specifies the ISO A7 white medium with size: 74 mm by 105 mm as defined in ISO 216 iso-a8-white Specifies the ISO A8 white medium with size: 52 mm by 74 mm

Bergman, Lewis and McDonald Expires 8 April 2003 [Page 171]

as defined in ISO 216 iso-a9-white Specifies the ISO A9 white medium with size: 39 mm by 52 mm as defined in ISO 216 iso-al0-white Specifies the ISO Al0 white medium with size: 26 mm by 37 mm as defined in ISO 216 iso-b0-white Specifies the ISO B0 white medium with size: 1000 mm by 1414 mm as defined in ISO 216 iso-bl-white Specifies the ISO B1 white medium with size: 707 mm by 1000 mm as defined in ISO 216 iso-b2-white Specifies the ISO B2 white medium with size: 500 mm by 707 mm as defined in ISO 216 iso-b3-white Specifies the ISO B3 white medium with size: 353 mm by 500 mm as defined in ISO 216 iso-b6-white Specifies the ISO B6 white medium with size: 125 mm by 176 mm i as defined in ISO 216 iso-b7-white Specifies the ISO B7 white medium with size: 88 mm by 125 mm as defined in ISO 216 iso-b8-white Specifies the ISO B8 white medium with size: 62 mm by 88 mm as defined in ISO 216 iso-b9-white Specifies the ISO B9 white medium with size: 44 mm by 62 mm as defined in ISO 216 iso-b10-white Specifies the ISO B10 white medium with size: 31 mm by 44 mm as defined in ISO 216 jis-b0-white Specifies the JIS B0 white medium with size: 1030 mm by 1456 mm jis-bl-white Specifies the JIS B1 white medium with size: 728 mm by 1030 mm jis-b2-white Specifies the JIS B2 white medium with size: 515 mm by 728 mm jis-b3-white Specifies the JIS B3 white medium with size: 364 mm by 515 mm jis-b6-white Specifies the JIS B6 white medium with size: 257 mm by 364 mm jis-b7-white Specifies the JIS B7 white medium with size:

Bergman, Lewis and McDonald Expires 8 April 2003 [Page 172]

182 mm by 257 mm jis-b8-white Specifies the JIS B8 white medium with size: 128 mm by 182 mm jis-b9-white Specifies the JIS B9 white medium with size: 91 mm by 128 mm jis-b10-white Specifies the JIS B10 white medium with size: 64 mm by 91 mm The following standard values are defined for engineering media: а Specifies the engineering A size medium with size: 8.5 inches by 11 inches b Specifies the engineering B size medium with size: 11 inches by 17 inches Specifies the engineering C size medium with С size: 17 inches by 22 inches d Specifies the engineering D size medium with size: 22 inches by 34 inches Specifies the engineering E size medium with е size: 34 inches by 44 inches

Bergman, Lewis and McDonald Expires 8 April 2003 [Page 173]

Appendix D - Roles of Users

Background

The need for "Role Models" stemmed in large part from the need to understand the importance of any given proposed object for the MIB. Many times the real world need for a proposed object would be debated within the group; the debate would typically result in the need to describe the potential usage of the object in terms of a "live" person performing some type of printing-related task.

Determining the value of a proposed object through identification of the associated human users was found to be so common that a more formalized model was required for consistent analysis. The model describing categories of human-oriented tasks is called "Role Models" in this document.

In developing the Role Models it was necessary to identify the common, primary tasks that humans typically face when interacting with a printer and its related printing system(s). It was expected that certain kinds of tasks would serve to identify the various Role Models.

In presenting the set of Role Models, the set of "Common Print System Tasks" are first presented, followed by the set of Role Model definitions. Finally, a simple matrix is presented in which Role Models and Tasks are cross-compared.

Common Print System Tasks

Upon researching the many tasks encountered by humans in dealing with printers and printing systems, the following were found to be pervasive within any operating environment:

Printer job state - Determine the status of a job without a printer.

Printer capabilities - Determine the current capabilities of a printer, for example, the available media sizes, two-sided printing, a particular type of interpreter, etc.

Printer job submission - Submit a print job to a printer.

Printer job removal - Remove a job from a printer.

Notification of events - Receive notification of the existence of a

Bergman, Lewis and McDonald Expires 8 April 2003 [Page 174]

defined printer event. An event can be of many types, including warnings, errors, job stage completion (e.g., "job done"), etc.

Printer configuration - Query the current configuration of a printer.

Printer consumables - Determine the current state of any and all consumables within a printer.

Print job identification - Determine the identification of a job within a printer.

Internal printer status - Determine the current status of the printer.

Printer identification - Determine the identity of a printer. Printer location - Determine the physical location of a printer.

Local system configuration - Determine various aspects of the current configuration of the local system involved with the operation of a printer.

These "tasks" cover a large spectrum of requirements surrounding the operation of a printer in a network environment. This list serves as the basis for defining the various Role Models described below.

Proposed Role Models

Following is the list of "Role Models" used to evaluate the requirements for any given Printer MIB object. Note that the keyword enclosed in parentheses represents an abbreviation for the particular Role Model in the matrix described later in this document.

User (USER) - A person or application that submits print jobs to the printer; typically viewed as the "end user" within the overall printing environment.

Operator (OP) - A person responsible for maintaining a printer on a day-to-day basis, including such tasks as filling empty media trays, emptying full output trays, replacing toner cartridges, clearing simple paper jams, etc.

Technician (TECH) - A person responsible for repairing a malfunctioning printer, performing routine preventive maintenance, and other tasks that typically require advanced training on the printer internals. An example of a "technician" would be a

Bergman, Lewis and McDonald Expires 8 April 2003 [Page 175]

manufacturer's Field Service representative, or other person formally trained by the manufacturer or similar representative.

System Manager (MGR) - A person responsible for configuration and troubleshooting of components involved in the overall printing environment, including printers, print queues and network connectivity issues. This person is typically responsible for ensuring the overall operational integrity of the print system components, and is typically viewed as the central point of coordination among all other Role Models.

Help Desk (HELP) - A person responsible for supporting Users in their printing needs, including training Users and troubleshooting Users' printing problems.

Asset Manager (AM) - A person responsible for managing an organization's printing system assets (primarily printers). Such a person needs to be able to identify and track the location of printing assets on an ongoing basis.

Capacity Planner (CP) - A person responsible for tracking the usage of printing resources on an ongoing basis for the purpose of planning printer acquisitions and/or placement of printers based on usage trends.

Installer (INST) - A person or application responsible for installing or configuring printing system components on a local system.

Accountant (ACCT) - A person responsible for tracking the usage of printing resources on an ongoing basis for the purpose of charging Users for resources used.

Matrix of Common Print System Tasks and Role Models

To better understand the relationship between the set of defined "Common Print System Tasks" and the various "Role Models," the following matrix is provided.

It is important to recognize that many of the tasks will appear to be applicable to many of the Role Models. However, when considering the actual context of a task, it is very important to realize that often the actual context of a task is such that the Role Model can change.

For example, it is obvious that a "System Manager" must be able to

Bergman, Lewis and McDonald Expires 8 April 2003 [Page 176]

submit print jobs to a printer; however, when submitting a print job, a person identified as a "System Manager" is actually operating in the context of a "User" in this case; hence, the requirement to submit a print job is not listed as a requirement for a System Manager.

Conversely, while a "User" must be able to remove a job previously submitted to a printer, an "Operator" is often expected to be able to remove any print job from any printer; hence, print job removal is a (subtly different) requirement for both the "User" and "Operator" Role Models.

> Role Models _____

Requirement Area	USER	OP	TECH	MGR	HELP	AM	CP	INST	ACCT
Print job status	xx	xx	xx	xx	xx				
Printer capabilities	xx			xx	xx				
Print job submission	xx								
Print job removal	xx	xx							
Notification of events		xx	xx						
Printer configuration				xx				xx	
Printer consumables		xx					xx	xx	
Print job identification	n	xx		xx	xx		xx		xx
Internal printer status		xx	xx	xx					
Printer identification		xx	xx	xx	xx	xx	xx	xx	
Printer location							xx		
Local system configurat	ion			xx				xx	

Appendix E - Overall Printer Status Table

The Status Table establishes a convention for the top 25 printer errors. The table defines a suggested relationship between various printer states and the variables Printer hrDeviceStatus, hrPrinterStatus, hrPrinterDetectedErrorState, prtAlertGroup, prtAlertCode and various sub-unit status variables (prtInputStatus, prtOutputStatus, prtMarkerStatus, prtMediaPathStatus and prtChannelStatus). This table is the recommended implementation of these variables. It is provided to guide implementors of this MIB and users of the MIB by providing a sample set of states and the variable values that are expected to be produced as result of that state. This information supplements that provided in Section 2.2.13.2 "Overall Printer Status". This is not an exhaustive list rather it is a guideline.

The definition of PrtSubUnitStatusTC specifies that SubUnitStatus is an integer that is the sum of 5 distinct values/states: Availability, Critical, Non-Critical, On-line and Transitioning. Thus when a non-critical alert or alerts are present the values for Availability, On-Line and Transitioning will be summed with the Non-Critical Alerts (8) value.

The table was generated in landscape format and is located at ftp://ftp.pwg.org/pub/pwg/pmp/contributions/Top25Errors.pdf.

Bergman, Lewis and McDonald Expires 8 April 2003 [Page 178]

INTERNET DRAFT

Printer MIB V2 8 October 2002

Appendix F - Participants

The following people attended at least one meeting of the Printer Working Group; many attended most meetings.

Ron Bergman - Hitachi Printing Solutions Luis Cubero - Hewlett-Packard Jay Cummings - Novell Andy Davidson - Tektronix Lee Farrell - Canon Joel Gyllenskog - Microworks Tom Hastings - Xerox Scott Isaacson - Novell Binnur Al-Kazily - Hewlett-Packard Rick Landau - Digital Equipment Corporation David Kellerman - Northlake Software Harry Lewis - IBM Pete Loya - Hewlett-Packard Jay Martin - Underscore, Inc. Bob Pentecost - Hewlett-Packard Dave Roach - Unisys Stuart Rowley - Kyocera Bob Setterbo - Adobe Ron Smith - Texas Instruments Mike Timperman - Lexmark Randy Turner - 2Wire, Inc. Bill Wagner - NETsilicon, Inc. Chris Wellens - Interworking Labs Craig Whittle - Sharp Labs Don Wright - Lexmark Lloyd Young - Lexmark Atsushi Yuki - Kyocera Steve Zilles - Adobe

Authors' Addresses

Ron Bergman (Chairman) Hitachi Printing Solutions America 1757 Tapo Canyon Road Simi Valley, CA 93063-3394 Phone: (805) 578-4421 Email: Ron.Bergman@hitachi-ps.us

Bergman, Lewis and McDonald Expires 8 April 2003 [Page 179]

Harry Lewis IBM 6300 Diagonal Hwy. Boulder, CO 80301 Phone (303) 924-5337 Email: harryl@us.ibm.com Ira McDonald High North Inc

Phone: (906) 494-2434 or (906) 494-2697 Email: imcdonald@sharplabs.com

Significant contributors

Ray Casterline Lighthouse Solutions, LLC Phone: (716) 218-9910 Email: RayCasterline@lhsolutions.com

Gary Gocek Phone: (585) 223-3826 Email: gary@gocek.org

Joel Gyllenskog Microworks, Inc. Phone: (208) 375-1234 Email: joelgyllen@aol.com

Thomas N. Hastings Xerox Corporation Phone: (310) 333-6413 Email: hastings@cp10.es.xerox.com

Scott Isaacson Novell Phone: (801) 861-7366 Email: sisaacson@novell.com

Binnur Al-Kazily Hewlett-Packard, Inc. Phone: (208) 396-6372 Email: binnur_al-kazily@hp.com

David Kellerman Northlake Software Phone: (503) 228-3383 Email: kellerman@nls.com Matt King Lexmark International Phone: (859) 232-6907 Email: emking@lexmark.com Jay Martin Underscore, Inc. Phone: (603) 889-7000 Email: jkm@underscore.com Mike McKay Novell, Inc. Bob Pentecost Hewlett-Packard Phone: (208) 396-3312 Email: bpenteco@boi.hp.com Stuart Rowley Kyocera Phone: (510) 299-7206 Email: stuart.rowley@kyocera.com Ronald L. Smith Texas Instruments Phone: (817) 774-6151 Email: rlsmith@nb.ppd.ti.com Gail Songer Peerless Systems Networking Phone: (650) 569-4414 Email: gsonger@peerless.com Randy Turner 2Wire, Inc. Phone (408) 895-1216 Email: rturner@2wire.com

Bergman, Lewis and McDonald Expires 8 April 2003 [Page 181]

William Wagner NETsilicon, Inc. Phone: (781) 398-4588 Email: bwagner@digprod.com

Steve Waldbusser Lucent Technologies Phone: (650) 318-1251 x1251 Email: swaldbusser@lucent.com

Chris Wellens Interworking Labs Phone: (408) 685-3190 Email: chrisw@iwl.com

F.D. Wright Lexmark International Phone: (859) 232-4808 Email: don@lexmark.com

Lloyd Young Lexmark International Phone: (859) 232-5150 Email: lpyoung@lexmark.com

Stephen N. Zilles Adobe Systems, Inc. Phone: (415) 962-4766 Email: szilles@mv.us.adobe.com